



This is one in a series of salutes to the never-say-die spirit of Notre Dame.




Notre Dame makes a habit of turning defeat into victory...in 1913 Dorais-to-Rockne passes upset powerful Army...in 1928 the OUNCE OF Irish got one for the Gipper...in 1935 Andy Pilney ran wild against favored Ohio State ... in 1957 Oklahoma's 47-game unbeaten string was snapped 7-0...in 1973 Tom Clements' pass from the endzone surprised

Alabama for the national championship...in 1978 the Irish scored three times in the final minutes for an amazing comeback against Houston. And in the years to come, Notre Dame's extra ounce of effort will add still more chapters to the proud history of Irish football greatness.



World's number one builder of manufactured housing and a leading maker of recreational vehicles.

Skyline Corporation, Elkhart, Indiana 46514





Vol. 2, No. 1, March 1, 1982

2	'81 Overview: The Dreams Never Die	John Heisler
6	LSU: A Dream-Come-True Debut	Gary Grassey
11	Michigan: Ann Arbor Ends the Honeymoon	Kelly Sullivan
14	Purdue: Right Script, Wrong Team	Bill Marquard
17	Michigan State: Bouncing Back in Style	Rich Chryst
_ 20	Florida State: Bowden's Oktoberfest No Picnic	John Gates
23	USC: Everything But a Win	John Heisler
26	Navy: A Whole New Arsenal	John Lewandowski
29	Georgia Tech: Not Just a Regular Joe	Michael Keane
32	Air Force: Fending Off the Falcons	Bill Marquard
35	Penn State: Close to an Irish Classic	Kelly Sullivan
38	Miami: No Fun in the Sun	Kelly Sullivan
41	Notes on Notre Dame: Irish Items: Football '81	John Heisler
43	'82 Captains: They'll Lead the Irish Back	Gary Grassey
46	'82 Preview: The Second Time Around	John Heisler

48 1981 Final Notre Dame Football Statistics

Irish Eye is a production of the University of Notre Dame Sports Information Department. Executive Editor: Roger O. Valdiserri; Editor: John E. Heisler; Assistant Editor: Karen S. Croake; Editorial Staff: Rick Chryst, John Gates, Gary Grassey, Michael Keane, John Lewandowski, Bill Marquard, Kelly Sullivan. Photo Credits: Associated Press—6, 8, 18 (top, middle), 25; Bradley Photographers—41, 42; John Dlugolecki—46; Bruce Harlan—5, 10 (bottom); Rev. F. Thomas Lallak—9 (top), 19, 24, 27, 28; John Macor—23; Gary Mills—1 (bottom), 10 (top), 17, 18 (bottom), 44; Joe Raymond—9 (bottom), 14, 15, 26; Peter Romzick—1 (top), 3, 7, 11, 12, 13, 16, 20, 21, 22, 29, 30, 31, 35, 36, 37, 45; Jill Stone—38, 39, 40; Gerry Traficanda—32, 33, 34; John Turner—1 (middle), 2, 43. Cover Artwork: Ted Watts, Oswego, Kan.; Cover Design: Mossberg and Company; Printing: Ave Maria Press, Mossberg and Company. () University of Notre Dame, Department of Sports Information, 1982. All rights reserved.

1

### '81 Overview

## The Dreams Never Die

### By JOHN HEISLER

We dreamers have our way Of facing rainy days And somehow we survive

There are plenty of optimists in the world today. And then there is Gerry Faust.

How optimistic is he, you ask? He's a gee-whiz, back-slapping type who could grab 11 third-graders off a streetcorner sandlot and tell you he could win a national championship with them. That's how optimistic he is.

Many Notre Dame fans doubted the sincerity of Faust's gushing enthusiasm when he first arrived on campus. They shouldn't have—because that's the only way Gerry knows how to operate. He's the first to admit he finds redeeming qualities in every person and situation he faces.

Faust's weekly press conferences featured a regular litany of praise for the next opponent, its coaching staff and its great talent. That's coaching rhetoric for you. But that's Gerry Faust, too. He made a 1-7 Georgia Tech team sound as imposing as USC or Penn State.

He came to Notre Dame and dared to dream big dreams. He dreamed dreams of unbeaten seasons and national championships — because they were the only kinds of seasons he knew. The dreams died hard — but the optimism never did.


"I've loved every minute I've been at Notre Dame, except for the five Saturdays we lost," he pronounced as the Irish jetted to Miami for their season finale.

It didn't turn out to be the season he expected, but Gerry didn't really change. He nurtured those dreams, in spite of the losses. And somehow he survived.

#### We keep the feelings warm Protect them from the storm Until our time arrives

Never is heard a discouraging word — that's Gerry Faust's credo. He lived it through a season that included more rainy days than sunny skies:

• "All we can do now is try to win the rest of them from here on out," said Faust after his team lost at Michi-



Tony Hunter and Gerry Faust plot sideline strategy at Purdue.

gan. "We can still have a great season. I'd like to win them all."

• "I certainly don't plan to throw in the towel because we've lost two games," said Faust after his team fell at Purdue. "We've got to continue to improve and there's no question in my mind we can do it."

• "We could still end up having a heck of a year," said Faust as his team approached the Florida State game with a 2-2 record. "We've got a heck of a schedule ahead of us, but we could have a great finish if we win the rest of them and play a highly-ranked team in a bowl."

• "I'm encouraged," said Faust after the Irish record went to 2-4 in a close loss to USC. "If we can have five more wins at the end of the season, we'll have had a great year." Bobby Bowden: 'Gerry Faust is going through a normal transition period. The guy has too much quality going for him and the school has too much quality not to turn things around.' • "I'm a positive thinker and I approached the season hoping to be 8-0 after this game," said Faust after a win over Georgia Tech left his team 4-4. "But I'm elated to win. It feels great no matter what your record is."

Even after falling behind Miami 30-6 and finally losing 37-15, Faust did his best to keep things upbeat: "I was proud of the way our kids played in the second half. They didn't give up and they kept their heads up."

The dreams died ever so hard.

#### Then one day the sun appears And we come shining through those lonely years

Faust had to work extra hard to keep the faith through some of those frustrating Saturdays on the sidelines. But



Joe Paterno and Gerry Faust exchange greetings prior to the Penn State-Notre Dame contest.

there were plenty of individuals, most notably his fellow coaches, who understood.

USC's John Robinson detected "something about the look in his eye after the game that impressed the hell out of me." Penn State's Joe Paterno could empathize, too.

"He's had a tough baptism," Paterno told a Philadelphia columnist on the eve of the Irish-Nittany Lion match. "He's going through exactly the same sort of thing I did. You try to do too much too soon and you try to do everything yourself. There were times I thought my first year would never end.

"You play people out of position, you put in way too many plays, more than your team can handle. He'll get through this okay, though. He's a good coach."

Florida State's Bobby Bowden had ideas of his own:

"Gerry Faust is going through a normal transition period. The guy has too much quality going for him and the school has too much quality not to turn things around. It's not his fault and it's not 'Notre Dame's. I know it will work out."

Like the words to the Barry Manilow song "I Made It Through the Rain" said, all Faust had to do was wait for the day the sun would appear. It would take time, and patience would be the key.

> I made it through the rain And found myself respected By the others who Got rained on too And made it through

Gerry Faust learned plenty in his first year at Notre Dame. He made some mistakes — and admitted them. Even though stubbornness is a Faust characteristic, Gerry was smart enough to know he had to make some adjustments and changes — or else.

He learned he had to become tougher with his players: "Everyone told me that college players were so much more mature, that you couldn't treat them the same way I had treated high school kids. But you still have to have discipline and there are plenty of times you still have to be tough with them."

He learned firsthand the difficulty of platooning quarterbacks and defensive lines: "It was great when we won. But in the end we had to look at our continuity. I like the idea of being able to go at least two deep at every spot, and having the confidence to use those people when the game's on the line. But we couldn't do that the first year. Maybe after a couple of seasons when our players are more ingrained in our system, it will be different."

He learned the importance of speed:

"The Florida State game taught us a lot. If you can't match their speed, you better have something else to combat it. That's when we started looking at what a guy like Joe Howard could do. And I'll guarantee you we'll be looking for more people who can do those kinds of things."

Joe Paterno: 'He's had a tough baptism. He's going through exactly the same sort of thing I did. You try to do too much too soon and you try to do everything yourself. There were times I thought my first year would never end.

'You play people out of position, you put in way too many plays, more than your team can handle. He'll get through this okay, though. He's a good coach.'

He learned about the leveling of talent, the parity in the college game: "Everyone always says what great athletes Notre Dame has. That's a tough point to argue. But everyone else has great athletes at this level, too. We overpowered some teams we played in high school. But that doesn't happen here. I learned to respect the talent of every team we played."

He learned about the difficulty of playing a kamikaze schedule: "Everybody on our schedule gets fired up to play Notre Dame. They've all got a chance to beat you if you're not ready. That wasn't true at Moeller. We knew we could win certain games no matter who we put on the field."

He learned that a multidimensional

offensive system doesn't necessarily mean an awesome offense, at least not right away: "We probably did try to do more things than we were capable of mastering, particularly the first year. I had forgotten that our teams at Moeller had been using the system for 18 years. That's a lot different than coming to Notre Dame the first year and trying to put it all in right away. A couple of years from now when all our players are more accustomed to what we do, we can expect more."

He learned how to lose. The six losses his '81 Irish suffered equaled the six games he lost in his last 10 years at Moeller. But, more importantly, Faust learned how to respond to losing:

"It was so foreign to me, it had occurred so infrequently that I let it get, to me the first few times last fall. I let it affect me too far into the next week, and I finally realized I was letting it affect the players, the other coaches and everyone else around me. I had to get used to the idea of putting a loss behind me after Sunday. I had to bounce back on Monday morning and be ready to go at it again, no matter how tough it was for me."

#### When friends are hard to find and life seems so unkind Sometimes you feel afraid

Gerry Faust didn't enjoy much about going 5-6 — and he has no plans to endure another season like it.

"I can't wait to get started next year. I've thought about being 5-6 ever since the Miami game ended and none of us will be able to put it out of our minds until we get things going in '82 and redeem ourselves.

"I wasn't happy with our first year, and I know our players couldn't have enjoyed it very much."

In Faust's behalf, there were intangibles that made it particularly difficult for him in 1981 — in addition to the usual assortment of injuries and an obviously-testing schedule.

No one could have predicted the media blitz that would ensue when Faust took over—nor the resulting love affair between Faust and the average fan that went with it. Yet, as even Faust would admit, a great deal of the publicity came about because of Faust's own omnipresent optimism. Anytime Gerry attempted to caution anyone not to become too enthusiastic because, after all, he had never coached a college game — it was lost in the flood of good feeling that his personality created.

It was obvious to everyone that Gerry Faust was the consummate nice guy. Irish fans figured there was no way he wouldn't be a smashing success.

Faust also wishes his Irish hadn't be-

come the top-ranked team in the country after only one game. That was another handicap he could have done without. It was as if Notre Dame had climbed all the way to the mountaintop after a single week — and there was nowhere to go but down. Even Faust's history of magical motivation wasn't enough that week.

Michigan made mortals of the Irish the next Saturday in Ann Arbor — and it ended up taking nearly half the season to build back the pieces again.

"It would have been nice to have won that first game by only a field goal or maybe a touchdown," Faust later suggested. "That way there would have been something to work on, things to point to that had to be improved. Everything almost went too well against LSU, at least on the surface."

As Ara Parseghian once said, there is no way to accurately describe to someone what it is like to be head football coach at the University of Notre Dame. You simply have to experience it yourself.

That's exactly what Faust's first year turned out to be — an experience, one which will benefit him tremendously in the future. As much coaching experience as Faust had, there was no way for him to know what it would be like until he went through a season on his own. It made no difference what Parseghian or Dan Devine or anyone else might have suggested—none of it really meant anything to Faust until he had spent his first 11 Saturdays on the sidelines.

Someday, a couple of decades from now when Gerry Faust hangs up his coaching hat, he'll probably chuckle when he thinks about some of the things that happened in that first year at Notre Dame. And he'll remember some of the things he learned during that initial fall of football under the Golden Dome.

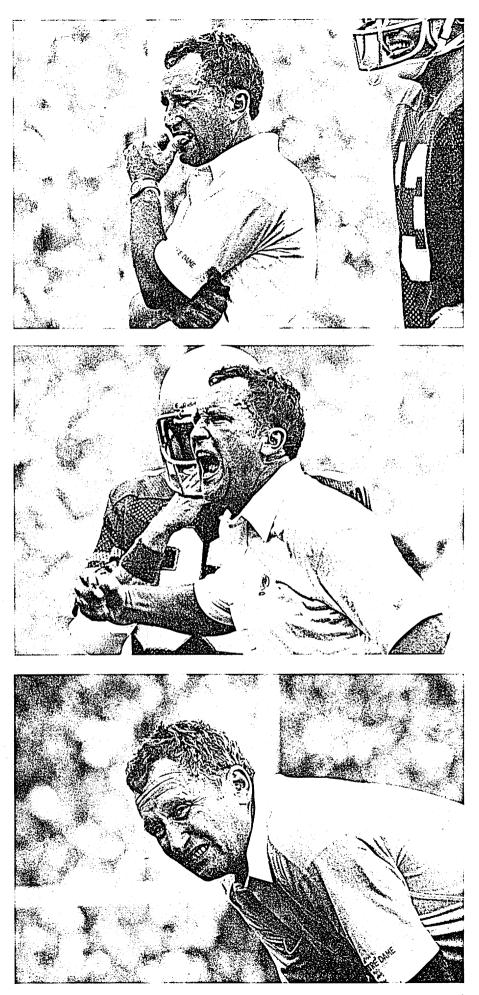
But, for now, there's no time for Faust to reminisce.

As the '82 opener against Michigan next September 18 looms in the distance, Faust will continue his workaholic attitude toward his job. He'll shake a lot more hands and kiss a few babies and continue to exhort friend and foe alike to root for the Irish.

But, somewhere inside him, that desire to succeed that so consumes him on Saturdays will burn a little stronger. After all, Gerry Faust doesn't like having 5-6 chalked next to his name any more than anyone else likes it.

And Irish fans everywhere will be watching to see just how much he has learned.

Just aim beyond the clouds And rise above the crowds And start your own parade



# A Dream-Come-True Debut

### By GARY GRASSEY

LSU

It was the best of times.

The excitement and expectations surrounding the opening of the 1981 Notre Dame football season had reached their peak.

The return of most of the starters from the 1980 Irish squad that had made such a strong run at national championship honors provided the legions of Notre Dame fanatics with hope for similar fortunes in 1981.

But it was the presence of one dynamic, ebullient man, whose storied past had been told and retold around the nation for the past nine months, that brought the emotional buildup to Notre Dame's home opener with Louisiana State close to frenzy.


Gerry Faust, the architect of one of the most successful high school football programs in the country (his teams at Cincinnati Moeller lost a grand total of 17 games in Faust's 18-year tenure) whose fondest dream had always been to coach at Notre Dame, was making his debut as head coach of the Fighting Irish. And all of Faust's supporters and critics - those who felt high school coaches had no business jumping into a Division I program the caliber of a Notre Dame-and even his players and coaches were about to learn for the first time under game conditions what football under Faust was all about.

Almost everything went off according to plan.


At the traditional pep rally Friday night before the game, the arrival of more than 10,000 Irish rooters forced the festivities outside Stepan Center on the Notre Dame campus onto an adjacent set of basketball courts. The overflow gathering made more noise than the campus had heard in years on anything but game day.

The next morning, just a few hours before kickoff, Faust stepped into the bright South Bend sunshine for an unannounced tour of football festivities at Notre Dame, to shake a few more hands and to see firsthand what it was like on campus the day of a home game.


Finally, just before 1:30 p.m., Faust led his newly attired blue and gold squad through the tunnel and most of the student body onto the field in Notre Dame Stadium for his first game as head coach.




Former Moeller teammates Tim Koegel and Harry Oliver celebrate Notre Dame's opening-day success. Their 27-9 win over LSU earned the Irish the number-one ranking only a week into the season.



Irish tailback Greg Bell skirts the LSU sideline . . .



... gaining 41 yards in the process ...



.. before the Tigers' Tommy Boudreaux makes a shoestring stop.

About 25 or 30 rosaries later—"I must have said one every five minutes out there," Faust later recalled—third-ranked Notre Dame walked away with a 27-9 victory over Jerry Stovall's LSU Tigers. While far from flawless, the win was as satisfying as it was relieving to Faust and the Irish, whose first hurdle was now complete.

LSU took the opening kickoff and promptly marched nowhere in three plays from its own 23 before quarterback Alan Risher was hit by Irish linebacker Joe Rudzinski. That collision caused a fumble that was recovered by defensive tackle Kevin Griffith at the Tiger 20.

Five plays and 1:27 later, Faust's brand-new motion offense, complete with a wingback and two quarterbacks, rolled into the end zone on a sevenyard pass from sophomore quarterback Blair Kiel to fullback Larry Moriarty. The touchdown pass was the first ever for Kiel, the youngster who had helped lead the Irish to success as a freshman under former coach Dan Devine by starting the last nine games of the 9-2-1 1980 season. Harry Oliver, one of ten Moeller High School alumni (nine of them on the Irish roster) to dress for the ballgame, converted the extra point to give Notre Dame a 7-0 lead less than three minutes into the contest.

The Tigers made little headway on their next possession after the kickoff and were forced to punt. Kiel and the Irish took over on their own 28 and unleashed Faust's offense with the execution, deception, and lightningquick precision everyone had hoped to see.


Wingback Tony Hunter, a junior from Moeller, raced around left end for 13 yards. Kiel hit tight end Dean Masztak on a rollout for 10 more yards at the Tiger 49. Sophomore tailback Greg Bell smashed through the line and sprinted 41 yards down the left sideline. Hunter took a pitch to the right for seven yards to the LSU oneyard line where junior co-captain Phil Carter banged in for the score on the next play. Oliver's conversion made it 14-0 with 7:43 left in the first quarter.

Stovall's team might have folded up for a slaughter right there. But like the previous week, when the Tigers battled Alabama for 60 minutes despite an early deficit before succumbing, LSU bounced back. With Risher running the option for good yardage and with the help of an Irish personal foul, the Tigers moved to Notre Dame's 32-yard line. Wideout Orlando McDaniel took a reverse 17 yards around the right side and LSU was in scoring range.

Two plays later, though, the Irish defense, reminiscent of a year ago,



Mark Zavagnin puts the finishing touches on this first-quarter sack of LSU signalcaller Alan Risher, one of a half-dozen behind-the-line stops by the Irish.



Zavagnin's teammates weren't much more hospitable to Tiger fullback Mike Montz on one of his seven rushing attempts.

stopped the drive as cornerback Stacey Toran picked off Risher's throw to McDaniel in the end zone for a touchback.

After an exchange of possessions, Notre Dame took a Tiger punt on its own 31 and began to move. With quarterback Tim Koegel, another Moeller alumnus, at the helm, Faust's strategy clicked again. Koegel hit Hunter twice for big gains on pass plays and Hunter showed he could run the ball as well, carrying once for 13 yards and pounding across the goal line from a yard out midway through the second quarter for a 20-0 Irish lead. Thanks to a heavy rush, Oliver's placement was wide right.

Kiel returned to action when Notre Dame got the ball back. But an errant pass to Hunter was picked off by freshman safety Jeffrey Dale at the Irish 42. After a sack, Risher scrambled out of trouble and hit Lester Dunn at the 12 for a 37-yard gain. Three runs and a face-mask penalty left the Tigers with fourth down and less than a yard to go for a first down at the Irish two.

But All-America middle linebacker Bob Crable, perhaps the finest player ever to come from Moeller, made his third consecutive stop by breaking up a pitch from Risher to halfback Jesse Myles to give the ball back to Notre Dame.

"You get down inside the twenty or around the twenty-yard line and you can't score—that's frustrating," moaned Risher after the game concerning the Tigers' offensive failures. "There was never any doubt we could get back in the game. But we made big mistakes."

LSU's mistakes cost dearly in the second half. Kiel was picked off on the second play of the third quarter by James Britt at the Irish 22. Britt's return gave the ball to LSU at the Irish nine, but Risher muffed a snap from center and overthrew a receiver on third down, forcing the Tigers to settle for a Mark Johnston field goal from 23 yards. The Irish led 20-3.

The Tiger defense quickly stopped the Irish on three plays and got the ball back for the offense at the LSU 30. On third and 10, Risher was intercepted by Toran for the second time at midfield.

Two runs by Carter netted 16 yards. Koegel hit Bell and fullback John Sweeney for first downs. From the LSU six-yard line, Koegel then rolled left and found another old high school buddy, senior Dave Condeni, on a diving catch in the back of the end zone for the touchdown that put the Tigers to rest. Oliver's extra point made it 27-3.

For the rest of the afternoon, Faust used most of his bench, including three more quarterbacks, and ball control football to wind down the clock. The Tigers got a meaningless touchdown on a 26-yard sweep by Eric Martin with 23 seconds to play to account for the final score.

"I feel a little bit more relieved," said Faust after the game. "It was a great thrill running out of the tunnel into Notre Dame Stadium. It's the greatest feeling in the world."

His dream had come true and any words about the game itself were hard to come by in the post-game interviews because of all the emotions that surrounded the spectacle of his first afternoon on the sidelines.

"I had a great time today," Faust said. "I found out you can't get away with some things in college you did in high school. I thought the defense played excellent. Kiel and Koegel both played very well. They executed beautifully considering the fact that they are playing under a new offensive system."

Emotion ran high among the players as well.

Alan Risher: 'There was never any doubt we could get back in the game. We just made big mistakes.'


"This one was like a Southern Cal game," said Crable. "Coach Faust is a very excitable man. Everybody knows that. He's so dynamic that the excitement rubs off on the whole team. He gets the players, the coaches and the fans excited, but the thing that helped us the most today was our preparation."

Tony Hunter, another Faust donation from Moeller, saw things another way.

"I think I saw coach crying five times today," said the junior wingback. "He is living a dream. As a sophomore at Moeller he told me how much he wanted to coach at Notre Dame someday. I'll do anything for him. I have faith that whatever he wants me to do -run, catch—will be the best thing for the team."

The rotating quarterback situation which generated 376 yards of offense for the Irish sat well with both Kiel and Koegel (a combined nine-of-13 passing for 130 yards and two touchdowns).

"It's a lot of fun," Koegel said.




Kevin Griffith (top) and Pat Kramer combine for another tackle. They helped limit LSU to 48 first-half rushing yards,



Sophomore Stacey Toran takes the football away from Orlando McDaniel on one of his two interceptions.

9



Tony Hunter's first look at wingback produced 42 rushing yards and the third Irish score of the afternoon.

"Everyone has an opportunity to get involved in it. Blair and I each knew at least a series in advance when we were going in. As for me personally, I feel like I contributed."


But the reality of Notre Dame's constant penalties (10 for 106 yards) and other miscues was on the minds of the Irish veterans.

"We made a lot of mistakes out there today that were costly," Crable said. "We have our sights set on a national championship, so we've got to play better. If we can't obtain our goal, it's going to leave a sour taste in our mouths."

Then came the news from Madison. Top-ranked Michigan, Notre Dame's next opponent, had lost to Wisconsin. The Irish, after just one game under Faust, had a chance to be the top team in the land.

Perhaps this was the perfect end to a near-perfect day—a day that belonged to Gerry Faust.

No one amongst the faithful leaving Notre Dame Stadium on September 12 would have dared to think otherwise.



Larry Moriarty looks for a way around LSU tackle Leonard Marshall. The junior fullback's early reception turned into Notre Dame's initial touchdown.

LSU		0	0	3	6	9
Notre Dame		14	6	7	0	27
First Quarter	Scoring				ne LSI	U ND
ND-Larry Moriarty (Harry Oliver k	7 pass fro	m Blair	Kiel	12:		07
Drive: 20 yard	s in five	plays	TOllor	ving		
Kevin Griffith Elapsed Time:	1:27.	or LSU	, tum			
ND-Phil Carter 1 rt	ın				43	0 14
(Harry Oliver k Drive: 72 yard LSU punt; Elap	ls in five	plays	follow	ving		
LSU punt; Elap Greg Bell run i	sed Time for 41 ya	:: 1:55; rds.	DIG PI	ays:		
Second Quarter ND-Tony Hunter 1	run			8:	33	0 20
(kick failed) Drive: 69 yards	in 10 pla	ys follo	wing	LSU		
Drive: 69 yards punt: Elapsed I Koegel passes t	l'ime: 5:0 o Tony H	1; Big I	Plays: for 22	Tim 2nd		
Koegel passes t 18 yards, Tony	Hunter	run for	13 ya	rds.		
Third Quarter						
LS-David Johnston Drive: Four val	23 FG tds in two	o plays	follov	12: ving	41	3 20
Drive: Four yau James Britt int pass; Elapsed 7	erception	of No	ue D	ame		
ND-Dave Condeni (Harry Oliver )	6 pass fro	on Tim	Koeg	el 5:	35	3 27
(Harry Oliver ) Drive: 49 yard	uck) İs in 10	plays	follov	ving		
Stacey Toran i	ntercepti	on of Big P	LSU P	ass; Tim		
Drive: 49 yare Stacey Toran i Elapsed Time Koegel passes and John Swee	to Greg	Bell fo	r 12 y	ards		
and John Swee	ney for 1	6 yardı	i.			
Fourth Quarter LS-Ethan Martin 26					23	927
(pass failed)		1	<b>C</b> .11			, .,
Drive: 62 yard Notre Dame lo Elapsed Time:	s in eigh ss of poss	t plays	tollov on dov	ving vins;		
Elapsed Time: Martin runs fo	2:08; I	Big Pla	ys: Ei	han		
Martin runs to A-59,075	, ii and	eight y	ALU3.			
	Team	Statist	ics			•·
First Downs				LSU 15		ND 19
Rushing				· 9 2		10
Passing Penalty				4		8 1
Rushing Attempts				49 210		55 272
Yards Rushing Yards Lost Rushing				41		26
Net Yards Rushing Net Yards Passing				169 61		246 130
Passes Attempted Passes Completed				21 7		16 9
Had Intercepted				2		2
Total Offensive Plays Total Net Yards				70 230		71 376
Average Gain Per Fumbles: Number- Penalties: Number-	Play Lost			3.3 5-2		5.3 2-0
Penalties: Number-	Yards	J.		7-46	1	10-106
Interceptions: Numb Number of Punts-	ards	21		2-13 6-275		2-3 5-213
Average Per Punt Punt Returns: Numb		ls		45.8 1-15		42.6 3-25
Kickoff Returns: Nu	mber-Y	ards		4-78		2-27
	Individu		istics			
Rushing	Att.	LSU Gain	Lost	Net	TD	Long
Ethan Martin Mike Montz	5 7	50	0	50 45	1	26
Timmy Byrd	10	45 35	0 9	26	0	16 16
Orlando McDaniel Jude Hemandez	1 4	17 10	0	17 10	0	17 5
Lester Dunn	2	8	Ō	8	Ó	- 5
Jesse Myles Gene Lang	3	73	3 0	43	0 0	3 2
Eric Ellington Alan Risher	1	31	0 29	32	0	3 15
Clyde Bishop	1	1	0	1	0	ĩ
Passing Alan Risher	Att. C 13	omp.	Int. 2	Yards 48	TD 0	Long 37
Timmy Byrd	8	2	ő	48	0	8
Pass Receiving Jesse Myles			No. 2	Yards 4	TD 0	Long 2
Malcolm Scott			2	15	0	8
Lester Dunn Jude Hernandez			1	37 5	0 0	37 5
Gene Lang			ĩ	ó	ŏ	ó
Buching		re Dam			-	•.
Rushing Greg Bell	Att. 9	Gain 74	Lost 0	Net 74	TD 0	Long 41
Chris Smith Phil Carter	8 12	61 51	Ŏ	61 51	0 1	22 8
Tony Hunter Mark Brooks	11	49	7	42	1	13
Greg Williamson	5	25 6	0 0	25 6	0	8 6
John Sweeney	1	4	Ö	4	0	4
Passing Blair Kiel	Att. C 6	Comp. 3	Int. 2	Yards 29	TD 1	Long 12
Tim Koegel Scott Grooms	6 7 3	6	0 0	101 0	i	28 0
Pass Receiving	,	U	No.	Yards	TD	Long
Tony Hunter Dean Masztak			2	40 38	00	22
Dave Condeni			2	18	1	12
John Sweeney Greg Bell			1	15 12	0 0	15 12
Larry Moriarty			i	7	ĭ	7

## —— Michigan

## Ann Arbor Ends the Honeymoon

#### By KELLY SULLIVAN

Were the skeptics right? Was the Gerry Faust story really too good to be true?

It had taken only one game for the man from Moeller to go from being the top high school coach in the country to coach of the top-ranked college football squad in the nation. Wisconsin's upset of Michigan the previous week, coupled with Notre Dame's impressive debut over LSU, sprang the Irish to the top of the polls.

But it took only one more game—a humbling 25-7 beating by the Wolverines—to put a damper on sport's success story of the year. Notre Dame became the second of a half-dozen teams to fall from the top spot during the topsy-turvy '81 season.

Inside the locker room there were tears. Outside, throngs of reporters lined up at the door.

"It was bound to happen, sooner or later," said one.


"With a schedule like that, he couldn't win them all," said another.

They waited anxiously to witness Gerry Faust's reactions after his first college loss, his first Notre Dame loss reactions of a man who barely knew the meaning of the word. "I don't know what he'll be like," offered dejected linebacker Bob Crable, who played for Faust at Moeller. "I've never seen him after a loss." Crable's squads compiled a perfect 36-0 mark during his four years there.


Faust walked into the pressroom. He was drained, physically and emotionally. He was visibly upset. But he was gracious.

"Is this hard, Gerry?" a writer asked. "It's not easy," he replied, managing half a grin. "I'm not used to losing like this."

The man was not used to losing, period. The defeat ended a personal



Irish All-American Bob Crable makes one of his 20 tackles against Michigan, this time halting Wolverine Butch Woolfolk in his tracks. Woolfolk led all ballcarriers with 139 yards on 23 carries.



Sophomore Steve Smith didn't have his best day at quarterback, throwing a pair of interceptions and only four completions in 15 attempts . . .

... but two of those four completions found the hands of cat-quick receiver Anthony Carter and put the Wolverines' first two touchdowns on the board.

34-game winning streak dating back to 1978 when Princeton High School beat Moeller, 13-12. "But that streak isn't what makes it so hard," he emphasized. "It'd be just as hard to take if I hadn't lost in two or three games. We're not in this game to lose."

But on this day, the Irish simply were not in this game for very long. They were outplayed man for man in front of a national television audience and the third largest crowd in Michigan Stadium history. They were physically dominated in a way few Notre Dame teams had been in recent seasons.

"There's no excuse," admitted the Irish coach. "Michigan played better football than we did today. They blocked better, they tackled better. They made us not look good."

Mark Zavagnin: 'We let them get the momentum early and couldn't take it away from them. We thought we'd done that when we stopped them on that first drive. But we hadn't.'

And they did it right from the start. Michigan took the opening kickoff and marched 70 yards up the field. The drive came up empty on the scoreboard (they missed a field goal from the 30). But Coach Bo Schembechler's doubts were put to rest.

"We didn't get any points out of that drive, but it proved to our team that we had the right stuff to win," he said.

Their "stuff" eventually, came together. Michigan exploded for four touchdowns—a pair in the air to All-America speedster Anthony Carter, and a pair on the ground, as the Wolves rushed for 304 yards to Notre Dame's 70.

"Once Michigan got going they outplayed us in every aspect," Faust explained.

"We let them get the momentum early and couldn't take it away from them," said linebacker Mark Zavagnin. "We thought we'd done that when we stopped them on that first drive. But we hadn't." And the Irish had troubles on the other side of the line, too. The offense bogged down repeatedly. There was little resemblance to the motion machine that ran roughshod over LSU. There was little continuity, either, as quarterbacks Tim Koegel and Blair Kiel both tried their hand at igniting the attack.

"It was a good idea last week," said Faust, about the quarterback rotation system that produced 27 points the previous Saturday. "When things go well, they're great ideas. When they don't, they're lousy."

A few other ideas backfired on the Notre Dame coach. Faust tried a fake field goal on his team's first possession, but holder Dave Condeni floated a pass to wingback Tony Hunter. It was too high, and Hunter fell down in catching it five yards short of paydirt.

"I really thought it would go," Faust explained. "It was wide open, but we just didn't execute it properly. If we had, it would've been six."

He tried a wingback option pass by Hunter in the third quarter. It was intercepted, setting up the Wolverines' second score. "I guess I didn't do a very good job of play calling," admitted Faust. "We were just grab-bagging, just trying to get something to work, trying to get some momentum."


Had the Irish not put up a score in the final 7:42 (an eight-yard strike from Koegel to Dean Masztak), Faust's second college game would have marked only the second shutout against Notre Dame since 1965.

"We needed an errorless game," said guard Mike Shiner. "We didn't get it."

"Michigan played with more intensity," confessed Koegel. "They had been embarrassed by Wisconsin. We came in here ranked first, with everyone telling us how good we were, and ...."

And the rookie coach's honeymoon with college football officially ended. His assistants tried to console him, telling Faust every coach has days like this once in a while. He said he hoped they were right—that they'll only be once in a while.

"A loss sure humbles you quickly," he admitted, and immediately added, "I don't need to be humbled anymore."



Bob Crable, Joe Gramke and Kevin Griffith all have a hand in knocking fullback Stan Edwards to the Michigan Stadium artificial turf.

Notre Dame Michigan		0	0 7	0	7		7 25
	Scoring S	umm	2179				
Second Quarter UM—Anthony Carte	-				Time 12:08		ND 0
Steve Smith		/				'	Ť
(Ali Haji-Sheil Drive: 61 yard	ch kick) s in three t	alave	follow	ing			
Notre Dame p	unt; Elapse	d Tir	ne: 1:	35.			
	•						
Third Quarter UM—Anthony Carte	r 15 pass fro	m			6:22	13	0
Steve Smith (r	are tailed)		£.11				
Drive: 52 yar Keith Bostic in	as in 10 p iterception o	of No	tre Da	ung			
pass; Enapsed	unc: 4:50.						
UM—Lawrence Rick (run failed)					1:12	19	0
Drive: 58 yard Notre Dame p Big Plays: Bu	ls in eight p	plays	follow	ing			
Notre Dame p	unt; Elapse	d Ti dk n	me: 3	43;			
yards, Steve S	mith and I	lawre	nce R	icks			
runs for 10 yau	ds each.						
Fourth Quarter							
UM-Steve Smith 6	ณก				12:35	25	C
(pass failed) Drive: 53 yar	ds in six p	olays	follow	ing			
Drive: 53 yar Notre Dame p Big Plays: Bu	unt; Elapse	d Ti	me: 2	:14;			
yards.	ten woone		111 101	21			
ND-Dean Masztak		Tim	Koege	1	7:42	25	7
(Harry Oliver ) Drive: 41 yard	is in three i	olavs	follov	ing			
Ice Johnson	interrention	i of	Michi	02N			
pass; Elapsed 1 Koegel pass to							
A-105,888			;*				
	Team S	tatier	ics.				
	a calif O			NI			UM
First Downs Rushing				1	2 5		19
Passing				1	5		
Penalty Rushing Attempts				3	1		59
Yards Rushing				11	3		320
Yards Lost Rushing				. 7			16 304
Net Yards Rushing Net Yards Passing				14	3		10
Passes Attempted				2			12
Passes Completed Had Intercepted					2		
<b>Total Offensive Play</b>	5			6			74 407
Total Net Yards Average Gain Per	Play			21			5.5
Fumbles: Number-	-Lost			1-	D		1-0 8-63
Penalties: Number- Interceptions: Num	- 1 aras ber—Yards			2-1 2-1			2-29
Number of Punts-	Yards			9-35	4		7-30
Average Per Punt Punt Returns: Num	ber-Yards			39. 1•			43.1 8-41
Kickoff Returns: Nu	mber—Yar	ds		3-4	3		2-3
	Individual	l Stat	istics				
	Mich	igan	-		let '	TD	r
Rushing Butch Woolfolk		iain 139	Lost 0		39	0	Long 2
Steve Smith	8	64	0		64	1	20
Stan Edwards Lawrence Ricks	10 11	52 44	0 4		52 40	0	26 16
Jerald Ingram	2	6	0		6	0	1
Kerry Smith Rick Rogers	2 1	76	0		7 6	0	i
Brian Mercer	1	2	0		2	0	:
Anthony Carter	1	0	12		12		13
Passing Steve Smith	Att. Con 15	mp. 4	Int. 2	_ Yม 1	dis ' 03	TD 2	Lon 7
Pass Receiving	.,		No.	Ya		TD	Lon
Anthony Carter			3		99	2	- 7
Butch Woolfolk			1 No	v	4 is. A	0	Ton
Punting Don Bracken			No. 7			vg. 3.1	Lon 6
Field Goals				٨	π. M:		Lon
Ali Haji-Sheikh					1	0	
	Notre	Dam					
Rushing	Att. G	hin	Lost			п	Lon
Greg Bell Phil Carter	11	45 32	2		43 32	0	
Larry Moriarty	4	16	1		15	0	1
Tony Hunter John Sweeney	7	12	1		11	0	
Blair Kiel	1	0	9	-	-9	Ó	-
Tim Koegel	5	7	30		23	0	T.a.a
Passing Tim Koegel	Att. Co. 22	mp. 10	Int. 1	Y2 1	rds 39	TD 1	Lon 3
Tony Hunter	1	0	1	•	0	. 0	1
Blair Kiel	2	0	0		0 4	0	
Dave Condeni Pass Receiving	•		No.	Ya		тĎ	Lon
Tony Hunter			5		72	1	- 3
Dean Masztak Mike Boushka			3		44 13	0	2 1
Dave Condeni	•		1		10	Ó	1
Dave Condeni John Sweeney			1		4	0	
Punting Blair Kiel		•	No. 9			vg. 9.3	Lon 5
Blair Kiel			У	3			ر
-							

## Purdue

# Right Script, Wrong Team

### By BILL MARQUARD

Down 14-7 . . . 2:57 left on the clock . . . 80 yards to go into a steady 15-mile-per-hour wind from the southwest that gusts to 25.

First play, loss of five . . . 12 yards on the next, but not enough . . . Tailback ahead for two . . . Fourth and one—this is it; Oh no, he's stopped . . . but he makes the first down.

A sack . . . A 21-yard pass . . . An incompletion . . . And another scramble . . . No one open anywhere . . . except . . . a 41-yard strike to the one-yard line! We can do it!

Tailback sweep, and a loss of six . . . That one hurt . . . A pair of incompletions . . . 25 seconds, but it's fourthand-goal on the seven.

Time out . . . Have to talk strategy . . . The line is set . . . The snap . . . Quarterback drops back to pass . . . Wide receiver cuts inside, then heads for the corner . . . looks over his shoul-

der ... And ... A six-point toss drops into anxious but sure hands.

Now it's 14-13 . . . A tie is like kissing your sister . . . Have to go for the win . . . Same play, but a different side of the field . . . Quarterback drops back . . . Lofts the ball in a high arc . . . CAUGHT!!! Two more points and a 15-14, last-second, come-from-behind victory!

\* \* \* \* \*

It was a story so familiar to any Notre Dame fan. But the plot of this story had a bizarre twist—the tailbacks' names were Smith and Jones, the receiver was Bryant, the quarterback Campbell and the colors gold and black.

Notre Dame, the team of interceptions and last-minute intercessions, was on the low end of this final score. The victor was Purdue.


"I've won a lot of games like this at Cincinnati Moeller," recalled Irish coach Gerry Faust. "But this is a heckuva time for it to come back at me."

A heckuva time, especially for a team that had been ranked first in the country barely a week earlier and for a rookie coach who had chaperoned 12 senior proms since the last time one of his high school teams dropped two straight games under his guidance

"We were ready. We might not have been at our peak, but we were ready emotionally," offered Irish linebacker Bob Crable, who never experienced a single loss in 36 prep games under Moeller coach Faust. "We were up for this game, but we simply didn't execute well again.

"You can have all the intensity in the world, but if you don't execute well you don't do well."

Yet, for a while during the game, it seemed as if such postgame confessions were going to be out of place in the Irish lockerroom. Still feeling the sting of a 25-7 thrashing by the Wolverines



Bob Crable and Tim Marshall close in on Purdue tailback Eric Jordan. The Boilermaker sophomore contributed 28 rushing and 29 receiving yards, while Crable made 12 stops and Marshall added four.



The scrambling of sophomore Scott Campbell caused headaches for Notre Dame's defense much of the afternoon in Ross-Ade Stadium. Bob Clasby gives chase on this occasion.

of Michigan the preceding week, the Irish rode the perfect six-for-six passing of Tim Koegel to a 7-0 halftime advantage.

Failing to mount a significant offensive in the first period, the Irish drove 71 yards in 11 plays during their only legitimate possession of the second quarter to earn their seven-point midway edge. Koegel connections to split ends Dave Condeni (21 yards) and Mike Boushka (25 yards) paced the three-minute drive, which freshmap Chris Smith capped off with his first career touchdown on a one-yard dive off right guard.

"We thought we could come out and do it in the second half, but we came up short," remarked tailback Phil Carter. "We played with more intensity this week, but we still haven't put things together."

Yet Carter certainly could not be blamed for not doing his fair share. The Tacoma, Wash., product engineered an individual three-play, 50-yard scoring drive late in the fourth quarter, Scott Campbell: 'I have to be honest. I was throwing that pass to Everett Pickens in the end zone. Bryant just reached up and grabbed it. He came up with a great play.' culminated by a 30-yard touchdown jaunt which many thought would seal Purdue's fate with less than three minutes left to play. The 200-pound junior finished the day with 113 yards, the sixth 100-yard single-game effort of his carcer.

But Carter's show was but the opening act for what the Boilermakers performed during the closing minutes on their Ross-Ade Stadium stage.

In a game full of turning points and critical moments, the Boilermakers' final drive had more than its share of suspense. One of the most critical moments came on second and 10 on the Purdue 43-yard line. With Scott Campbell back to pass and all of his receivers covered, the Purdue signalcaller scrambled back some 10 yards. Spotting an open man downfield, Campbell connected with receiving specialist Steve Bryant, who was scrambling himself, on the Irish one-yard line.

Thankful that intentions don't count on the football field, Campbell admitted, "I have to be honest. I was throwing that pass to Everett Pickens in the end zone. Bryant just reached up and grabbed it. He came up with a great play."

"There were two guys right on him," remarked Irish strong safety Dave Duerson, a mainstay in the defensive backfield. "I just credit Campbell and Bryant for making that work."

Following a six-yard loss and a pair of incomplete passes, Purdue coach Jim Young was faced with the task of choosing a fourth-down play from the 65,000 that were being suggested throughout Ross-Ade Stadium during the Boilermakers' last timeout. The voice Young listened to was that of receiver coach Dick Dullaghan.

"The flanker (Bryant) comes in motion, turns and runs back to the outside," Young outlined after the game. "If he is covered, Scott goes to the tight end."

Finding Chris Brown one-on-one with Bryant, Campbell had to look no further for a receiver: "Since Steve was in man-to-man coverage, all I did was lay it up there and let him go for it."

Brown, who was filling in for injured veteran John Krimm, recounted the play from his angle. "I gave Bryant a hit, and then followed him into the end zone. But I turned around too soon when I looked back at the quarterback, the ball was going right over my shoulder."

Yet just a touchdown did not a victory make for the Boilermakers, who chose to try for two points and a win rather than a kicked extra-point and a deadlock. Young relied on the same play the touchdown was scored on, but from a different side.


"Basketball helped me on that last catch," said Bryant, recalling how he outstretched the Irish defense for the game-winning conversion.

"He threw two perfect passes," remarked Faust about Campbell's final two tosses. "I thought we had it pretty well covered, but the passes were perfect."


For the Irish, the final score marked the first time they had lost a one-point game since a 7-6 loss in 1963, to, of course, Purdue. For the Boilers, the final outcome avenged an 8-7 rainsoaked Irish victory in 1971 in which Notre Dame blocked a punt in the end zone for a touchdown and clicked on a two-point conversion pass with 2:58 left in the game to dash Purdue's hopes for a major upset over the heavilyfavored Irish.

Despite the loss, Faust remained ever-philosophical: "Yes, we've lost two in a row, so we have to improve and prove ourselves the comeback team of the year."

Now there's another familiar plot.



Sophomore Chris Smith accounts for the first Irish score on a short plunge...



... and Phil Carter adds the other on a 30-yard fourth-period jaunt.

						_	
Notre Dame		0	7	0	7		4
Purdue		0	0	7	8	1	5
6	Scoring	g Summ	ary		T:	יימ	M
Second Quarter ND-Chris Smith	1 mm				Time 2:40	PU 0	ND 7
(Harry Olive Drive: 71 yau of ball on Time: 2:40;	r kick)					-	·
Drive: 71 yau	rds in 11 pl	ays follo	wing	loss			
Time: 2:40:	Big Plays: 1	fim Koe	gel p	asses			
		yards an	d to l	Mike			
Boushka for	25 yards.						
Third Quarter							
PU-Wally Jones 1	nın				1:21	7	7
		e nlave	falla	wine			
missed field	l-goal atte	mpt b	y N	lotre			
Drive: 66 ya missed field Dame; Elap: Scott Campt	sed Time:	1:21; E	ig P	lays:			
40 yards.	en pass to	Chill D	ciisoi	1 101			Í
Fourth Quarter ND-Phil Carter 3	0 mm				2:57	7	14
(Harry Oliver	r kick)				,,		
(Harry Olive: Drive: 50 ya Purdue pun	rds in thre	e plays i	follo	wing			
Plays: Phil C	arrer run f	or 15 va	:20; rds.	big			
PU-Steve Bryant	7 pass from	Scott Ca	ampt	œll	:19	15	14
(Bryant pass	from Camp	pbeli)	fallor				
Drive: 80 y Notre Dame	kickoff; Ela	plays i	ne: 2	:38;			
Big Plays: So	ott Campt	cell pass	to S	teve			
Bryant for 42 A-70,007	yards.						
	Team	Statistic	3	ND			PU
First Downs				ND 13			PU 17
Rushing				6			7
Passing Penalty				7 0			9 1
Rushing Attempts				49			49
Yards Rushing				184			180
Yards Lost Rushing Net Yards Rushing				24 160			32 148
Net Yards Passing				161			246
Passes Attempte	d			14			24
Passes Complete Had Intercepted	a			10 1			11
Total Offensive Pla	ys			63			73
Total Net Yards	r Dlau			321			394 .40
Average Gain Pe Fumbles: Number-	-Lost			5.10			0.0
Penalties: Number	— Y ards	1.		4-40			-20
Interceptions: Num Number of Punts-	-Yards	ls is		0-0 6-219			1-2 186
Average Per Pun	t .			36.5		3	7.2
Punt Returns: Nun Kickoff Returns: N				2-13			4-9 -42
				20		-	<b>~</b>
	Individu	al Statis e Dame	tics				
Rushing			ost	Ne	t TI	ь	ong
Phil Carter	21	113	0	11		1	30
John Sweeney	14	31 6	3 0	21		1 D	22
Mark Brooks	5	29	2	2	7 (	0	3 3 3 2
Greg Bell Tony Hunter	1	32	0			0	3
Tim Koegel	25	ó	0 19	-19		) )	ó
Passing			nt.	Yard			ong
Tim Koegel	14	ĨO	1	161	ι (	)	38
Pass Receiving		. 1	٩o.	Yard		) Lo	ong
Dean Masztak Mark Brooks			32	· 40		) )	33
John Sweeney			1	38	ŝ	)	38
Mike Boushka Dave Condeni			1	2	5 (	)	25
John Mosley			1	21			7
Tony Hunter			i	. 1			7
Punting Blair Kiel		1	10.	Yds		. L	ng
Blair Kiel	D	•	6 Taka	219 m.			45
All Returns	Punts NoYd	K İs, ∙No	icko Y		Inten No		
Dave Duerson	2-13						÷
Greg Bell	·		1-2	0			
l		rdue					
Rushing Limmy Smith	Att.	Gain L	ost	Ne			ng
Jimmy Smith Scott Campbell	15 14	66 49	7 17	59 32			13
Eric Jordan	6	30	2	28	3 (	)	22
Eric Jordan Wally Jones Jim Owen	11 2	24 8	6 - 0	18			6
Bruce King	1	3	ŏ	3			3
Passing Scott Campbell		omp. L	nt.	Yard	i TD		ng
	24	Ĩ1	0	246	5 1		Si
Pass Receiving		. · N	lo.	Yards			ng
Steve Bryant Cliff Benson			5	96 49	i 1 		41 40
Everett Pickens			1	- 51	. 0	)	51
Eric Jordon Jimmy Smith			1	29 12			29
Joe Linville			1	. 12			12
		Ň	lo.	Yds			ng
Punting			5	186			48
	_						
Punting Matt Kinzer	Punts No —Vd		ickof	Ĩs	Inter	epte	d
Punting Matt Kinzer All Returns	Punts No.—Yd 4—9		ickof		Inten No	epte	d
Punting Matt Kinzer All Returns Scott Craig Jimmy Smith	No.—Yd	s. No	ickof	ffs 'ds.	No	epte -Yds	d
Punting Matt Kinzer All Returns Scott Craig	No.—Yd	s. No	ickof .—Y	ffs 'ds.	Inten No 1	epte -Yds	d
Punting Matt Kinzer All Returns Scott Craig Jimmy Smith	No.—Yd	s. No	ickof .—Y	ffs 'ds.	No	epte -Yds	d .

## Michigan State

## **Bouncing Back in Style**

### by RICK CHRYST

When Gerry Faust looks back on his first football season at Notre Dame, he won't remember having much fun during the last few days of September and the first few of October.

Like Notre Dame Monday morning quarterbacks around the country, the new Irish head coach was left to contemplate the consequences of two consecutive losses on a season that had begun with so much promise.

Those six days before the Michigan State game must have seemed like years to Faust—because all he could do was work and wait for the opportunity to shake the sting of the Michigan and Purdue defeats. Notre Dame hadn't lost three straight games in 18 seasons, and Faust had no plans for it to happen this time around. And he didn't mind letting the Irish players know it.


Two-and-a-half hours after the opening kickoff, Faust and his squad had a 20-7 triumph over the Spartans—as well as some needed peace of mind safely in hand.

For the fans in the Notre Dame stands, the victory provided a welcome return to the .500 mark. For the 115 Notre Dame players dressed on the west sidelines, winning that game had become more than simply another Saturday romp on the grass.


"Let's just say he (Faust) showed everyone that he meant business," said Irish captain Bob Crable. "He told us we had reputations to uphold. If someone were to test him, he would have taken drastic action. That's how mad he was. Everyone finally realized it was time to buckle up the chin straps. They realized the position he was in."

Indeed, if ever a game was won off the field, this was it. Riding an emotional roller coaster that had traveled from the elation of being the topranked team in the nation to the soulsearching of losing two in a row, it seemed impossible for the young Irish squad to climb that emotional ladder for the fourth week in a row. Yet, that's exactly what it did. Faust was not alone in providing the necessary incentive.


"It was kind of emotional in the lockerroom before the game," understated Crable. "Van Pearcy (freshman wingback) had drawn a portrait of Coach Faust. We signed it and had it




Michigan State ended up with only 21 net yards rushing against the Irish — and Bob Crable proved one of the main causes.



Greg Bell came up with his top career rushing effort . . .



... as his 165 yards, 20 attempts and two scores ...



... sent him over, around and through the Spartan defenders.

framed, and then we presented it to him before the game. At the same time, we announced we were dedicating this game to him—for all the hard work and effort that he was putting in. It was as emotional a lockerroom as I have ever been in."

Having waited all week, the Irish wasted little time in putting that emotion to good use. Senior defensive end Kevin Griffith recovered a Tony Ellis fumble on the first play from scrimmage, and eight plays, 23 yards, and four minutes later, sophomore Greg Bell went over the Spartan goal from one yard out to boost Notre Dame to a lead it never relinquished.

"I thought we had to establish something early," commented Michigan State coach Muddy Waters about the simple dive play which proved to be the beginning of the end for his Spartans. "Instead, it took us a whole half to recuperate. It was a bomb that exploded in our face."

That explosion's repercussions still were evident on Notre Dame's second series, as Bell and his teammates took less than two minutes to travel 70 yards and put the Irish up by 14 points. The native of Columbus, Ohio, gained 51 of his 127 first-half yards in the drive, with the last 32 coming on an unmolested third-down jaunt through the heart of a porous Spartan defense. Bell finished the day with 166 yards on 20 attempts, and that didn't include a 75yard touchdown run early in the second period that was called back because of holding. Those figures pushed the Irish offense over the 300-yard rushing mark for the first time all year, and Notre Dame's 394 total yards and 21 first downs were its best numbers in four games.

Michigan State, on the other hand, could manage only one first down on the ground all day, and the Spartans finished with a meager 72 yards overland for the afternoon. Griffith was the bulwark of the revitalized Irish defensive front, as he knocked down two Bryan Clark passes to go with two fumble recoveries.

"It was a good feeling to win," smiled the Kettering, Ohio, native after the game. "We didn't do anything different today than we have in the last two games, though. We had a good week of practice and, despite last week's loss, we had good enthusiasm."

While the Irish may not have done anything different, Waters knew that a definite change in the game plan was in order if his Spartans were going to stay in the contest. In fact, the new strategy paid quick dividends, as Clark found split end Daryl Turner behind a pair of Notre Dame defenders. The end result of his 63-yard spiral was a Michigan State touchdown with only 1:05 left in the half.

But, in what proved to be one of the more important single minutes of the 1981 season, a poised Irish squad came through when it really counted, getting Oliver in position for a 38-yard field goal attempt with only five seconds on the scoreboard. The left-footed senior from Cincinnati promptly gave the Irish three points, but far more important than the benefits on the scoreboard was the psychological payoff.

"I really liked the way our team responded after their score," analyzed Faust, who later was presented the game ball. "As far as the game as a whole is concerned, I was impressed with the way our kids rebounded. There comes a time in every football season that a team has to show its mettle. We exhibited a little bit of the character of a Notre Dame team today."


It was this character and intensity which allowed the Irish to coast to their second triumph of the season in the second half. The Notre Dame offense controlled the ball for nearly 20 minutes of the final half, and only another Oliver field goal (his second of the game —and the year) gave Notre Dame's scoreboard operator a chance to ply his trade. The final 30 minutes couldn't have been more pleasing to Faust, who saw his team play keepaway for the final 5:33 of the game, finishing with the football on Michigan State's 16-yard line.

"We weren't even considering scoring," replied Faust to the anonymous boos in the stands at the end of the game. "With 16 seconds to go, all we wanted was the victory. If some people want to worry about the point spread that's their problem."

Faust also slowed down long enough to address another unseen group namely, those armchair quarterbacks whose presence had been felt, if not openly acknowledged, this first week in October.

"I didn't even think about the pressure this week, even though I had a ticket for China," kidded Faust. "The last two weeks have been tough, but the players and the student body have bent over backwards. The true Notre Dame family will always remain behind you."

Faust could only hope he had put the prospect of losing behind him as well.



Quarterback Tim Koegel prepares to throw as Mark Fischer and Larry Kissner block and MSU safety Tim Cunningham attempts to intervene. Koegel connected on seven of 15 passes for 72 yards.

Michigan State							
		0	7	0	0		7
Notre Dame		14	3	3	0		20
						-	
E.m. Owners	Sconnj	g Sumn	nary	т	ime	MS	ND
First Quarter ND—Greg Bell 1 run					:42	0	
(Harry Oliver k	ick)						
(Harry Oliver k Drive: 23 yards Kevin Griffith i fumble; Elapse	s in eigh	it plays	follow	ring			
Kevin Griffith	recovery	of Mich	igan S	tate			
fumble; Elapse	d Time:	4:10;	Big Pl	ays:			
Phil Carter run	s for nin	e yards	on for	inh			
down.				_			
ND-Greg Bell 32 ru	n			7	:08	C	14
(Harry Oliver k	ick)		<b>C</b> 11	•			
Drive: 70 yardı Michigan Statı	s in seve	n piays		nng			
Michigan Stati	e punt;	Elaps		inc:			
1:59; Big Plays:		egei pa	55 to L	ean			
Masztak for 19	yaius.						
Second Quarter							
MS-Daryl Turner 63	s nass fro	m Brva	n Clar	i 1:	06	7	14
Morron Ander	sen kick	ì				•	
Drive: 76 vard	s in fiv	e plays	follov	ring			
Notre Dame p	unt; Ela	psed Ti	me: 1	:04;			
Drive: 76 yard Notre Dame p Big Plays: Bry	an Cla	ik pass	to T	erry			
Hawkins for 12	yards.						
ND-Harry Oliver 38	3 FG		<i>~</i>		:05	7	17
Drive: 61 yards Michigan State	s in seve	n plays	tollov	nng			
Michigan State	kickon	ii Elapi	sed II	me;			
1:01; Big Plays:	Greg B	ell runs	tor 22	200			
26 yards.							
TL: 1 0							
Third Quarter	(FC				.10	-	20
ND-Harry Oliver 34	. ru	n nlaw-	follo	vina /	:18	7	20
Drive: 44 yard: Michigan State	S III SCVC	Floor	cd T	me.			
3:20; Big Plays	e punic e Two C	treo Da	1 11	for			
		THE DE		101			
11 yards. A—59,075							
A-59.075							
	Теал	Statist	ics				
				MS			ND
First Downs				8			21
Rushing				1			14
Passing				7			6
Penalty				0			1
Rushing Attempts				27			60
Yards Rushing				72			304
Yards Lost Rushing				51			- 4
Net Yards Rushing				21			300
Net Yards Passing				202			94
Passes Attempted				27			19
Passes Completed				13			2
Had Intercepted				0			2
Total Offensive Plays				54			69
Total Net Yards	n			223			394
Average Gain Per I	Play			4.1			5.7
Fumbles: Number— Penalties: Number—	LOST			3-2			0-0 3-20
Penalties: Number-		<b>.</b>		4-39			0-0
Interceptions: Numb	er— 1 ar	as		2-4			7-252
Number of Punts-Y	2105			9-388			36.0
Average Per Punt Punt Returns: Numb	v	.د		43.6 1-3			7-44
Kickoff Returns: Nur				5-94			1-14
	Individ						
	Mich	igan St	ate	_		_	-
Rushing	Att.	Gain	Lost	Net	Т	D	Long
Tony Ellis	8	25	0	25		0	7
Darrin McCelland	2	10	0	10		0	5
Terry Hawkins	3	5	2				- 1
Otis Grant	1	2		ڊ		0	1
		-	0	3		0	32
Aaron Roberts	2	2	Ó	2		0	2
Aaron Roberts Bryan Clark	26	2 18	0 21	2 3		0 0 0	2 13
Aaron Roberts Bryan Clark John Leister	5	10	0 21 28	3 18		0 0 0 0	2 13 4
Aaron Roberts Bryan Clark	5	10 Comp,	0 21 28 Int.	2 3 18 Yards		0 0 0 0 D	2 13 4 Long
Aaron Roberts Bryan Clark John Leister	5 Att. ( 10	10 Comp. 4	0 21 28 Int. 0	2 3 18 Yards 41		0 0 0 0 0 0	2 13 4 Long 26
Aaron Roberts Bryan Clark John Leister Passing	5 Att. (	10 Comp,	0 21 28 Int.	2 3 18 Yards		0 0 0 0 D	2 13 4 Long 26 63
Aaron Roberts Bryan Clark John Leister Passing John Leister Bryan Clark	5 Att. ( 10	10 Comp. 4	0 21 28 Int. 0	2 3 18 Yards 41		0 0 0 0 0 0	2 13 4 Long 26 63
Azron Roberts Bryan Clark John Leister Passing John Leister Bryan Clark Pass Receiving Terry Hawkins	5 Att. ( 10	10 Comp. 4	0 21 28 Int. 0 0 No. 3	2 3 18 Yards 41 161 Yards 25	т	0 0 0 0 D 0 1	2 13 4 Long 26 63 Long 12
Azron Roberts Bryan Clark John Leister Passing John Leister Bryan Clark Pass Receiving Terry Hawkins Daryl Turner	5 Att. ( 10	10 Comp. 4	0 21 28 Int. 0 0 No. 3 2	2 3 18 Yards 41 161 Yards 25 65	т	0000 D01 D01	2 13 4 26 63 Long 12 63
Aaron Roberts Bryan Clark John Leister Passing John Leister Bryan Clark Pass Receiving Terty Hawkins Daryl Turner Otis Grant	5 Att. ( 10	10 Comp. 4	0 21 28 Int. 0 0 No. 3 2 2	2 3 18 Yards 41 161 Yards 25 65 35	т	0000 D01 D010	2 13 4 26 63 Long 12 63 26
Aaron Roberts Bryan Clark John Leister Passing John Leister Bryan Clark Pass Receiving Terty Hawkins Daryl Turner Otis Grant Alan Kimichik	5 Att. ( 10	10 Comp. 4	0 21 28 Int. 0 0 No. 3 2 2 2 2	2 3 18 Yards 41 161 Yards 25 65 35 33	т	0000 D01 D0100	2 13 4 Long 26 63 Long 12 63 26 24
Aaron Roberts Bryan Clark John Leister Passing John Leister Bryan Clark Pass Receiving Terry Hawkins Daryl Turner Otis Grant Alan Kimichik Aaron Roberts	5 Att. ( 10	10 Comp. 4	0 21 28 Int. 0 0 No. 3 2 2 2 2 2 2	2 3 18 Yards 41 161 Yards 25 65 35 33 15	т	0000 001 001000	2 13 4 Long 26 63 Long 12 63 26 24 9
Aaron Roberts Bryan Clark John Leister Passing John Leister Bryan Clark Pass Receiving Terry Hawkins Daryl Turner Otis Grant Alan Kimichik Aaron Roberts Ted Jones	5 Att. ( 10	10 Comp. 4	0 21 28 Int. 0 0 No. 3 2 2 2 2 2 1	2 3 18 Yards 41 161 Yards 25 65 35 35 33 15 21	Т	0000 001 0010000	2 13 4 Long 26 63 Long 12 63 26 24 9 21
Aaron Roberts Bryan Clark John Leister Passing John Leister Bryan Clark Pass Receiving Terry Hawkins Daryl Turner Otis Grant Alan Kimichik Aaron Roberts	5 Att. ( 10	10 Comp. 4	0 21 28 Int. 0 0 No. 3 2 2 2 2 2 2	2 3 18 Yards 41 161 Yards 65 65 35 35 35 21 8	T	0000 D01 D0100000	2 13 4 Long 26 63 Long 12 63 26 24 9 21 8
Aaron Roberts Bryan Clark John Leister Passing John Leister Bryan Clark Pass Receiving Terty Hawkins Daryl Turner Otis Grant Alan Kimichik Aaron Roberts Ted Jones Darin McCelland	5 Att. ( 10	10 Comp. 4	0 21 28 Int. 0 0 No. 3 2 2 2 2 2 1	2 3 18 Yards 41 161 Yards 25 65 35 35 33 15 21	T	0000 D01 D0100000 g.	2 13 4 Long 26 63 Long 12 63 26 24 9 21 8 Long
Aaron Roberts Bryan Clark John Leister Passing John Leister Bryan Clark Pass Receiving Terry Hawkins Daryl Turner Otis Grant Alan Kimichik Aaron Roberts Ted Jones	5 Att. ( 10	10 Comp. 4	0 21 28 Int. 0 0 No. 3 2 2 2 2 2 1 1	2 3 18 Yards 41 161 Yards 65 65 35 35 35 21 8	T	0000 D01 D0100000 g.	2 13 4 Long 26 63 Long 12 63 26 24 9 21 8
Aaron Roberts Bryan Clark John Leister Passing John Leister Bryan Clark Pass Receiving Terry Hawkins Daryl Turner Otis Grant Alan Kimichik Aaron Roberts Ted Jones Darrin McCelland Punting	5 Art. 0 10 17	10 Comp. 4 9	0 21 28 Int. 0 0 No. 3 2 2 2 2 2 2 1 1 No. 9	2 3 18 Yards 41 161 Yards 25 65 35 35 35 21 8 Yds.	T	0000 D01 D0100000 g.	2 13 4 Long 26 63 Long 12 63 26 24 9 21 8 Long
Aaron Roberts Bryan Clark John Leister Passing John Leister Bryan Clark Pass Receiving Terry Hawkins Daryl Turner Otis Grant Alan Kimichik Aaron Roberts Ted Jones Darrin McCelland Punting Ralf Mojsiejenko	5 Att. 0 10 17	10 Comp. 4 9	0 21 28 Int. 0 0 No. 3 2 2 2 2 1 1 No. 9	2 3 18 Yards 41 161 Yards 25 65 533 35 33 15 21 8 Yds. 388	Т Ау 43	0000 D01 D01000000 g.6	2 13 4 Long 26 63 12 63 26 24 9 21 8 Long 51
Aaron Roberts Bryan Clark John Leister Passing John Leister Bryan Clark Pass Receiving Terty Hawkins Daryl Turner Otis Grant Alan Kimichik Aaron Roberts Ted Jones Darrin McCelland Punting Ralf Mojsiejenko Rushing	5 Att. 0 10 17 ∴ Not Att.	10 Comp. 4 9 9	0 21 28 Int. 0 0 No. 3 2 2 2 2 1 1 No. 9 sec.	2 3 18 Yards 41 161 Yards 25 65 35 35 35 21 8 Yds. 388 Net	Т Ау 43		2 13 4 Long 26 63 12 63 26 24 9 21 8 Long 51
Aaron Roberts Bryan Clark John Leister Passing John Leister Bryan Clark Pass Receiving Terry Hawkins Daryl Turner Otis Grant Alan Kimichik Aaron Roberts Ted Jones Darrin McCelland Punting Ralf Mojsiejenko Rushing Greg Bell	5 Att. 0 10 17 * Not Att. 20	10 Comp. 4 9 9 tre Dan Gain 166	0 21 28 Int. 0 0 No. 3 2 2 2 2 1 1 No. 9 1 Lost 1	2 3 18 Yards 41 161 Yards 25 65 35 35 15 21 8 Yds. 388 Yds. 165	T Av 43	0000 D01 D0100000 g.6 D2	2 13 4 Long 26 63 12 63 26 63 26 24 9 21 8 Long 51 Long 32
Aaron Roberts Bryan Clark John Leister Passing John Leister Bryan Clark Pass Receiving Terty Hawkins Daryl Turner Otis Grant Alan Kiminchik Aaron Roberts Ted Jones Darrin McCelland Punting Ralf Mojsiejenko Rushing Greg Bell John Sweeney	5 Att. 0 10 17 × Not Att. 20 8	10 Comp. 4 9 sree Dam Gain 166 36	0 21 28 Int. 0 No. 3 2 2 2 2 2 1 1 No. 9 e Lost 1 0	2 3 18 Yards 41 161 Yards 25 65 333 15 21 8 Yds. 388 Yds. 388 Net 165 36	Т Ау 43 Т	0000 D01 D0100000 g.6 D20	2 13 4 Long 26 63 26 24 9 21 8 Long 51 Long 32 11
Aaron Roberts Bryan Clark John Leister Passing John Leister Bryan Clark Pass Receiving Terry Hawkins Daryl Turner Otis Grant Alan Kimichik Aaron Roberts Ted Jones Darrin McCelland Punting Ralf Mojsiejenko Rushing Greg Bell John Sweeney Chris Smith	5 Att. 0 10 17 * Not Att. 20 8 10	10 Comp. 4 9 9 re Dan Gain 166 36 28	0 21 28 Int. 0 0 No. 3 2 2 2 2 2 2 1 1 No. 9 2 1 1 No. 9 3	2 3 18 Yards 4 11 161 Yards 25 65 33 35 21 8 Yds. 388 Yds. 388 Yds. 21 21 21 21 21 21 21 22 21 22 23 23 21 21 22 21 22 23 23 23 21 22 23 23 21 21 21 22 23 23 23 21 21 21 22 23 23 21 21 21 21 21 21 21 21 21 21 21 21 21	Т Ау 43	0000 D01 D0100000 g.6. D200	2 13 4 Long 26 63 26 63 26 24 9 21 12 63 26 24 9 21 1 8 51 Long 51 Long 12 12 63 26 51 26 51 51 51 51 51 51 51 51 51 51 51 51 51
Aaron Roberts Bryan Clark John Leister Passing John Leister Bryan Clark Pass Receiving Terry Hawkins Daryl Turner Otis Grant Alan Kimichik Aaron Roberts Ted Jones Darrin McCelland Punting Ralf Mojsiejenko Rushing Greg Bell John Sweeney Chris Smith Phil Carrer	5 Att. 0 10 17 * Not Att. 20 8 10 4	10 Comp. 4 9 9 Gain 166 36 28 18	0 21 28 Int. 0 0 No. 3 2 2 2 2 2 1 1 No. 9 Sec Lost 1 0 3 0	2 3 18 Yards 41 161 Yards 25 65 33 15 21 8 Yds. 388 Yds. 388 Net 165 36 25 18	Т Ау 43	0000 D01 D0100000 s.6 D2000	2 13 4 Long 26 63 26 63 26 24 9 21 12 63 26 24 9 21 1 8 51 Long 51 Long 12 12 63 26 51 26 51 51 51 51 51 51 51 51 51 51 51 51 51
Aaron Roberts Bryan Clark John Leister Passing John Leister Bryan Clark Pass Receiving Terry Hawkins Daryl Turner Otis Grant Alan Kimichik Aaron Roberts Ted Jones Darrin McCelland Punting Ralf Mojsiejenko Rushing Greg Bell John Sweeney Chris Smith Phil Carter John Mosley	5 Att. 0 10 17 * Not Att. 20 8 10 4 3	10 Comp. 4 9 9 166 36 218 17	0 21 28 Int. 0 0 0 No. 3 2 2 2 2 2 2 1 1 No. 9 et Lost 1 0 3 0 0	2 3 18 Yards 41 161 Yards 25 65 35 35 35 21 8 Yds. 388 Yds. 388 Yds. 388 Yds. 165 165 165 17	Т Ау 43		2 13 4 Long 6 6 3 2 6 3 2 6 3 2 6 2 4 9 2 11 8 Long 5 1 Long 3 2 11 1 5 1 9 9 6
Aaron Roberts Bryan Clark John Leister Passing John Leister Bryan Clark Pass Receiving Terry Hawkins Daryl Turner Otis Grant Alan Kimichik Aaron Roberts Ted Jones Darrin McCelland Punting Ralf Mojsiejenko Rushing Greg Bell John Sweeney Chris Smith Phil Carter John Mosley Bernie Adell	5 Att. 0 10 17 * Not Att. 20 8 10 4 3 4	10 Comp. 9 9 Gain 166 28 18 17 17	0 21 28 Int. 0 0 0 No. 3 2 2 2 2 2 2 1 1 No. 9 9 Lost 1 0 3 0 0 0 0	2 3 188 Yards 41 161 25 65 33 33 33 35 21 8 Yds, 388 Yds, 388 Yds, 165 5 25 18 R 165 16 7 17 17	Т Ач 43 Т		2 13 4 Long 26 63 12 63 26 63 26 24 9 21 8 Long 51 Long 32 11 15 9 6 8
Aaron Roberts Bryan Clark John Leister Passing John Leister Bryan Clark Pass Receiving Terty Hawkins Daryl Turner Otis Grant Alan Kimichik Aaron Roberts Ted Jones Darrin McCelland Punting Ralf Mojsiejenko Rushing Greg Bell John Sweeney Chris Smith Phil Carter John Mosley Bernie Adell Tony Hunter	5 Att. 0 10 17 × Not Att. 20 8 10 4 3 4 5	10 Comp. 9 9 166 36 28 18 17 17 17 12	0 21 28 Int. 0 0 0 No. 3 2 2 2 2 2 2 2 2 2 2 1 1 1 No. 9 sec Lost 1 0 3 0 0 0 0 0 0 0 0 0 0 0 0 0 0 0 0 0	2 	Т Ач 43 Т	0000 D01 D0100000 3.6 D2000000	2 13 4 Long 26 63 12 26 24 9 21 8 Long 32 51 Long 32 21 11 15 15 55 4 4
Aaron Roberts Bryan Clark John Leister Passing John Leister Bryan Clark Pass Receiving Terry Hawkins Daryl Turner Otis Grant Alan Kimichik Aaron Roberts Ted Jones Darrin McCelland Punting Ralf Mojsiejenko Rushing Greg Bell John Sweeney Chris Smith Phil Carter John Mosley Bernie Adell Tony Hunter Mark Brooks	5 Att. 0 10 17 × Nor Att. 20 8 10 4 3 5 5	10 Comp, 4 9 9 16 28 16 28 17 17 17 12	0 21 28 Int. 0 0 No. 3 2 2 2 2 2 2 1 1 No. 9 9 te Lost 1 0 3 0 0 0 0 0 0 0 0 0 0 0 0 0 0 0 0 0	2 	Т 43 Т		2 13 4 Long 26 63 26 24 9 21 8 Long 51 1 Long 32 11 1 55 1 1 59 6 8 8 4 55
Aaron Roberts Bryan Clark John Leister Passing John Leister Bryan Clark Pass Receiving Terty Hawkins Daryl Turner Otis Grant Alan Kimichik Aaron Roberts Ted Jones Darrin McCelland Punting Ralf Mojsiejenko Rushing Greg Bell John Sweeney Chris Smith Phil Carter John Mosley Bernie Adell Tony Hunter Mark Brooks Tim Koegel	5 Att. 0 10 17 Att. 20 8 10 4 3 4 5 5 5	10 Comp. 4 9 9 7 7 7 12 10 0 0	0 21 28 Int. 0 0 No. 3 2 2 2 2 2 2 1 1 No. 9 9 te Lost 1 0 3 0 0 0 0 0 0 0 0 0 0 0 0 0 0 0 0 0	2 	Т 43 Т		2 13 4 Long 26 63 26 24 9 21 8 Long 51 Long 32 51 Long 4 4 5 0
Aaron Roberts Bryan Clark John Leister Passing John Leister Bryan Clark Pass Receiving Terty Hawkins Daryl Turner Otis Grant Alan Kimichik Aaron Roberts Ted Jones Darrin McCelland Punting Ralf Mojsiejenko Rushing Greg Bell John Sweeney Chris Smith Phil Carter John Mosley Bernie Adell Tony Hunter Mark Brooks Tim Koegel Passing	5 Art. 0 10 17 Art. 20 8 10 4 3 4 5 5 1 1 Art. 0	10 Comp. 4 9 9 Gain 166 36 28 18 17 12 10 0 0 Comp.	0 21 28 Int. 0 0 No. 3 2 2 2 2 2 2 1 1 No. 9 9 10 5 10 5 0 0 0 0 0 0 0 0 0 0 0 0 0 0 0	2 	т 43 1		2 13 4 4 Long 26 63 26 63 26 63 26 63 26 63 24 9 21 8 Long 32 11 15 9 6 8 8 4 4 5 0 Long 0 20 63 26 63 20 11 11 55 9 0 0 0 0 0 0 0 0 0 0 0 0 0 0 0 0 0
Aaron Roberts Bryan Clark John Leister Passing John Leister Bryan Clark Pass Receiving Terry Hawkins Dayl Turner Otis Grant Alan Kimichik Aaron Roberts Ted Jones Darrin McCelland Punting Ralf Mojsiejenko Rushing Greg Bell John Sweney Chris Smith Phil Carter John Mosley Bernie Adell Tony Hunter Mark Brooks Tim Koegel Passing Tim Koegel	5 Art. 0 10 17 Art. 20 8 10 4 3 4 5 5 1 1 Art. 0 10 4 3 4 5 5 1 1 Art. 0 17	10 Comp. 4 9 9 0 0 28 36 28 36 28 36 28 36 28 17 17 12 20 0 0 0 0 0 0 0 0 0 7 7	0 21 28 Int. 0 0 No. 3 2 2 2 2 2 2 2 1 1 1 1 8 No. 9 9 2 2 2 2 2 1 1 1 1 0 0 0 0 0 0 0 0 0 1 1 1 8	2 2 -3 -18 Yards 41 161 Yards 25 65 65 55 21 8 9 Yds, 388 Nete 165 35 33 35 21 8 8 Yds, 388 Nete 165 17 72 10 0 0 72 72 10 10 10 10 10 10 10 10 10 10	Т Ач 43 Т		2 13 4 Long 26 63 24 9 21 8 Long 32 51 11 15 5 9 6 8 8 4 4 5 0 Long 14
Aaron Roberts Bryan Clark John Leister Passing John Leister Bryan Clark Pass Receiving Terry Hawkins Daryl Turner Otis Grant Alan Kimichik Aaron Roberts Ted Jones Darrin McCelland Punting Ralf Mojsiejenko Rushing Greg Bell John Sweeney Chris Smith Phil Carter John Mosley Bernie Adell Tony Hunter Mark Brooks Tim Koegel Passing Tim Koegel Blair Kiel	5 Art. 0 10 17 Art. 20 8 10 4 3 4 5 5 1 1 Art. 0	10 Comp. 4 9 9 Gain 166 36 28 18 17 12 10 0 0 Comp.	0 21 28 Int. 0 0 0 No. 3 2 2 2 2 2 2 2 2 2 1 1 1 No. 9 9 2 2 2 2 2 2 1 1 1 0 0 0 0 0 0 0 0 0 0 0	2 - 3 	т Ау 43 1		2 13 4 Long 26 63 26 24 9 21 18 Long 32 51 Long 32 11 15 9 9 6 8 8 4 4 5 0 Long 14 17 15 9 14 17 15 9 11 15 9 16 17 18 18 18 18 18 18 18 18 18 18 18 18 18
Aaron Roberts Bryan Clark John Leister Passing John Leister Bryan Clark Pass Receiving Terty Hawkins Daryl Turner Otis Grant Alan Kimichik Aaron Roberts Ted Jones Darrin McCelland Punting Ralf Mojsiejenko Rushing Greg Bell John Sweeney Chris Smith Phil Carter John Mosley Bernie Adell Tony Hunter Mark Brooks Tim Koegel Passing Tim Koegel Blair Kiel Pass Receiving	5 Art. 0 10 17 Art. 20 8 10 4 3 4 5 5 1 1 Art. 0 10 4 3 4 5 5 1 1 Art. 0 17	10 Comp. 4 9 9 0 0 28 36 28 36 28 36 28 36 28 17 17 12 20 0 0 0 0 0 0 0 0 0 7 7	0 21 28 Int. 0 0 No. 3 2 2 2 2 2 1 1 No. 9 9 2 2 2 2 1 1 1 No. 9 9 2 1 1 1 0 0 0 0 0 0 0 0 0 0 0 0 0 0 0 0	2 2 -3 -18 Yards 41 161 Yards 255 333 35 21 8 Yds. 388 Yds. 388 Yds. 388 165 25 18 165 25 18 167 17 77 12 10 0 0 72 22 Yards 22 Yards 22 Yards 22 Yards 22 Yards 23 23 24 16 25 25 21 18 25 25 21 21 21 25 25 21 21 25 25 25 21 21 25 25 25 25 25 25 25 25 25 25	T Av 43 1		2 13 4 Long 26 63 26 24 9 21 1 Long 32 31 Long 32 11 15 9 6 8 8 4 4 5 0 Long 12 12 63 26 21 20 82 21 12 20 21 11 25 20 11 25 20 11 25 20 11 25 20 11 25 20 11 25 20 11 25 20 11 25 20 11 25 20 11 25 20 11 25 20 11 25 20 11 11 25 20 11 11 25 20 11 11 25 20 11 11 25 20 11 11 25 20 20 20 20 20 20 20 20 20 20 20 20 20
Aaron Roberts Bryan Clark John Leister Passing John Leister Bryan Clark Pass Receiving Terry Hawkins Daryl Turner Otis Grant Alan Kimichik Aaron Roberts Ted Jones Darrin McCelland Punting Ralf Mojsiejenko Rushing Greg Bell John Sweeney Chris Smith Phil Carter John Mosley Bernie Adell Tony Hunter Mark Brooks Tim Koegel Passing Tim Koegel Pass Receiving Dean Mayatak	5 Art. 0 10 17 Art. 20 8 10 4 3 4 5 5 1 1 Art. 0 10 4 3 4 5 5 1 1 Art. 0 17	10 Comp. 4 9 9 0 0 28 36 28 36 28 36 28 36 28 17 17 12 20 0 0 0 0 0 0 0 0 0 7 7	0 21 28 Int. 0 0 No. 3 2 2 2 2 2 2 2 2 2 2 2 2 2 2 2 2 2 2	2 2 -3 -3 -18 Yards 25 25 21 161 555 333 388 Yds, 388 Yds, 388 Nete 1655 333 365 365 365 365 365 365	T Av 43 1	od ood oooooood of of oooooood to oooo	2 13 4 Long 26 63 12 63 24 9 21 8 Long 32 24 9 21 8 Long 32 11 15 9 6 6 24 12 12 13 16 12 12 12 12 12 13 12 12 12 12 12 12 12 12 12 12
Aaron Roberts Bryan Clark John Leister Passing John Leister Bryan Clark Pass Receiving Terry Hawkins Daryl Turner Otis Grant Alan Kimichik Aaron Roberts Ted Jones Darrin McCelland Punting Ralf Mojsiejenko Rushing Greg Bell John Sweeney Chris Smith Phil Carter John Mosley Bernie Adell Tony Hunter Mark Brooks Tim Koegel Passing Tim Koegel Pass Receiving Dean Mayatak	5 Art. 0 10 17 Art. 20 8 10 4 3 4 5 5 1 1 Art. 0 10 4 3 4 5 5 1 1 Art. 0 17	10 Comp. 4 9 9 0 0 28 36 28 36 28 36 28 36 28 17 17 12 20 0 0 0 0 0 0 0 0 0 7 7	0 21 28 Int. 0 0 No. 3 2 2 2 2 2 2 2 1 1 No. 9 2 2 2 2 2 1 1 1 No. 9 2 2 2 2 2 2 1 1 1 No. 0 0 No. 3 2 2 2 2 3 2 2 3 2 8 8 8 8 8 8 8 8 8 8	2 2 -3 -3 -18 Yards 41 161 Yards 25 35 35 35 35 35 35 35 35 35 3	T Av 43 T	00000000000000000000000000000000000000	2 2 13 4 4 Long 26 63 26 24 21 8 Long 21 8 Long 32 32 32 31 11 15 9 0 Long 4 4 4 5 0 Long 17 7 Long 17 17
Aaron Roberts Bryan Clark John Leister Passing John Leister Bryan Clark Pass Receiving Terty Hawkins Daryl Turner Otis Grant Alan Kimichik Aaron Roberts Ted Jones Darnin McCelland Punting Ralf Mojsiejenko Rushing Greg Bell John Sweeney Chris Smith Phil Carter John Mosley Bernie Adell Tony Hunter Mark Brooks Tim Koegel Blair Kiel Blair Kiel Kiel Kiel Kiel Kiel Kiel Kiel Kiel	5 Art. 0 10 17 Art. 20 8 10 4 3 4 5 5 1 1 Art. 0 10 4 3 4 5 5 1 1 Art. 0 17	10 Comp. 4 9 9 0 0 28 36 28 36 28 36 28 36 28 17 17 12 20 0 0 0 0 0 0 0 0 0 7 7	0 21 28 Int. 0 0 No. 3 2 2 2 2 2 2 2 2 2 2 2 2 2 2 2 2 2 2	2 2 -3 -3 -18 Yards 161 Yards 25 21 25 333 388 Yds. 388 Yds. 388 Yds. 388 Yds. 388 Yds. 388 Yds. 388 Yards 161 151 151 152 15 15 15 15 15 15 15 15 15 15	1 Av 43 1	0000 001 001 00000 000 000000000000000	2 13 4 Long 26 63 24 9 21 8 Long 32 51 Long 32 11 15 5 0 Long 32 11 15 5 0 Long 32 11 12 13 10 12 12 12 13 13 10 12 12 12 13 13 10 12 12 12 13 13 12 13 13 13 10 12 13 13 10 12 13 13 13 10 12 13 13 11 15 11 15 11 15 11 15 11 15 11 15 11 15 11 15 11 15 11 15 15
Aaron Roberts Bryan Clark John Leister Passing John Leister Bryan Clark Pass Receiving Terry Hawkins Daryl Turner Otis Grant Alan Kimichik Aaron Roberts Ted Jones Darrin McCelland Punting Rushing Greg Bell John Sweeney Chris Smith Phil Carter John Mosley Bernie Adell Tony Hunter Mark Brooks Tim Koegel Passing Tim Koegel Passing Dean Maztak John Sweeney Mike Boushka Greg Bell	5 Art. 0 10 17 Art. 20 8 10 4 3 4 5 5 1 1 Art. 0 10 4 3 4 5 5 1 1 Art. 0 17	10 Comp. 4 9 9 0 0 28 36 28 36 28 36 28 36 28 17 17 12 20 0 0 0 0 0 0 0 0 0 7 7	0 21 28 Int. 0 0 No. 3 2 2 2 2 2 1 1 No. 9 2 E Lost 1 0 3 0 0 0 0 0 1 nt. 8 7 2 2 2 2 1 1 1 1 1 1 1 1 1 1 1 1 1 1 1	2 2 -3 -18 Yards 41 161 Yards 25 65 33 35 8 Yds. 368 8 Yds. 368 8 Yds. 368 165 35 35 21 8 8 Yds. 368 8 7 22 28 16 16 16 16 16 16 16 16 16 16	Т Ау 43 Т		2 2 13 4 4 Long 266 63 12 26 24 9 9 21 8 8 8 26 51 11 15 9 9 6 6 8 8 4 3 0 0 Long 14 17 15 10 10 17 17 11 14
Aaron Roberts Bryan Clark John Leister Passing John Leister Bryan Clark Pass Receiving Terty Hawkins Daryl Turner Otis Grant Alan Kimichik Aaron Roberts Ted Jones Darrin McCelland Punting Ralf Mojsiejenko Rushing Greg Bell John Sweeney Chris Smith Phil Carter John Mosley Bernie Adell Tim Koegel Blair Kiel Pass Receiving Dean Maztak John Sweeney Mike Boushka Greg Bell Blair Kiel Pass Receiving Dean Maztak John Sweeney Mike Boushka Greg Bell Bernie Adell	5 Art. 0 10 17 Art. 20 8 10 4 3 4 5 5 1 1 Art. 0 10 4 3 4 5 5 1 1 Art. 0 17	10 Comp. 4 9 9 0 0 28 36 28 36 28 36 28 36 28 17 17 12 20 0 0 0 0 0 0 0 0 0 7 7	0 21 28 Int. 0 0 No. 3 2 2 2 2 2 2 2 2 2 2 2 2 2 2 2 2 2 2	2 2 3 3 4 1 1 1 1 1 1 1 1 1 1 1 1 1 1 1 1 1	T 43 1 1		2 13 4 4 Long 26 63 122 63 24 9 21 12 26 24 9 9 21 18 Long 32 51 11 11 15 5 0 Long 12 6 8 8 4 3 2 0 11 11 15 51 11 11 15 51 11 11 15 15 10 16 32 16 26 32 26 26 24 9 26 12 26 26 26 26 26 26 26 26 26 26 26 26 26
Aaron Roberts Bryan Clark John Leister Passing John Leister Bryan Clark Pass Receiving Terty Hawkins Daryl Turner Otis Grant Alan Kimichik Aaron Roberts Ted Jones Darrin McCelland Punting Ralf Mojsiejenko Rushing Greg Bell John Mosley Bernie Adell Tony Hunter Mark Brooks Tim Koegel Passing Dan Sweeney Chris Smith Phil Carter John Mosley Bernie Adell Tony Hunter Mark Brooks Tim Koegel Passing Dean Maztak John Sweeney Mike Boushka Greg Bell Bernie Adell John Sweeney	5 Art. 0 10 17 Art. 20 8 10 4 3 4 5 5 1 1 Art. 0 10 4 3 4 5 5 1 1 Art. 0 17	10 Comp. 4 9 9 0 0 28 36 28 36 28 36 28 36 28 17 17 12 20 0 0 0 0 0 0 0 0 0 7 7	0 21 28 Int. 0 0 No. 3 2 2 2 2 2 1 1 No. 9 9 2 2 2 2 2 1 1 1 0 0 0 0 0 0 0 0 0 0 0 0	2 2 -3 -18 Yards 41 161 Yards 25 65 33 35 52 18 8 7 21 8 8 7 21 8 8 33 35 35 36 35 35 36 35 36 36 36 36 36 36 36 36 36 36	T 43 1 1		2 3 4 13 4 Long 2663 12 63 26 63 26 63 26 24 21 2 21 2 21 2 21 2 21 2 21 2 21 2 24 2 24 2 24 2 24 2 24 2 21 2 26 3 26 4 27 4 21 1 11 1 11 1 11 7 12 1 17 1 17 1 17 1 17 1 17 1 17 1 17 1 17 1 17 1 17 1 17 1 17 1 17 1 17 1 17 1 10 1 10 1 17 1 10
Aaron Roberts Bryan Clark John Leister Passing John Leister Bryan Clark Pass Receiving Terty Hawkins Daryl Turner Otis Grant Alan Kimichik Aaron Roberts Ted Jones Darrin McCelland Punting Ralf Mojsiejenko Rushing Greg Bell John Sweeney Chris Smith Phil Carter John Mosley Bernie Adell Tim Koegel Blair Kiel Pass Receiving Dean Maztak John Sweeney Mike Boushka Greg Bell Blair Kiel Pass Receiving Dean Maztak John Sweeney Mike Boushka Greg Bell Bernie Adell	5 Art. 0 10 17 Art. 20 8 10 4 3 4 5 5 1 1 Art. 0 10 4 3 4 5 5 1 1 Art. 0 17	10 Comp. 4 9 9 0 0 28 36 28 36 28 36 28 36 28 17 17 12 20 0 0 0 0 0 0 0 0 0 7 7	0 21 28 Int. 0 0 No. 3 2 2 2 2 2 2 1 1 1 No. 9 2 2 2 2 2 2 1 1 1 1 0 0 0 0 0 0 0 0 0 0	2 2 3 3 4 1 1 1 1 1 1 1 1 1 1 1 1 1 1 1 1 1	1 43 1		2 1 3 4 1 2 1 3 4 4 Long 26 6 6 3 2 1 2 2 6 1 2 2 6 2 6 3 2 6 2 6 3 2 6 2 6 3 2 6 2 6 4 2 4 2 4 1 7 1 1 5 1 5 1 5 1 5 1 5 1 5 1 5 1
Aaron Roberts Bryan Clark John Leister Passing John Leister Bryan Clark Pass Receiving Terty Hawkins Daryl Turner Otis Grant Alan Kimichik Aaron Roberts Ted Jones Darrin McCelland Punting Ralf Mojsiejenko Rushing Greg Bell John Sweeney Chris Smith Phil Carter John Mosley Bernie Adell Tony Hunter Mark Brooks Tim Koegel Blair Kiel Pass Receiving Dean Mazztak John Mosley Tony Keeney Mike Boushka Greg Bell Blair Kiel Pass Receiving Dean Mazztak John Mosley Tony Hunter Mark Brooks	5 Art. 0 10 17 Art. 20 8 10 4 3 4 5 5 1 1 Art. 0 10 4 3 4 5 5 1 1 Art. 0 17	10 Comp. 4 9 9 0 0 28 36 28 36 28 36 28 36 28 17 17 12 20 0 0 0 0 0 0 0 0 0 7 7	0 21 28 Int. 0 0 No. 3 2 2 2 2 2 2 2 2 2 2 2 2 2 2 2 2 2 2	2 2 -3 -18 Yards 41 161 Yards 25 53 33 521 8 Yds. 388 Yds. 388 Nete 165 565 53 33 35 521 8 Yds. 388 17 17 12 18 18 Yds. 388 10 10 11 10 11 10 11 10 10 10	Т 43 Т Т		2 1 3 4 1 1 2 1 2 1 3 3 4 2 6 3 3 2 6 6 3 3 2 6 6 3 3 2 6 6 3 2 4 4 9 9 1 3 2 6 3 3 2 6 6 3 5 1 1 1 1 1 1 5 5 1 1 5 7 9 9 6 6 8 8 4 5 3 0 1 2 0 1 1 1 1 1 1 1 5 1 5 9 9 6 6 8 8 1 4 4 5 3 0 1 2 0 1 1 0 1 1 0 1 1 0 1 1 0 1 1 0 1 1 0 1 1 0 1 1 0 1 1 0 1 1 0 1 1 0 1 1 0 1 1 0 1
Aaron Roberts Bryan Clark John Leister Passing John Leister Bryan Clark Pass Receiving Terty Hawkins Daryl Turner Otis Grant Alan Kimichik Aaron Roberts Ted Jones Darrin McCelland Punting Ralf Mojsiejenko Rushing Greg Bell John Sweeney Chris Smith Phil Carter John Mosley Bernie Adell Tim Koegel Blair Kiel Passing Tim Koegel Blair Kiel Pass Receiving Dean Mastak John Sweeney Mike Boushka Greg Bell Bernie Adell John Mosley Bernie Adell John Sweeney Mike Boushka Greg Bell Bernie Adell John Mosley Blair Kiel Passing Dean Mastak John Sweeney Mike Boushka Greg Bell Bernie Adell John Mosley Tony Hunter	5 Art. 0 10 17 Art. 20 8 10 4 3 4 5 5 1 1 Art. 0 10 4 3 4 5 5 1 1 Art. 0 17	10 Comp. 4 9 9 0 0 28 36 28 36 28 36 28 36 28 17 17 12 20 0 0 0 0 0 0 0 0 0 7 7	0 21 28 Int. 0 0 No. 3 2 2 2 2 2 2 1 1 1 No. 9 2 2 2 2 2 2 1 1 1 1 0 0 0 0 0 0 0 0 0 0	2 2 3 3 4 1 1 1 1 1 1 1 1 1 1 1 1 1 1 1 1 1	Т 43 Т Т		2 1 3 4 1 2 1 3 4 4 Long 26 6 6 3 2 1 2 2 6 1 2 2 6 2 6 3 2 6 2 6 3 2 6 2 6 3 2 6 2 6 4 2 4 2 4 1 7 1 1 5 1 5 1 5 1 5 1 5 1 5 1 5 1
Aaron Roberts Bryan Clark John Leister Passing John Leister Bryan Clark Pass Receiving Terty Hawkins Daryl Turner Otis Grant Alan Kimichik Aaron Roberts Ted Jones Darrin McCelland Punting Ralf Mojsiejenko Rushing Greg Bell John Sweeney Chris Smith Phil Carter John Mosley Bernie Adell Tony Hunter Mark Brooks Tim Koegel Blair Kiel Pass Receiving Dean Mazztak John Mosley Tony Keeney Mike Boushka Greg Bell Blair Kiel Pass Receiving Dean Mazztak John Mosley Tony Hunter Mark Brooks	5 Art. 0 10 17 Art. 20 8 10 4 3 4 5 5 1 1 Art. 0 10 4 3 4 5 5 1 1 Art. 0 17	10 Comp. 4 9 9 0 0 28 36 28 36 28 36 28 36 28 17 17 12 20 0 0 0 0 0 0 0 0 0 7 7	0 21 28 Int. 0 0 No. 3 2 2 2 2 2 2 2 2 2 2 2 2 2 2 2 2 2 2	2 2 -3 -18 Yards 41 161 Yards 25 53 33 521 8 Yds. 388 Yds. 388 Nete 165 565 53 33 35 521 8 Yds. 388 17 17 12 18 18 Yds. 388 10 10 11 10 11 10 11 10 10 10	Т 43 Т Т		2 1 3 4 1 1 2 1 2 1 3 3 4 2 6 3 3 2 6 6 3 3 2 6 6 3 3 2 6 6 3 2 4 4 9 9 1 3 2 6 3 3 2 6 6 3 5 1 1 1 1 1 1 5 5 1 1 5 7 9 9 6 6 8 8 4 5 3 0 1 2 0 1 1 1 1 1 1 1 5 1 5 9 9 6 6 8 8 1 4 4 5 3 0 1 2 0 1 1 0 1 1 0 1 1 0 1 1 0 1 1 0 1 1 0 1 1 0 1 1 0 1 1 0 1 1 0 1 1 0 1 1 0 1 1 0 1
Aaron Roberts Bryan Clark John Leister Passing John Leister Bryan Clark Pass Receiving Terty Hawkins Daryl Turner Otis Grant Alan Kimichik Aaron Roberts Ted Jones Darrin McCelland Punting Ralf Mojsiejenko Rushing Greg Bell John Sweeney Chris Smith Phil Carter John Mosley Bernie Adell Tony Hunter Mark Brooks Tim Koegel Blair Kiel Pass Receiving Dean Mazztak John Mosley Ten Koegel Blair Kiel Pass Receiving Dean Mazztak John Mosley Tony Hunter Mike Boushka Greg Bell Bernie Adell John Mosley Tony Hunter Pasting	5 Art. 0 10 17 Art. 20 8 10 4 3 4 5 5 1 1 Art. 0 10 4 3 4 5 5 1 1 Art. 0 17	10 Comp. 4 9 9 0 0 28 36 28 36 28 36 28 36 28 17 17 12 20 0 0 0 0 0 0 0 0 0 7 7	0 21 28 Int. 0 0 No. 3 2 2 2 2 2 2 2 2 2 2 2 2 2 2 2 2 2 2	2 2 -3 -18 Yards 41 161 Yards 25 53 33 521 8 Yds. 388 Yds. 388 Nete 165 565 53 33 35 521 8 Yds. 388 17 17 12 18 18 Yds. 388 10 10 11 10 11 10 11 10 10 10	Т 43 Т Т		2 1 3 4 1 1 2 1 2 1 3 3 4 2 6 3 3 2 6 6 3 3 2 6 6 3 3 2 6 6 3 2 4 4 9 9 1 3 2 6 3 3 2 6 6 3 5 1 1 1 1 1 1 5 5 1 1 5 7 9 9 6 6 8 8 4 5 3 0 1 2 0 1 1 1 1 1 1 1 5 1 5 9 9 6 6 8 8 1 4 4 5 3 0 1 2 0 1 1 0 1 1 0 1 1 0 1 1 0 1 1 0 1 1 0 1 1 0 1 1 0 1 1 0 1 1 0 1 1 0 1 1 0 1 1 0 1
Aaron Roberts Bryan Clark John Leister Passing John Leister Bryan Clark Pass Receiving Terty Hawkins Daryl Turner Otis Grant Alan Kimichik Aaron Roberts Ted Jones Darrin McCelland Punting Ralf Mojsiejenko Rushing Greg Bell John Sweeney Chris Smith Phil Carter John Mosley Bernie Adell Tony Hunter Mark Brooks Tim Koegel Blair Kiel Pass Receiving Dean Mazztak John Mosley Tony Keeney Mike Boushka Greg Bell Blair Kiel Pass Receiving Dean Mazztak John Mosley Tony Hunter Mark Brooks	5 Art. 0 10 17 Art. 20 8 10 4 3 4 5 5 1 1 Art. 0 10 4 3 4 5 5 1 1 Art. 0 17	10 Comp. 4 9 9 0 0 28 36 28 36 28 36 28 36 28 17 17 12 20 0 0 0 0 0 0 0 0 0 7 7	0 21 28 Int. 0 0 No. 3 2 2 2 2 2 2 2 2 2 2 2 2 2 2 2 2 2 2	2 2 -3 -18 Yards 41 161 Yards 25 53 33 521 8 Yds. 388 Yds. 388 Nete 165 565 53 33 35 521 8 Yds. 388 17 17 12 18 18 Yds. 388 10 10 11 10 11 10 11 10 10 10	Т 43 Т Т		2 1 3 4 1 1 2 1 2 1 3 3 4 2 6 3 3 2 6 6 3 3 2 6 6 3 3 2 6 6 3 2 4 4 9 9 1 3 2 6 3 3 2 6 6 3 5 1 1 1 1 1 1 5 5 1 1 5 7 9 9 6 6 8 8 4 5 3 0 1 2 0 1 1 1 1 1 1 1 5 1 5 9 9 6 6 8 8 1 4 4 5 3 0 1 2 0 1 1 0 1 1 0 1 1 0 1 1 0 1 1 0 1 1 0 1 1 0 1 1 0 1 1 0 1 1 0 1 1 0 1 1 0 1 1 0 1

## Florida State

## Bowden's Oktoberfest No Picnic

#### By JOHN GATES

The greatest day in the 28-year coaching career of Bobby Bowden just might have been Gerry Faust's worst.

"To me, personally, this is the biggest win I'll ever have," said Bowden, Florida State's quotable head coach with the down-home, Southern style. "Having wanted to coach all my life, you can imagine what respect I have for a place that produced the likes of Knute Rockne — and a tailback named Ronald Reagan.

"This one puts us up there with the best of them."

The Seminoles' 19-13 victory in Notre Dame Stadium — on the heels of Florida State's 36-27 win at Ohio State the previous Saturday — without question marked the high point of their '81 campaign. They would finish out their Oktoberfest schedule—as Bowden liked to call it — by dropping four of their last six games.

But for Faust, the preseason anticipation continued to turn into midseason frustration as the Irish fell to 2-3.


"We're getting better," he asserted, "but it's hard to be optimistic. I just never dreamed we'd be two and three at this point.

"First, though, I've got to keep myself up. It's been hard for me. I'm just not used to losing."

Faust's Irish had hoped they could move the ball against a Florida State defense that had given up 458 passing yards to Ohio State and 464 rushing yards to Nebraska. And everything went according to form early as Dave Duerson brought back the opening kickoff 36 yards, Notre Dame quickly moved to the Florida State 26 and Harry Oliver bounced a 43-yard field goal off the top of the left upright.

"That was the first time I thought about the luck of the Irish," said Bowden.

But that was as offensive as Notre Dame's attack would get in the first 30 minutes. Despite 72 rushing yards from Greg Bell, five of Notre Dame's seven first-half possessions ended in Blair Kiel punts. The only other serious threat fizzled when a fourth-down Tim Koegel pass from the Seminole 27 fell incomplete.



The Seminoles managed to keep one step ahead of the Irish nearly all afternoon. Dave Duerson nearly gets his hands on this aerial headed for Florida State wide receiver Tony Johnson.

Meanwhile, Notre Dame's defense was gearing up for an expected aerial barrage from Florida State quarterback Rick Stockstill, who had thrown 25 completions for 299 yards against Ohio State. Stockstill wasted little time, throwing on his first four plays and including 10 passes among the 13 plays he ran in the initial quarter. Only firsthalf interceptions by Mark Zavagnin and Chris Brown deep in Irish territory saved Notre Dame. But it finally took a 25-yard Mike Rendina field goal with 3:16 left in the half to knot the score at three apiece.

"We came out dry so many times there, for a while I felt like a baseball coach whose team left 15 runners on base," Bowden cracked.

All that changed in the second half as Florida State's well-conceived game plan came to fruition.

After the Irish edged ahead 6-3 on another Oliver three-pointer following a Mark Zavagnin interception, the Seminoles went to work. They did it by completely changing their offensive philosophy after lulling the Irish to sleep with their short passing game.

"I didn't think we could start out by sustaining drives on the ground," maintained Bowden. "So we threw a lot early and we had their linemen thinking pass, pass, pass. Their front four lost some of its discipline because of the pass rush, and that's when we went to our running game."


After gaining only six rushing yards in the opening quarter, Florida State came back with 244 in the final three. Stockstill, after throwing 20 first-half passes, threw seven in the last two periods. And tailback Ricky Williams accounted for 101 second-half rushing yards on his own to set the tone for the Seminole strategy reversal.

"Early in the game, their linemen were coming hard on the passes and ignoring the run," noted Stockstill. "So we started running the draw and they were running past it."

Irish defensive end Kevin Griffith had his own version: "We just didn't control the line of scrimmage after the half. We didn't have the same amount of pressure on the quarterback as we had in the first half."

Once Oliver's field goal gave Notre Dame the early second-half advantage, Florida State began to make its running game go. The Seminoles needed less than three minutes and only six plays to go 80 yards and take the lead for good. Williams did most of the damage himself by ripping off runs of 20 and 33 yards.

Bowden's crew came right back for a field goal on its next possession, as only a procedure penalty with the ball on the one kept Florida State out of touch-



Irish wingback Tony Hunter searches for an opening in the Florida State line as Seminole end Jarvis Coursey attempts the tackle.

down range. A key first down during that march came about, thanks to a 14-yard dipsy-doodle pass from running back Cedric Jones to Stockstill.

The Seminoles missed yet another opportunity to put points on the board a few minutes later when a Rendina field-goal try from 34 yards went wide right after the Irish had fumbled on their own 22. Then it was Notre Dame's turn to put on an impressive drive.

The 80-yard Irish march got off the ground quickly, when a Kiel pass for Mike Boushka drew a penalty flag and a 32-yard interference call against the visitors.

"That was the second time I thought about the luck of the Irish," quipped Bowden.

With Kiel throwing and Bell and backup wingback John Mosley running and catching, Notre Dame traveled to within a yard of paydirt — where Bell accounted for the six points and a 13-13 deadlock.

"Midway through the third quarter I thought we had them," said Seminole defensive tackle Gary Futch. "But they seemed to regain the momentum after Mike (Rendina) missed the field goal and we got called for interference. They seemed to come alive again after that, and I think we knew we were in for a dogfight."

Florida State's ensuing possession ended in a Rohn Stark punt that went out of bounds on the Notre Dame five — and that poor field position ended up the Irish downfall. Working from perilously close to their own goal line, the Irish managed one first down on a Larry Moriarty 18-yard burst — before a James Harris interception of a Kiel pass set the Seminoles up on Notre Dame's 31.

"The pass was thrown in the flat underneath the coverage," said Harris. "The quarterback looked me right in the eye, so I was a little surprised he still threw it."

In any event, the Seminoles needed only five plays to reach the end zone with fullback Mike Whiting grabbing a five-yard toss from Stockstill for the score, his second of the day.

The Notre Dame faithful retained some hope when Rendina missed the extra point to leave the Irish only six points away. But three possessions with both Kiel and Koegel trying their hand under center — didn't advance the Irish past their own 45. The two quarterbacks managed only 41 combined passing yards on five completions in 18 attempts, with two interceptions.

"A team of our caliber shouldn't be going one-for-14 on third-down conversions," remarked Kiel. "Their defensive backs did a great job of containment, but we shouldn't have that many breakdowns in key situations."


As frustrated as anyone was Irish senior captain Bob Crable, despite his 19 tackles — "We would knock them out for two plays and then we would let up and they would blow by us on third down. We just had too many mental breakdowns.


"I guess I understand this, but I just never expected it. It's all like a dream . . . a nightmare. We're not used to it. I keep waiting to wake up." Notre Dame's injury situation — with a lengthy list of starters missing from the game — didn't help. But Faust didn't want to alibi: "We knew going in that we were in pretty bad shape physically. We just hoped to get through it."

Instead, it was the Seminoles who got through the afternoon to become only the third team since 1943 to emerge victorious in their first visit to Notre Dame Stadium.


"This Oktoberfest ain't so bad, yet," said Bowden, referring to his October slate of opponents that included — in addition to Notre Dame — Ohio State, Pitt and LSU, all of them on the road.

"This is the greatest thing that's happened to me. I never believed we'd be where we are (4-1). I figured we'd be 2-3 at best. I expected to be feeling pretty bad by this time."





The Irish spent much of the afternoon trying to pressure Seminole quarterback Rick Stockstill, with Bob Crable (left) and Tim Marshall each taking his turn.



Fullback Michael Whiting finds the going extremely tough on this particular foray as better than half the Irish defense gets involved.

Notre Dame303713Scoring SummaryFirst QuarterTime FSU NEND—Harry Oliver 43 FGDrive: 33 yards in nine plays followingopening kickoff; Elapsed Time: 3:38; BigPlays: Tim Koegel pass to Greg Bell for13 yards, Bell run for three yards onfourth down.Second QuarterFS—Mike Rendina 25 FG3:16Dive: 37 yards in eight plays followingNotre Dame punt; Elapsed Time: 3:49;Big Plays: Mike Whiting runs for 21 and13:48A for three plays followingMark Zavagnin interception of FloridaState pas; Elapsed Time: 0:57.FS—Mike Whiting 17 pass from Rick StockstillNotre Dame kickoff; Elapsed Time: 0:247;Dive: 80 yards in six plays followingNotre Dame kickoff; Elapsed Time: 2:47;Big Plays: Rick Williams run for 33yards, Mike Whiting run for 20 yards.FS—Mike Rendina 23 FGDive: 63 yards in nine plays followingNotre Dame punt; Elapsed Time: 4:15;Big Plays: Rickoff; Elapsed Time: 4:22;Big Plays: Rickoff; Elapsed Time: 4:247;Big Plays: Rickoff; Elapsed Time: 4:15;Big Plays: Rickoff; Elapsed Time: 4:15;Big Plays: Ricko
ND—Harry Oliver 43 FG       11:02       0         Drive: 33 yards in nine plays following       0       13         Plays: Tim Kocgel pass to Greg Bell for       13 yards, Bell run for three yards on       13         fourth down.       10       3:16       3       0         Second Quarter       3:16       3:16       3       0         FS—Mike Rendina 23 FG       3:16       3       0         Drive: 57 yards in eight plays following       Notre Dame punt: Elapsed Time: 3:49;       8       6         Drive: 57 yards in eight plays following       13:48       3       6         Drive: 73 FG       13:48       4       6         Drive: 70 regreat in three plays following       13:48       6         Drive: One yard in three plays following       11:01       10       6         Mike Whiting 17 pass from Rick Stockstill 11:01       10       6         Mike Rendina kick)       Drive: 80 yards in six plays following       5:23       13       6         Drive: 80 yards in nine plays following       Notre Dame punt: Elapsed Time: 0:27.47;       13       13       13         FS—Mike Rendina 23 FG       5:23       13       6       Drive: 63 yards in nine plays following       12:31       6         Drive: 80
FS-Mike Rendina 25 FG       3:16       3       C         Drive: 37 yards in eight plays following       Notre Dame punt: Elapsed Time: 3:49;       Big Plays: Mike Whiting runs for 21 and       13 yards.         Third Quarter       13:48       3       6         ND-Harry Oliver 23 FG       13:48       3       6         Drive: One yard in three plays following       Mark Zavagnin interception of Florida       5         State pass; Elapsed Time: 0:57.       FS       Mike Whiting 17 pass from Rick Stockstill       11:01       10       6         (Mike Rendina kick)       Drive: 80 yards in six plays following       Notre Dame kickoff; Elapsed Time: 2:47;       Big Plays: Ricky Williams run for 33       yards, Mike Whiting run for 20 yards.         FS-Mike Rendina 23 FG       5:23       13       6         Drive: 63 yards in nine plays following       5:23       13       6         Drive: 63 yards in 11 plays following       missed field-goal attempt by Florida       5:23       13       13         Fourth Quarter       ND-Greg Bell 1 run       14:57       13       13         Rike Whiting 5 pass from Rick Stockstill       7:41       19       13         (kick failed)       Drive: 31 yards in five plays following       7:41       19       13         (kick failed)
ND—Harry Oliver 23 FG       13:48       3       6         Drive: One yard in three plays following       Mark Zavagnin interception of Florida       5         State pass; Elapsed Time: 0:57.       FS—Mike Whiting 17 pass from Rick Stockstill 11:01       10       6         (Mike Rendina kick)       Drive: 80 yards in six plays following       10       6         Notre Dame kickoff; Elapsed Time: 2:47;       Big Plays: Ricky Williams run for 33       yards, Mike Whiting run for 20 yards.         FS—Mike Rendina 23 FG       5:23       13       6         Drive: 63 yards in nine plays following       5:23       13       6         Drive: 63 yards in nine plays following       Notre Dame punt; Elapsed Time: 4:15;       Big Plays: Greg Allen run for 30 yards.         Fourth Quarter       13       13       13         ND—Greg Bell 1 run       14:57       13       13         (Harry Oliver kick)       Drive: 80 yards in 11 plays following       missed field-goal attempt by Florida         State: Elapsed Time: 4:22; Big Plays:       Blair Kiel pass to Greg Bell for 12 yards.       FS—Mike Whiting 5 pass from Rick Stockstill       7:41       19       13         (kick failed)       Drive: 31 yards in five plays following       Time: 2:04; Big Plays:       Rick yWilliams run for 15 yards.       A-39,075
Note: B0 yards in six plays following Note: B0 yards in six plays following Jame Kickoff; Elapsed Time: 2:47; Big Plays: Ricky Williams run for 33 yards, Mike Whiting run for 20 yards. FS-Mike Rendina 23 FG Drive: 63 yards in nine plays following Notre Dame punt; Elapsed Time: 4:15; Big Plays: Greg Allen run for 30 yards. Fourth Quarter ND-Greg Bell 1 run (Harry Oliver kick) Drive: 80 yards in 11 plays following missed field-goal attempt by Florida State; Elapsed Time: 4:22; Big Plays: Blair Kiel pass from Rick Stockstill Drive: 31 yards in five plays following James Harris interception of Notre Dame pass; Elapsed Time: 2:04; Big Plays: Ricky Williams run for 15 yards. A-59,075 Team Statistics First Downs Ig analy 2 2 1 Rushing 13 12 Passing 4 2 Penalty 2 1 1
yards, Mike Whiting run for 20 yards.         FS-Mike Rendina 23 FG       5:23 13 6         Drive: 63 yards in nine plays following       Notre Dame punt; Elapsed Time; 4:15;         Big Plays: Greg Allen run for 30 yards.         Fourth Quarter       14:57 13 13         NDGreg Bell run       14:57 13 13         (Harry Oliver kick)       Drive: 80 yards in 11 plays following         missed field-goal attempt by Florida       State; Elapsed Time: 4:22; Big Plays:         Blair Kiel pass to Greg Bell for 12 yards.       FS-Mike Whiting 5 pass from Rick Stockstill 7:41 19 13         (kick failed)       Drive: 31 yards in five plays following         James Harris interception of Notre Dame       pass; Elapsed Time: 2:04; Big Plays:         Ricky Williams run for 15 yards.       A-59,073         Team Statistics         First Downs       19 15         Rushing       13 12         Passing       4 2         Penalty       2 -1         Rushing Attempts       43 51
ND-Greg Bell 1 run     14:57     13     13       (Harry Oliver kick)     Drive: 80 yards in 11 plays following       missed field-goal attempt by Florida       State; Elapsed Time: 4:22; Big Plays:       Blair Kiel pass to Greg Bell for 12 yards.       FS-Mike Whiting 5 pass from Rick Stockstill       7:41       19       13       (kick failed)       Drive: 31 yards in five plays following       James Harris interception of Notre Dame       pass; Elapsed Time: 2:04; Big Plays:       Ricky Williams run for 15 yards.       A-59,073       Team Statistics       First Downs     19       13     12       Passing     4       2     1       Rushing Attempts     43       Yards Rushing     21
Biair Kiel pass to Greg Bell for 12 yards. FS-Mike Whiting 5 pass from Rick Stockstill 7:41 19 13 (kick failed) Drive: 31 yards in five plays following James Harris interception of Notre Dame pass; Elapsed Time: 2:04; Big Plays: Ricky Williams run for 15 yards. A-59,075 Team Statistics FSU ND First Downs 19 15 Rushing 13 12 Passing 4 2 Penalty 2 1 Rushing Attempts 43 51 Yards Rushing 2722 229
A59,075         Team Statistics           First Downs         FSU         ND           First Downs         19         15           Rushing         13         12           Passing         4         2           Penalty         2         1           Rushing Attempts         43         51
FSU         ND           First Downs         19         15           Rushing         13         12           Passing         4         2           Penalty         2         1           Rushing Attempts         43         51
Passing     4     2       Penalty     2     1       Rushing Attempts     43     51       Yards Rushing     272     229
Rushing Attempts 43 51 Yards Rushing 272 229
Yards Lost Rushing         22         11           Net Yards Rushing         250         218           Net Yards Passing         114         38
Passes Attempted 28 19 Passes Completed 12 6
Had Intercepted 3 2 Total Offensive Plays 71 70 Total Nuclei 1
Total Net Yards         364         256           Average Gain Per Play         5.1         3.7           Fumbles: Number—Lost         2-0         4-1
Penalties: Number—Yards 5-69 8-72 Interceptions: Number—Yards 2-6 3-27
Number of Punts—Yards 6-293 8-343 Average Per Punt 48.8 42.8
Punt Returns: Number—Yards 5-27 5-22 Kickoff Returns: Number—Yards 3-59 5-06
Individual Statistics FSU
Rushing Att. Gain Lost Net TD Long Ricky Williams 15 135 0 135 0 33
Mike Whiting         15         72         1         71         0         21           Greg Allen         7         54         0         54         0         30           Rohn Stark         1         10         0         10         0         10
Rick Stockstill 5 1 21 -20 0 1 Passing Att. Comp. Int. Yards TD Long
Rick Stockstill         27         11         3         100         2         19           Cedric Jones         1         1         0         14         0         14
Pass ReceivingNo.YardsTDLongMike Whiting544212Phil Williams228019
Dennis McKinnon 2 11 0 6
Rick Stockstill         1         14         0         14           Zeke Mowatt         1         9         0         9           Ricky Williams         1         8         0         8
Notre Dame
Greg Bell 25 121 1 120 1 23
John Sweeney 5 29 0 29 0 12 Larry Moriany 3 23 0 23 0 18
Mark Brooks 1 12 0 12 0 12 Blair Kiel 4 9 0 9 0 6
Iony Hunter         2         1         0         1         0         1           Tim Koegel         2         0         10         -10         0         0
Passing         Att. Comp. Int.         Yards         TD         Long           Tim Koegel         9         3         1         24         0         13           Blair Kiel         9         2         1         17         0         12
John Mosley 1 1 0 -3 0 -3
Pass Receiving         No.         Yards         TD         Long           Greg Bell         2         25         0         13           John Mosley         1         9         0         9           Tony Hunter         1         5         0         5           Barnie Adult         1         5         0         5
John Mosley         1         9         0         9           Tony Hunter         1         5         0         5           Bernie Adell         1         2         0         2
Blair Kiel 1 -3 0 -3

USC

## **Everything But a Win**

#### By JOHN HEISLER

For the fourth time in five games, the scoreboard put the bad news up in lights for Irish football fans to see.

Yes, Notre Dame had lost again, this time 14-7 to USC thanks to a Trojan touchdown with less than five minutes to go in the game.

Yes, the Irish now stood 2-4 — not exactly where Gerry Faust had hoped they would be.

But, for a variety of reasons, it was a whole new Faust who came off the Notre Dame Stadium turf with his hopes renewed. The shaken, dishevelled Faust who had faced the media after Michigan, Purdue and Florida State had given way to a Faust who was mustering as much pride as he could in defeat.

"Today our team came of age," he noted, with looks of confidence and self-assurance replacing those of pain and anguish that accompanied the previous three losses.


"We're going to be okay. This may not have been a win today but it was the best football we've played all year. We executed very well. I can't ask them to play any better than they did."

After a half season of having lots of little things go wrong, consider the things that finally went right for Faust and his team against the Trojans:


• Notre Dame found some consistency at quarterback where sophomore Blair Kiel started and went the distance. He completed 12 of 23 attempts for 115 yards. "It helped my confidence all the way around knowing I was going to play the whole game," said Kiel. "It made me feel good to be able to go out and set my own tempo."

• Faust and his staff junked the idea of playing gifted junior Tony Hunter at wingback after a five-week experiment. This time — mainly because of injuries to pass-catchers Mike Boushka and Dave Condeni — he opened at split end and made five catches for 76 yards. "Tony looked like the Hunter of old catching the ball out there, didn't he?" asked Faust.

• The Irish finally came into a game with a clean bill of health. Five regulars — guard Randy Ellis, tailback Phil Carter, cornerback John Krimm, linebacker Joe Rudzinski and tight end Dean Masztak — who sat out the Flor-



Phil Carter responded with his best performance of his '81 campaign against USC, ripping off 161 yards and winning his personal duel with eventual Heisman Trophy winner Marcus Allen.



USC's Marcus Allen didn't gain an easy yard all afternoon in his visit to Notre Dame Stadium. Though he led the Trojans with 147 yards and scored the first USC touchdown—that effort marked his lowest single-game yardage total during the regular season.

ida State game all came back to start against USC.

• Notre Dame suffered through no interceptions and only one lost fumble, that with 11 seconds to go. The only penalty called against the Irish was taken deliberately and was refused by USC.

• The Irish held their own in the trenches against the mammoth USC offensive and defensive lines. The total yardage figures showed 312 yards for Notre Dame and 264 for the Trojans.

• Notre Dame allowed only 46 passing yards, its best effort of the season in the pass defense department. Eventual Heisman Trophy winner Marcus Allen, though he gained 147 yards, had his lowest single-game output of the '81 campaign. "He's a great athlete but we did a good job against him," said Faust.

• Notre Dame's Phil Carter matched Allen yard for yard and finished with 161 of his own. "I've never played against a player who is so quick," said USC linebacker Neil Hope.

To put it simply, the entire afternoon was encouraging — to Faust, to his players and to the Irish fans. A 2-4 record somehow was easier for everyone to stomach with the notion that at least Faust's team finally was headed in the right direction. That feeling had been absent the first three times the Irish came up on the short end of the score.

Notre Dame's defense was masterful in a first half that ended with no scoring. Both times the Trojans penetrated Irish territory Faust's crew came through with critical third-down plays.

Midway through the first quarter after USC had driven from its own 20 to the Notre Dame 28 — USC coach John Robinson faced a third-and-13 call. But Mike Larkin zipped through the protection untouched and zapped Trojan quarterback John Mazur for a 14-yard loss.

The next time USC had the ball it moved 43 yards to the Irish 37 where it confronted a third-and-two situation. This time Tony Belden trapped Allen for a four-yard loss. Both big plays for the Irish knocked USC out of field-goal range and forced punts instead.

The Trojans made a big play of their own on Notre Dame's first possession when freshman Jack Del Rio sacked Kiel for a 13-yard loss after the Irish had advanced to the USC 35. The only other threat produced a missed 20-yard field goal by Harry Oliver after Notre Dame had traveled to the USC two, thanks mostly to 37 rushing yards by Carter.

Robinson after the game described it as "a heavyweight fight that wouldn't be decided until the 12th or 13th round." His Trojans recorded the first knockdown midway through the third period with a potent left-right-left combination.

First, Mazur scrambled for 24 yards. Then, fullback Todd Spencer slipped through the middle for 27 yards. Finally, Allen skittered around the right side for 14 yards and six points.

But the Irish wasted little time coming off the canvas. They took the kickoff and needed eight plays to traverse the length of the field to tie the game, Carter carrying the final five yards after personally accounting for 31 others on the march.


That left the fourth period for the two teams to slug it out toe-to-toe. The Irish missed a chance to go ahead on points on the third play of the quarter when Oliver missed another three-point opportunity, this time from 24 yards.

But USC finally pressed the Irish to the ropes when a David Pryor punt was downed on Notre Dame's three-yard line. Four plays later, after Kiel was forced to punt from his own end zone, the Trojans took over on the Irish 44. Allen got 21 yards on the first play and Spencer surprised the Irish again, one play later, by countering up the middle for 26 yards and the deciding score.

"The last thing I said in the huddle was, 'Watch the fullback on the trap,'" said Irish linebacker Bob Crable. "They shouldn't have gotten an inch with the defense we were in. But it was one little breakdown — that's the way it has been all year."

"We don't give Spencer the football more than once a month," said Robinson. "But when people really focus on Allen like Notre Dame did, you have to do something."

Though less than five minutes remained, the Irish weren't yet down for



Fullback Todd Spencer makes the play of the game, eluding Stacey Toran and one of his own blockers en route to the game-winning touchdown with five minutes remaining in the contest.

the count. A Joe Howard 56-yard kickoff return immediately put them in enemy territory, but Carter couldn't negotiate the necessary yardage on fourth-and-one from the USC 33.

"It was the right call," said Robinson. "It just didn't work."

"And all we needed was three or four inches," said a frustrated Phil Pozderac, shaking his head after the game.

Kiel gave it one more shot in the final minute and completed three passes to push his teammates to the Trojan 26. But the football slipped out of his grasp as he lay pinned on the ground after scrambling for a yard, and Chip Banks recovered with 11 seconds remaining.

The Monday morning quarterbacks thought longingly of the two short field goals that went wide. Both combined wouldn't have won the football game, but they certainly could have changed the Irish strategy in the final period.

"The first one I just missed," said Oliver. "And I should have waited on the second one. The snap was a little high and the ball wasn't quite in position when I kicked it."

But it wasn't a day for long faces in the Irish dressing quarters.

"I feel like we've improved 200 percent over what we've been doing," suggested offensive guard Mike Shiner. "We came off the ball today like we never have before. I think they (the Trojans) knew they were in for a dogfight from the first play."

Crable echoed his teammate's thoughts:

"We've improved so much over the year that it makes it hurt that much more to lose. We played our guts out and just didn't come out on top."

"Give credit to USC's defense," added Kiel. "They stopped us and didn't let us do the things we wanted to in the fourth quarter. I can't fault anybody. It was just two great football teams out there. I don't think we ever let up or lost any momentum. We just didn't win it."

Robinson agreed with Kiel's assessment of his defense.

"Our defense gives up a lot but it's hard to score on. We absorb and absorb and absorb. We get wounded a lot, but we usually hold on."

He also had a word of encouragement for the rookie coach on the other sideline:

"Things aren't going very well for Gerry Faust right now, but he'll get things going. There was something about the look in his eye after the game that impressed the heck out of me."

Faust had to have a pint of blood drained Sunday from his previouslyinjured knee, thanks to a sideline collision Saturday with USC linebacker Chip Banks. "We were both on the ground, and we looked at each other and asked each other if we were okay," laughed the Irish head coach a day later.

Faust wasted little time bouncing back to his feet that afternoon — and neither did his football team.

USC		0	0	7	7		1 <u>4</u> 7
Notre Dame	Scorin	ng Sum		,			<u>-</u>
Third Quarter SC—Marcus Allen 14 ( (Steve Jordan kir Drive: 69 yards Notre Dame pu Big Plays: Todd	run :k)	-		wing 2:29;	Time 7:36	SC 7	ND 0
John Mazur run John Mazur run ND—Phil Carter 5 rur (Harry Oliver kin Drive: 80 yards USC kickoff; E Plays: Blair Kiel 13 yards, Larry M	tor 24 (k) in eig	ht play	s follo 4:25	wing ; Big	3:11	7	7
Fourth Quarter SC-Todd Spencer 26	nın	,			4:52	14	7
(Steve Jordan ki Drive: 45 yards Notre Dame pu Big Plays: Marcu Δ-59,075	in the	ree play apsed T n run f	s follo ime: : or 21 y	wing 42.; ards.			
	Tea	m Stati	stics	so			ND
First Downs Rushing				10	5		19 11
Passing Penalty Rushing Attempts Yards Rushing Net Yards Rushing Net Yards Rushing Net Yards Passing Passes Attempted Passes Completed				4 26 40 211 40 14	3 5 5 5 5 5 5 5 5 5 5 5 5 5 5 5 5 5 5 5		6 2 49 218 21 197 115 23 12
Had Intercepted Total Offensive Plays				5			0 72 312
Total Net Yards Average Gain Per P. Fumbles: Number—L Penalties: Number—I Interceptions: Number Number of Punts—Yi Average Per Punt Punt Returns: Numbe	r—12 ards :r—Y2	ırds		264 4. 3-3 0-( 8-29 37. 4-1	5 1 5 0 7 1 9	7	4.3 1-1 0-0 0-0 7-281 40.1 1-4
Kickoff Returns: Nurr	ber	Yards dual St	arieria	2-4	5		3-95
	Att.	USC Gain			ict T	D	Long
Rushing Marcus Allen Todd Spencer John Mazur Passing	Att. 33 7 5 Att.	Comp.	19 0 27	1-	47 74 -3	1 1 0	22 27 24 Long
John Mazur Pass Receiving Marcus Allen Jeff Simmons Malcolm Moore Todd Spencer	14	7	0 No. 4 1 1	Yar	46 ds T 12 20 11 3	0 0 0 0 0 0 0 0	20 Long 11 20 11 3
Punting Dave Pryor All Returns Joey Browner John Kamana Todd Spencer Fred Crutcher	Pun 3— 1—	36			is. Av 97 37 Inte		Long 42 oted
Field Goals Harry Oliver All Returns	Att. 32 5 3 8 1 Att. 23 Pur No	Yds.	Loss 1 1 1 1 1 1 1 1 1 1 1 1 1 1 1 1 1 1	1 Ya: 1 Ya: 1 Ya: 1 Ya: 1 Ya: 7 2	61 18 14 4 0 rds T 15 76 29 7 3 ds. Av 81 40 att. Ma 2 Into	).1 de 0	Long 15 13 8 11 0 Long 19 14 4 3 Long 48 Long 0 0 pted (ds.
Dave Duerson Greg Bell Joe Howard	1	- <b>4</b>		-39 -56			

## Navy

# A Whole New Arsenal

### By JOHN LEWANDOWSKI

"I just don't want our kids to get down. I don't want our coaches to get down. If you learn from a loss like that, you can make these kinds of games worthwhile."

> - Gerry Faust following Notre Dame's 25-7 loss to Michigan

"Florida State is an excellent football team. I was really impressed with their team speed. They've got skilled athletes with great speed in key positions."

- Gerry Faust following Notre Dame's 19-13 loss to Florida State

Gerry Faust may have had only five college games under his belt, but the 46-year-old Notre Dame head coach proved to be a quick learner.

It didn't take him long to find out that losing wasn't to his liking. He also discovered firsthand that the trend in collegiate football is toward total team speed.

With those ideas in mind, Faust and his Irish unleashed a handful of top secret offensive weapons against the U.S. Naval Academy. And Bob Crable, Notre Dame's secretary of defense, led the Irish stop troops in keeping the Middie artillery under wraps all afternoon.


The '81 season had been billed as the year of new looks for the Irish a new coach, a new revamped offense and new blue jerseys. But Navy received a few more surprises than it bargained for in its 38-0 loss to Notre Dame.


First, freshman speed demon Joe Howard made a surprise start at split end and ran circles around the Middie secondary. He caught five passes for 115 yards.

Then, Tony Hunter played tight end, his third position in three games, as if the spot had been created just for him.

Finally, Greg Bell resurfaced in the lineup at wingback.

And the man who enjoyed the new faces in different places the most was quarterback Blair Kiel. He took advantage of the new situation by putting on his best passing performance of his young collegiate career.





Freshman Joe Howard wasted little time once he earned his opportunity to play wide receiver for the Irish. He made five grabs for 115 yards and one score and notched another touchdown on an end-around play.

Kiel, who performed admirably in a close loss to Southern California the previous week, threw for two touchdowns in a 13-of-25 passing effort and ran for another score to key the victory. No one appreciated the lineup changes more than the Columbus, Ind., native.

"Tony (Hunter) can help you anywhere and a talent like Joe Howard should be used somewhere," said Kiel.

Although it was the offense that stole the headlines, it was the Irish defense that set the tone of the game early. Following the opening kickoff, the Middie offense netted just five yards in three plays. The defense gave the offense excellent field position as Bumper Schiro got a hand on Steve Fehr's punt, and the Irish took possession at the Navy 45.

Notre Dame didn't waste any time showcasing its new split end. On the first play from scrimmage, Kiel hit Howard on a square-out good for 34 yards and a first down at the Middie 11. Howard's natural abilities were quite evident on the play, as he beat Elliot Reagans to the corner and then had ample time to come back for the underthrown ball. Following a Phil Carter run that advanced the ball to the seven, Kiel scrambled to the one on a determined run, bulling for the goal line, after being flushed out of the pocket. On the next play, Kiel called his own number and the Irish were out in front and never looked back.

Just six minutes later, the Irish reached paydirt again. This time, Howard showed that he knew not only how to catch the ball but also how to run it, too. Kiel threw a crunching block at the corner as the Clinton, Md., flash motored around right end for 13 yards and the score.

"It worked exactly as it had in practice," explained the exhausted neophyte receiver. "It always seemed that just one guy would come through. I wasn't sure whether to cut inside him or not—he stopped when I stopped, and then I just beat him to the corner. I didn't see Kiel's block but I heard it was a good one. All I saw was bodies flying."

Notre Dame's physical strength proved one of the keys to the game. Navy, which saw its record fall to 5-3, certainly had the bruises to prove it after a physical and injury-marred con"I think we just got overpowered again," explained Navy coach George Welsh whose squad suffered its 18th straight setback at the hands of the Irish. "Notre Dame is just too good for us."

test.

The mismatch continued on the first Irish possession of the second quarter. Notre Dame put together an impressive 83-yard scoring drive that was magnificently orchestrated by Kiel. The gutsy sophomore signal caller was fiveof-six throwing the football in the drive including two fine tosses to Hunter.

On a third-down play from the Irish 19, Kiel drilled the ball down the middle to Hunter who was sandwiched between three defenders. The 35-yard completion put the Irish back in business at the Navy 46. When it appeared the offense had bogged down, it was again the Kiel-to-Hunter combo that did it. On a fourth-and-two call at the Middie 27, Kiel executed a beautiful play-action pass as he lofted the ball over a linebacker to Hunter who took it in midstride and carried it the distance.

The Fighting Irish notched one more score to increase their halftime advan-



Quarterback Blair Kiel looks for help from blockers Mark Brooks and Greg Bell as he surveys the scene downfield against the Midshipmen. Kiel scored once himself and threw for 225 yards and two other scores in his best outing as a collegian.

tage to 28-0. The scoring drive took just one play and it consumed 11 seconds. Following a Middle punt, Kiel reared back and hit Howard at the 18. He eluded two tacklers and skipped into the end zone for 52 yards and his second touchdown of the afternoon.

Meanwhile, Notre Dame's defense kept the Navy offense at bay. The Middies registered just one first down while mustering only 15 yards on the ground before intermission.

Crable, who recorded 14 tackles, knew the team was ready.

"I think last week (Southern Cal) was a tremendous letdown," he said. "We played so well, but not well enough to win. We seemed flat before this game, but we held a team meeting and got our heads screwed on straight. This team just had something to prove to itself.'

It was the punishing Notre Dame defense that got the ball back in the second half. Linebacker Mark Zavagnin blasted through the line five minutes into the second half and forced quarterback Marco Pagnanelli to cough up the ball on the option-and Joe Rudzinski pounced on the loose ball at the Navy 23.

The Middie defense held and the Irish settled for a 37-yard field goal by Harry Oliver, extending the Notre Dame lead to 31-0.


The Irish closed out the scoring with 9:30 to play when Tim Koegel capped off a 40-yard drive by hitting Larry Moriarty with a 20-yard swing pass over the middle.

Kiel finished the afternoon with 225 yards passing while directing the Notre Dame offense to 442 yards, a total yardage figure that would rank as its best of the year. The Irish defense surrendered a meager 123 yards (also a season best), including just 36 yards on the ground.

"We didn't specifically intend to pass as much as we did," explained Kiel. "We just decided to take advantage of what Navy gave us. Fortunately, the pass routes we used were effective ones. A lot of credit has to go to the receivers and the offensive line. They gave me a lot of time to throw and our receivers came back on a few floaters."

Navy received plenty of tricks on a brilliant Halloween afternoon, but there were no treats for the men from Annapolis. For Irish fans, though, the biggest treat was 5-9, 165-pound freshman Joe Howard who masqueraded as a split end.

His was a name for Irish fans to remember.



Jon Autry makes life difficult for Navy quarterback Marco Pagnanelli.

Navy ۵ 0 Λ Notre Dame 14 14 7 38 Scoring Summary First Quarter ND—Blair Kiel 1 run (Harry Oliver kick) Drive: 45 yards, in four plays following Navy punt; Elapsed Time: 1:44; Big Plays: Blair Kiel pass to Joe Howard for 24 words Time NA ND 11:30 0 ND—Joe Howard 13 run (Harry Oliver kick) Drive: 53 yards in seven plays following Navy punt; Elapsed Time: 3:12; Big Plays: Blat: Kiel pass to Tony Hunter for 4:48 0 14 18 yards. Second Quarter ND-Tony Hunter 27 pass from Blair Kiel (Harry Oliver kick) Drive: 83 yards in 11 plays following Navy punt; Elapsed Time: 5:06; Big Plays: Blair Kiel pass to Tony Hunter for 25 wards. 9:02 0 21 Plays: Blar Kiel pass to 4 only Hunter for 35 yards.
 –Joe Howard 52 pass from Blair Kiel (Harry Oliver kick)
 Drive: 52 yards in one play following Navy punt; Elapsed Time: :11. ND-3:17 0 28 Third Quarter ND—Harry Oliver 37 FG Drive: Three yards in three plays follow-ing Joe Rudzinski recovery of Navy fum-ble: Elapsed Time: 1:29. 0 31 9:29 Fourth Quarter ND-Larty Moriarty 20 pass from Tim Koegel 8:45 (Harty Oliver kick) Drive: 40 yards in seven plays following Navy punt; Elapsed Time: 2:38. A-59,075 0 38 Team Statistics NA ND First Downs 21 11 Rushing Passing Penalty Rushing Attempts Yards Rushing Yards Lost Rushing 81 210 45 36 87 18 10 55 123 17 193 249 27 15 0 73 442 6.1 3-1 8-59 Net Yards Rushing Net Yards Passing Passes Attempted Passes Completed Had Intercepted Total Offensive Plays Total Net Yards Average Gain Per Play Fumbles: Number-Lost Penalties: Number-Yards 3-40 0-0 4-158 39.5 3-10 1-30 Interceptions: Number-Yards Number of Punts-Yards 323 11 Average Per Punt Punt Returns: Number—Yards Kickoff Returns: Number—Yards 29.3 1-7 3-49 Individual Statistics Navy Gain Lost Long Rushing Eddie Meyers Nap McCallum Richard Clouse Att. Net TD 42 21 39 21 18 4 2 2 2 9 3 0 00000000 10 52 2 32 Tim Jackson Tom Tarquinio Marco Pagnanelli 12 28 5 -22 Passing Marco Pagnanelli Tom Tarquinio Att. Comp. 14 9 Int. Yards TD Long 22 000 83 4 0 000 1 4 leff Korn ō Jeit Korn Pass Receiving Eddie Meyets Greg Papajohn Chris Yelder Troy Mitchell Nap McCallum Tim Jackson Andy Skehan Richard Clouse No. 2 Yards 11 TD 0 0 0 0 0 0 0 Long 11 22 6 22 17 14 17 14 6 4 2 0 0 Notre Dame Rushing Gain 55 38 27 Att. Lost Net TD Long 15 Phil Carter 11 0 Phil Carter Mark Brooks Chris Smith Rodney Morris Greg Bell John Sweeney Blair Vial 55 38 27 20 16 000000 0 0 22 10 10 8 7 8 5 0 0 0 15 0 20 16 14 22 5 0 14 7 5 0 John Sweeney Blair Kiel Bernie Adell Scott Grooms John Mosley Joe Howard 1 0 0 0 1 20 -2 13 13 13 Comp. 13 2 Passing Blair Kiel Int. 0 0 Long 52 20 Yards TD Att. 23 225 24 2 Tim Koegel Pass Receiving Long 52 35 No. Yards TD Joe Howard Tony Hunter Phil Carter Larry Moriarty Greg Bell John Sweeney Pete Buchanan 115 82 12 20 9 7 4

1

## Georgia Tech

## Not Just a Regular Joe

#### By MICHAEL KEANE

It was almost ironic that, in the final home game of the careers of the Notre Dame seniors, a freshman made the big play which lifted the Irish out of their first-quarter lethargy and led them to a 35-3 victory over Georgia Tech.

For the second straight Saturday, Joe Howard became the most talked-about Notre Dame football player as he caught only two passes for 154 yards and two touchdowns.

Howard's accomplishments were hardly the only story of the game. This Georgia Tech contest was a hallmark for several reasons.

First, it was the last scheduled meeting between Notre Dame and the Yellow Jackets, thereby putting at least a temporary halt to a rivalry begun in 1922.

Also, this marked the last home game for the Irish seniors.


Then there was the added dimension of revenge for the 3-3 tie brought by a 1-7 Georgia Tech squad upon a 7-0 and top-ranked Notre Dame team in 1980.

Thoughts of the previous year's game might have been running through the minds of the Notre Dame players as the Irish found themselves trailing the Yellow Jackets 3-0 and faced with a second down and 13 yards to go with less than two minutes remaining on the first-quarter clock. The visitors had controlled the line of scrimmage on defense, allowing only 11 yards on two possessions.

It was then that first-year Irish coach Gerry Faust took a gamble of sorts and called for a play-action bomb to the speedy Howard. The play worked to perfection as Howard took the ball in from quarterback Blair Kiel at the Irish 46 and maintained his 15-yard advantage over the Georgia Tech secondary until he had completed the 96-yard play, a Notre Dame completion record.

The way things had gone earlier in the season for the Irish, such an unorthodox call might have gone astray and drawn some second-guessing. Kiel never questioned the play.

"I thought it was a darn good call," related the sophomore. "The logical play would have been to go up the middle, but we worked all week on iso-



Georgia Tech's Stu Rogers searches in vain for a receiver as Notre Dame's Mark Zavagnin holds on for the kill.

lating Howard deep and he just turned on some extra jets to catch it."

"I wasn't worried about anyone behind me," Howard commented about the play. "We ran an isolation play, and I guess they were looking for a run."

Although the Irish had broken through, the rout was not yet on. Georgia Tech's defense held for the next three series — although Notre Dame's Harry Oliver did miss a 25yard field-goal attempt.

Again, it took Howard and Kiel to shake things up as the sophomore quarterback, who finished seven-of-18 for 189 yards and two scores, found Howard along the right sideline for a 58yard touchdown and a 14-3 Notre Dame lead, an advantage the Irish held at halftime.

Part of the reason for the success of the two long pass plays may not have had to do with Notre Dame's execution, but rather with Georgia Tech's lack of personnel in the secondary.

"We played without our top two free safeties today, but you have to play with the people who are available," stated Tech coach Bill Curry after the game.

The Irish widened their advantage with their first possession of the second half, as they took the opening kickoff and drove 80 yards in eight plays, with sophomore wingback John Mosley scoring on a 20-yard reverse. Notre Dame used a reverse three times in the drive, with Greg Bell first going 41 yards and then Howard going eight yards for an apparent score a few plays later.


That second one was nullified when tackle Phil Pozderac was caught clipping, but the 6-9, 270-pound senior atoned for his mistake on the Mosley run as he and Kiel threw key blocks. "The coaches are kidding about moving me to guard," laughed Kiel about the block.

While the Irish offense was using the big play to be effective, the defense was consistently shutting down the Tech attack by adjusting to its short passing game which kept Notre Dame off balance early in the game.

Faust declared, "They gave us problems defensively. I was very impressed with their offensive and defensive strategies. It simply took us time to make the adjustments."


Curry concurred with his counterpart: "We tried to establish the run but we didn't do very well. We also didn't execute the screens too well. What success we did enjoy was shut off when their linebackers came up tighter on our backs."

The defense did come up with its own big play on the first play of the



# Anatomy of a Touchdown

Notre Dame's second touchdown against Georgia Tech comes on this 58-yard strike from Blair Kiel to Joe Howard late in the second period. The Irish freshman from Clinton, Md. (1) times his leap while battling for position with a Tech defender, (2) watches the football drop into his arms, (3) turns away from safety Ken Escoe and (4) heads for the Irish end zone.



final quarter, when Irish linebacker Bob Crable intercepted a Stu Rogers pass and returned it 33 yards to the Tech 26. From there senior Tim Koegel, who had started four of the first five games, engineered a six-play drive which ended when he hit Mosley for a 14-yard touchdown, making the score 28-3.

Faust then worked to get as many seniors into the game as he could, a mission he accomplished.

Three seniors stood out on the next Irish possession as Koegel, who went six-of-seven for 64 yards, hit tight end Ron Mishler and split end Tim Tripp for big gains. The completion to Tripp marked off the final 10 yards of a 52yard touchdown drive. For Mishler and Tripp, the receptions represented respective milestones in their Notre Dame careers, Mishler's catch qualifying as the first of his career and Tripp's the first for a touchdown in his four years at Notre Dame.

The last score came with 10:43 remaining in the contest, and the rest of the game featured wholesale substitutions for the Irish as all the senior walk-ons played.

"They work hard every day during the week and get no recognition on Saturdays, so it's great that we were able to get everyone on the team involved," commented Crable.

The day was also special for Crable. The 6-2 middle linebacker finished the day with 13 tackles, leaving him three shy of Bob Golic's career record. The Cincinnati native had his second career interception, as well, and he left the field to a rousing standing ovation from the student body.

It seemed Crable was one of the few players who did not set a record during the game. Besides the Howard reception record, Georgia Tech freshman tailback Robert Lavette tied a Tech record for most receptions in a game and set a record for a Notre Dame opponent by grabbing 14 passes for 58 yards.

The victory raised Notre Dame's record to 4-4, the first time the Irish had been at the .500 level since the fourth week of the year. The game also marked the second straight week the Irish had thoroughly defeated an opponent on the scoreboard, and the win kept Notre Dame's bowl hopes alive.

"I think right now our biggest goal is to get to a bowl game. But the only way we are going to do that is to win the rest of our games," declared Crable. Curry commented, "I'm not on the

Curry commented, "I'm not on the selection committees but based on what we've seen the last few weeks, Notre Dame certainly would qualify."

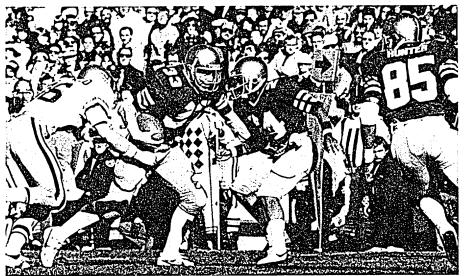
Faust, remembering how far-reaching predictions hurt his team early in the year, stayed away from making bowl projections and concentrated on his team's play: "We're very pleased with our progress. We've been improving each week on the field. We feel like we can score anywhere on the field, which helps us immensely."

Inevitably, the conversation turned back to the two-week-old saga of Joe Howard. His coach reflected on the dimensions the freshman added to the Irish offense. "When you have a man at wideout like Joe Howard, he's a threat for six on every play. When they double cover him, it opens up our other receivers."

Howard seemed anything but bewildered by his most recent accomplishments.

"I feel great these last two weeks. It's like I'm back in high school. I have a lot of confidence now and it's picking up in every game."

And so it was that a little child led them. . . .



Junior fullback John Sweeney bulls straight ahead against the Yellow Jackets as Joe Howard and Tony Hunter look for a way to help.

							_1
Georgia Tech Notre Dame		3	0 7	0 7	0 14	35	
	Scoring S	umm	ary				
First Quarter GT-Ron Rice 39 FG Drive: 51 yard opening kickoff	ls in 11 p f: Elapsed	olays Time	follow : 4:22	10: ing	me G 38	T N 3	1D 0
ND-Joe Howard 96 (Harry Oliver k Drive: 93 yard Georgia Tech 1	pass from I ick) s in two p punt: Elaps	blair l blays sed T	Kiel follow ime: :	1: ing 51.	42	3	7
Second Quarter ND—Joe Howard 58 (Harry Oliver k Drive: 54 yard: Georgia Tech p	ick) s in three j	plays	follow	ing	08	3	14
Third Quarter ND-John Mosley 20 (Harry Oliver k Drive: 80 yard second-half kic Big Plays: Greg	ick) s in eight j koff; Elaps	plays ed Ti or 41	follow me: 3: yards	11: ring :24;	36	3	21
Fourth Quarter ND—John Mosley 14 (Harry Olivet k Drive: 26 yards Crable intercep	ick) in six play:	folle	wing	ВоЪ	29	3	28
Elapsed Time: ND-Tim Tripp 10 p (Harry Oliver & Drive: 53 yard Dave Duerson Tech pass; Elap Tim Koegel pa	sass from T ick) intercepti sed Time: 4	piays on o 1:00;	f Geo Big Pl	ring rgia ays:	43	3	35
yards. A—59.075	<b>-</b>						
	Team S	tatist	ics	<b>CT</b>			
First Downs Rushing Passing Penalty Rushing Attempts Yards Rushing Yards Lost Rushing Net Yards Rushing				GT 9 4 3 2 31 66 25 41		2	D 16 8 7 1 394 20 84
Net Yards Passing Passes Attempted Passes Completed Had Intercepted				134 35 20 3 66			53 25 13 14
Total Offensive Plays Total Net Yards Average Gain Per Fumbles: Number- Penalties: Number- Interceptions: Numb Number of Punts-Y	Play Lost Yards oer—Yards		1	175 2.7 4-0 5-60 1-0 0-434	•	4 ( 8- 3- 6-2	37 5.5 1-1 -96 -48 -68
Average Per Punt Punt Returns: Numb Kickoff Returns: Num	er-Yards	J.		43.4 5-13 5-119		5.	1.6 52 0-0
Kickon Ketunis: Nu	Individua			<i>J-119</i>			
	Georgi	-					
Rushing	-		Lost	Net	TD	La	ng
Robert Lavette Eddie Fortier Ronny Cone Matt Bryant Ken Whisenhunt	10 7 5 1 1	39 15 5 3 0	1 3 1 0 1	38 12 4 3 1	0 0 0 0	-	16 6 4 3 -1
Stu Rogers Passing Stu Rogers Ken Whisenhunt	7 Att. Col 33 2	4 mp. 19 1	19 Int. 3 0	15 Yards 102 32	0 TD 0 0		2 ng 18 32
Pass Receiving Robert Lavette Glenn Etheridge Jeff Keisler Darrell Norton Ken Whisenhunt			No. 14 2 1 1	Yards 50 23 7 32 22	TD 0 0 0 0	Lo	10 18 32 22
Rushing Phil Carter Greg Bell John Sweeney Dave Swoboda John Mosley Larry Moriarty Steve Hilbert	17 2 4 1 1 2	57 41 26 21 20 16 12	Lost 7 0 0 0 0 0 0	Net 50 41 26 21 20 16 12	TD 0 0 0 1 0	La	ng 18 41 12 20 16 8
Bernie Adell Chris Smith Blair Kiel Passing Blair Kiel	18	3 1 7 mp. 7 6	1 11 Int. 1	2 0 4 Yards 189	0 0 TD 2	Lo	3 1 6 90
Tim Koegel Pass Receiving Phil Carter Joe Howard Tony Hunter Ron Mishler John Sweeney John Mosley Tim Tripp Pete Buchanan	.7	6	0 No. 3 2 2 1 1 1 1 1	64 Yards 9 154 17 25 15 14 10 6	2 TD 0 2 0 0 0 1 1	La	25 ng 11 96 11 25 15 14 10 6
Mark Brooks			1	3	0		3

## Air Force

# Fending Off the Falcons

#### By BILL MARQUARD A dogfight.

How else could one describe a tighter-than-expected battle between the Falcons of Air Force and the blue and gold barons of Notre Dame?

"I sure don't feel like we were just in a 35-7 ballgame," sighed Irish Coach Gerry Faust in the aftermath of the contest. "That was an exciting game too exciting."

Could this be an example of Faust building up a less-than-formidable Irish opponent after soundly defeating it on the football field?

Hardly, when one realizes the final score was a far cry from the scant 14-7 advantage the Irish enjoyed with less than 14 minutes left in the game.

Hardly, when one realizes the Air Force mounted a persistent 16-play, 80-yard drive to snap the 11-quarter string of consecutive frames without allowing a touchdown which the Irish had fashioned over the last three games.


Hardly, when one realizes the Falcons shut down Notre Dame's long passing attack, particularly the Blair Kiel-to-Joe Howard combination, and allowed a long pass of only 26 yards all afternoon.

"They were really prepared for us. We couldn't get anything deep," remarked starting quarterback Kiel, who completed five of 13 passes for 66 yards despite spending 48 hours in the hospital with a severe virus the week before the game.

On the other side of the tunnel, Air Force coach Ken Hatfield didn't feel well, but for a different reason. "I'm just sick about that final score. I think we played better than to come up with that."

The Irish jumped to an early advantage in the game on the strength of two Phil Carter scoring runs in the first half, the second two-touchdown day of the junior tailback's career. The first capped a 59-yard drive on Notre Dame's second possession, highlighted by a 31-yard Blair Kiel dash around right end. The two backfield mates accounted for all of the Irish real estate on the five-play trip.

Carter then fashioned a five-play, 19-yard drive of his own in the waning minutes of the first half following an Air Force fumble. But the Irish grew




Bob Crable's third tackle against the Air Force enabled him to become Notre Dame's all-time leading career tackler. He surpassed the previous mark of 479 held by linebacker Bob Golic and set between the 1975 and '78 season with the Irish.


content with their two-touchdown halftime cushion and mounted little offensive threat coming out of the locker room.

"At halftime, we talked about how close it was," recounted Air Force quarterback Ed Antoine who came off the bench to direct the Falcons' lone scoring march. "We felt we could come back. We made some changes in our blocking assignments and things started clicking."

Whether the Irish were lulled mentally or physically by the thin Colorado atmosphere, the Falcons began an infantry attack on their own 20-yard line with 5:47 remaining in the third quarter and didn't stop until fullback John Kershner broke from the grasp of Irish linebacker Bob Crable and scuttled nine



Phil Carter's 156-yard, two-touchdown effort versus the Falcons put Notre Dame's first two scores of the game on the scoreboard. Here he fights his way through a maze of potential enemy tacklers (top) and finally breaks free to the far sideline (bottom).



yards into the end zone.

"I gave him a good shot, but I just didn't grab him and put him down," explained Crable, who had an otherwise memorable game in setting Notre Dame's career tackle record. "We drifted or floated a little too much on defense — Air Force is a good team."

"During that long drive I was really sucking air," said defensive end Tony Belden after catching his breath in the lockerroom. "I got the wind knocked out of me once and kept going, but when it happened a second time I had to come out just to catch my breath."

"Our offensive line came back into the huddle and said their defense was dogging it," related Antoine. "We sensed they were tiring and took advantage of it."

But the Falcons took a tad too much of an advantage, for the Irish suddenly found their second wind and exploded for three fourth-quarter touchdowns, their highest single-stanza outburst of the season.

Gerry Faust: 'Air Force did an excellent job of preparing for us. . . . But when the chips were down we came through.'


Tim Koegel, spelling a worn-out Kiel, directed the Irish 71 yards in four plays for a Greg Bell touchdown and another 14-point Notre Dame advantage.

"I'm a little tired," offered Kiel after the game. "I think they took me out of the game at a good time — I certainly wasn't going to complain."

And when the Falcons' secondchance scoring effort stalled on the Irish 40, Notre Dame decided to put a lock on the scoreboard for the balance of the game. Koegel directed his troops down the field for a five-yard Larry Moriarty touchdown run, and freshman quarterback Ken Karcher had the easiest job of all, handing off to classmates Chris Smith and then Mark Brooks to engineer a two-play, 32-yard scoring march.

"They came ready to play, on offense and defense," said Carter, who topped the 100-yard plateau for the third time this season and eighth in his career with 156 yards. "They were obviously prepared for us, especially our

33



Phil Carter, Greg Bell and John Sweeney celebrate in the end zone as the Irish win their third straight, a 35-7 triumph thanks to a late Irish rally.

passing game. But our running game worked pretty well, so we didn't have to rely on the pass."

Ironically, both teams' air attacks yielded to their ground counterparts, the Irish gaining 276 yards on the ground and only 110 in the air, while the Falcons ground out 166 rushing yards and only earned 61 through the air. And when it came to the trenches, Notre Dame discovered two outstanding rookie performers in Joe Bars and Mike Gann.


"I think all of the freshmen played well," offered defensive end Kevin Griffith. "Especially when they weren't prepared to play such a major role."

Bars got the nod at linebacker when

second-stringer Rick Naylor (a starting lineup replacement for Joe Rudzinski who had recurring shoulder problems and did not make the trip) went down with a bruised thigh in the first half. Gann was summoned by the Irish coaches when Griffith took a shot to the knee and was rested for precautionary measures.

"Air Force did an excellent job of preparing for us," remarked Faust after his Irish had climbed above the .500 mark again with their third straight win. "They had a week off and had won two straight games—those were big things we knew we'd have to cope with.

"But when the chips were down we came through."



It was just another work day at the ballpark for Notre Dame All-America linebacker Bob Crable — but the career tackling mark made it all worthwhile for the Cincinnati, Ohio, product.

Air Force		7	7	0	21		35 7
First Quarter ND—Phil Carter (Harry Olive Drive: 59 ya Force punt:	4 run er kick)	g Sum plays fo Time:		g Air Big	Time 9:11	AF 0	NI
Plays: Blair Second Quarter ND—Phil Carter (Harry Olive Drive: 19 ya Johnson rec	Kiel run fo 2 run er kick) rds in five j overy of A	or 31 ya plays fo	irds. Ilowin	g Joe	4:43	0	14
Elapsed Tin Fourth Quarter AF—John Kershn (Sean Pavlic Drive: 80 y Notre Dame	er 9 run h kick)			1	3:55	7	14
Notre Dami Big Plays: E. for 18 yards ND—Greg Bell 1 (Harry Olive Drive: 71 y Air Force k	a Antoine j 7 run	p255 to .	MIKCI	сиру 1	2:07	7	2
Big Plays: P ND—Larry Moria (Harry Olive	hil Carter i ny 5 run er kick)	un for	43 ya	rds.	3:33	7	21
Drive: 62 y: Air Force lo Time: 4:35; to Tony Hu: ND-Mark Brook (Harry Olive Drive: 32 ya	s 12 run				:47	7	3:
(Harry Olive Drive: 32 ya Force punt; Chris Smith Λ-36,700	Elapsed Tir run for 20	ne: :29 yards.	; Big F	lays:			
	Tean	n Statis	tics	ND			A
First Downs Rushing Penalty Rushing Attempts Yards Kushing Yards Kushing Net Yards Rushin Net Yards Rushin Net Yards Passing Passes Attempte Passes Attempte Had Intercepted Total Net Yards Average Gain P Fumbles: Numbe Interceptions: Numbe Interceptions: Numbe Interceptions: Numbe Interceptions: Numbe Interceptions: Numbe Interceptions: Numbe Interceptions: Numbe Interceptions: Numbe	g ed ays er Play Lost r-Yards mber-Yar -Yards nt			18 12 6 295 19 276 117 8 1 63 386 6.13 3.1 7-55 1-0 6-230 38.3 3-31		: - 7-	1: 50 200 34 160 61 18 0 222 3.07 2-2 4-20 1-0 -230 32.9 2-0
Kickoff Returns: N				2-57			0-0
Rushing John Kershner Charlie Heath Ed Antoine Karl Grant Marty Louthan Mike Kirby Jim Miller C. I. Dixon Punting Jeff Kubiak Passing Marty Louthan	Att. 13 11 6 10 13 1 1 1 1 Att. C 13	ir Force Gain 63 49 16 316 38 3 0 0 0	Lost 0 6 1 15 0 12 0 No. 7 Int. 1	2 —1 ( Yds 230 Yard 41	3 3 3 4 5 6 7 7 7 7 7 7 7 7 7 7 7 7 7		ong 21 10 12 12 12 12 12 12 12 12 12 12 12 12 12
Ed Antoine Jim Miller Pass Receiving Fred Cianciola Mike Kirby Karl Grant Charlie Heath	4	20	0 0 No. 2 2 1 1	20 ( Yard 20 20	) ( 5 TI 5 ( 5 (	5	18 0 0 15 18 4 2
Rushing Phil Carter Blair Kiel Greg Bell Larry Moriarty Joe Howard John Sweeney Chris Smith Mark Brooks Passing Blair Kiel Tim Koegel Pass Receiving Greg Bell Tony Hunter Joe Howard Phil Carter Punting Blair Kiel	Att. 27 3 6 4 1 3 1 1	re Dam Gain 160 422 30 15 0 16 20 12 20 12 5 3	Lost 4 0 12 0 0 0 Int. 1 0 No. 3 2 1 2 No. 6	Net 156 47 27 15 16 20 12 Yards 49 45 15 15 15 15 15 15 15 15 15 15 15 15 15		2 1 1 1 1 1 1 1 1 1 1 1 1 1	ong 43 31 17 72 20 12 00 26 19 26 19 26 19 26 15 2 00 51

### Penn State

## **Close to an Irish Classic**

#### By KELLY SULLIVAN

The 10th week of the 1981 season saw Notre Dame preparing for yet another of the country's best teams in Penn State — the fifth Irish opponent ranked among the Top 20. It also pitted Gerry Faust against Joe Paterno, one of the most well-known and most successful coaches in the college game. That might have been a disturbing thought to some coaches, but not Notre Dame's optimistic head man.


"Anytime you get the opportunity to go up against a giant like Joe Paterno, it's a real honor," he told reporters that week. "I consider it a thrill just to be able to stand on the same field with him."

There were other reasons Faust was wearing a smile. His team was riding a three-game winning streak that put its record over the .500 mark for the first time since the LSU game. The offense had compiled some impressive statistics in recent outings. And, despite a 5-4 record, bowl scouts still had eyes on the Irish.

Yet the Notre Dame players were concerned about more than bowl invitations. They were concerned about respectability. Yes, they had beaten Navy, Georgia Tech and Air Force on consecutive Saturdays. "But we really wanted to beat Penn State badly," recalled fullback John Sweeney. "We wanted to show people that our last three wins weren't flukes, and that we could play with a good team."

Notre Dame's bid for a fourth straight win failed. However, their bid for respectability did not. The game was as close as the 24-21 final indicated.

"It was a classic," offered Paterno. "Yeah, it was a heck of a game for



Sophomore Jon Williams showed plenty of savvy while filling in for the banged-up Curt Warner at tailback for Penn State. His 192 rushing yards were major factors in the come-from-behind 21-17 Nittany Lion victory at Beaver Stadium. spectators but a heartbreaker for coaches," remarked Faust, who saw his squad drop its fourth game by seven or fewer points. "I'd sure like to be on the other side of those close ones for a change."

Coming up short again understandably upset the Irish coach. But neither Faust nor the more than 84,000 fans who jammed Beaver Stadium that afternoon could have been disappointed with what they saw. They got offense and plenty of it—right from the start.

Penn State took the opening kickoff and, thanks to a couple of big plays, went up 7-0 only 40 seconds into the game. The Irish returned the favor on their first series. Quarterback Blair Kiel completed a 40-yard throw to Joe Howard down to the two. Phil Carter took it in from there.

But, while Notre Dame sputtered for a time, the Nittany Lions rolled on, building a 10-point advantage in the second quarter. It mattered little to Penn State that top rusher Curt Warner was sidelined with an injury. His backup, Jon Williams, enjoyed a banner day; he gained 192 yards, the highest totaled by any back against the Irish all season.

However, Notre Dame came to life, and a seesaw battle ensued. Tackle Tim Marshall recovered a Penn State fumble that set up a Kiel-to-Tony Hunter score right before halftime. Linebacker Bob Crable intercepted a Penn State pass that set up a Kiel-to-John Sweeney strike right after the half. The Irish gained control of both the scoreboard and the momentum.

And they threatened to put things out of reach for Penn State, driving to the Lions' four-yard line with about 10 minutes remaining.

But from there, things quickly turned sour for Notre Dame. Faust's troops couldn't punch the ball over in three tries, and on fourth down, they passed up what looked like a sure three points.

"A field goal would've just set it up for a tie," explained Faust. "We're not out there to tie, we're out there to win. We only had a half yard to go—when you're that close, you've got to go out there for the win."

However, the Irish got nowhere on their next play. Penn State put on a tremendous stand that stopped Greg Bell cold and swung momentum back in the Nittany Lions' direction.

They intercepted a Kiel pass on Notre Dame's next possession. "It wasn't the smartest play on my part," admitted Kiel. The turnover marred an otherwise fine showing; he threw for 183 yards and a pair of touchdowns that day. "I tried to lob the ball to Phil (Carter) and I never should have."

And then, Williams' best efforts came at the worst time for Notre Dame. He brought the Lions down the field, gaining a total of 46 yards on three plays early in the drive. They quickly moved the ball into the end zone and took the lead for good.


"We didn't play very well at all on that last drive," admitted Crable. "In fact, we played lousy. And I don't know why."

Joe Paterno had a guess. "Our kids thought Notre Dame might have gotten a little tired on that drive. But that's what football games are all about. Two teams are in there slugging it out, and when one gets some momentum, they go with it."


The Irish were forced to go home with a 5-5 record—and forced to wait another week before discovering if their bid for a winning season would be successful.

Faust, who'd seen measurable improvement in his team since its last defeat, admitted that this was one of his toughest losses.

But, without hesitation, he added, "They're all tough."



Irish freshman Joe Howard battles Nittany Lion senior cornerback Paul Lankford for the football as Penn State's Harry Hamilton alertly views the action.



Joe Howard gets the Irish attack off with a bang as he hauls in this 40-yard strike from Blair Kiel on Notre Dame's second offensive play. Howard found a seam between Paul Lankford (12) and safety Mark Robinson (32) and took the football down to the Penn State one.

				-			
Notre Dame		7	7	7	0	_	1
Penn State		14	3	0	7	2	
	oring	Summa	ŋ		····	БС	ND
First Quarter					Time 14:19	r5 7	ND 0
PS—Jon William 4 run (Brian Franco kick)					,	•	
Drive: 43 yards in opening kickoff; El Plays: Jon William Harry Hamilton k	two	plays for a large	ollowi :41: E	ng Big			
Plays: Jon William	is ru	n for 3	9 yar	ds,			
yards.	ICKOI	r return	101	30			
ND—Phil Carter I run					12:45	7	7
(Harry Oliver kick) Drive: 60 yards in Time: 1:28; Big Pl Joe Howard for 40	ı fou	r plays;	Elaps	ed			
Time: 1:28; Big Pl	ays: I	Blair Kie	l pass	to			
PS-10dd Diackledge I f	un	•			:20	14	7
(Brian Franco kick)	ciph	r nlavs f	ollow	ing			
Drive: 12 yards in Joe Kraus recovery	of N	oure Da	me fu	m٠			
ble; Elapsed Time:	3:35	•					
Second Quarter							_
PS-Brian Franco 27 FG	n 12	plays f	ollow	ing	3:44	17	7
Drive: 84 yards in Notre Dame punt:	Elar	osed Tin	1e: 5:	08;			
Big Plays' Lodd Bl	20 810			ICE			
ND-Tony Hunter 17 pa	iss fro	m Blair	Kiel		:23	17	14
Garrity for 22 yard ND—Tony Hunter 17 pa (Harry Oliver kick) Drive: 39 yards ir Tim Marshall recov ble: Elapsed Time: Kial page to John S	five	blavs f	ollow	ing			
Tim Marshall recov	ery of	Penn S	tate fu	m-			
ble; Elapsed Time: Kiel pass to John S	1:29	); Big Pl	ays: B 5 vard	lair İs.			
		.,	,				
Third Quarter ND—John Sweeney 4 pa	ss fro	m Blair I	Kiel		12:55	17	21
(Harry Oliver kick)							
Drive: Five yards i Bob Crable interc	n two	o plays i n of Pe	nn St	ing			1
Drive: Five yards i Bob Crable interc pass and 27-yard r	etum	; Elaps	ed Tir	ne:			
:40.							
Fourth Quarter							
PS—Todd Blackledge 1 (Brian Franco kick)	run )				3:48	24	21
Drive: 82 vards in	n nin	e plays	follow	ing			
Greg Gattuso ir Dame pass; Elapse	iterce	ption of	of No	otre			
A		.nc. <i>J.</i> ,,	·				
	Team	. Statisti	~				1
			-	N			PS
First Downs				1	3		16 12
Rushing Passing					7		3
Penalty Publics Attempts				;	1		1 59
Rushing Attempts Yards Rushing				1			300
Yards Lost Rushing				10	8		7 293
Net Yards Rushing Net Yards Passing				18	34		66
Passes Attempted					10 14		14
Passes Completed Had Intercepted					1		ĭ
Total Offensive Plays				29	57		73 359
Total Net Yards Average Gain Per Play	v				.4		4.9
Fumbles: Number-Los	st i			4-2	-1		2-1
Penalties: Number-Ya Interceptions: Number-	urds —Yar	ds		1-			1-0
Number of Punts-Yard				8-2	30		8-313
Average Per Punt Punt Returns: Number-	-Y21	ds		35	27		39.1 2-14
Kickoff Returns: Numb	cr—)	ards		2-	53		4-90
In	divid	lual Stat	istics				
	No	tre Dam	c		Net	TT	1000
Rushing Phil Carter	Att. 20	Gain 62	Lost 4		Net 58	TD 1	Long 15
Greg Bell	10	33	3		30	0	8
John Sweeney Larry Moriarty	4	9 7	0		9 7	0	3 7
Joe Howard	1	5	Ó		5	0	5
Blair Kiel	1	0	1	v	—1 ards	0 TD	—1 Long
Passing A Blair Kiel	Att. 1 28	Comp. 13	Int. 1	1.	183	2	38
Greg Bell Joe Howard	1	1	0		1	0	1
	1	0	0 No.	v	0 ards	0 TD	0 Long
Pass Receiving Joe Howard			4	1	102	10	40
Tony Hunter John Sweency			4		36 28	1	17 15
John Sweency Greg Bell			3 2		17	ò	16
Greg Bell Blair Kiel			1		1	0	1
		nn State					
Rushing Jon Williams	Att.	Gain	Lost		Net 192	TD 1	Long 39
Jon Williams Tom Barr	27 12	195 50	3 0		50	. 0	18
Curt Warner	4	12	0		12	02	6
Todd Blackledge	10 2	19 2	0 3		19 1	0	8 2
Tony Mumford Mike Meade	2	13	0		13	0	11
Frank Rocco Kenny Jackson	1	0 7	1		-1 7	0	-1
		Comp.	Int.	Y	ards	TD	Long
Todd Blackledge	13	6	1		66	0	22
Tom Barr	1	0	0 No.	v	0 ards	0 TD	0 Long
Pass Receiving Greg Garrity			2	ĩ	42	0	Long 22
Greg Garrity Jon Williams			2		27	0	22
Kenny Jackson Tom Barr			1		1 2	0	1 2

### —— Miami

## No Fun in the Sun

#### By KELLY SULLIVAN

There were no tears this time, as there had been after early-season losses to Michigan, Purdue and Florida State. Gerry Faust had learned to deal with defeat a little better by now.

He said he even learned from defeat. "I learned I don't like to lose." But the lesson was a painful one for him and his players.

He stood amid reporters on the floor of the Orange Bowl, where his team had just been clobbered 37-15 on national television by Miami. He had just concluded his first season at the school of his dreams with a 5-6 record, Notre Dame's first losing season in 18 years. Only four Irish coaches prior to Faust had finished a schedule with more defeats than victories.

"I sure don't want to go down in history that way," he admitted. "There haven't been many tougher years for me as a coach than this."

Few expected the 1981 schedule to be easy on the man from Moeller, but a 5-6 record? "I don't think anyone thought this was possible," said All-America linebacker Bob Crable. "We had almost everyone back from last year. When you have everyone back you're supposed to improve, but we didn't do a very good job at that."

"I was 5-5 during my sophomore year in high school," remembered quarterback Blair Kiel. "But I can't ever recall having a losing season."

"This really hurts because it was supposed to be a good year this year. We were supposed to go out and win it all."


Miami coach Howard Schnellenberger said the stage was set for something "classical" to happen. For his players, on NCAA probation and banned from postseason play, the Notre Dame game was their substitute bowl, their chance to vindicate a 32-14 drubbing by the Irish the previous year in South Bend, and a chance to show the country that the Hurricane football team had arrived. They accomplished all of the above.

"This is the greatest day in Miami football history," claimed the coach. "I've been waiting for this for four

"I've been waiting for this for four years," shouted senior defensive end Tim Flanagan. "We finally did it."

"This wraps up four years of hard work toward respectability and national prominence for us," explained All-American safety Fred Marion. "When I first came here we couldn't even stay on the field with Notre Dame."

Miami not only stayed on the same



Jon Autry closely eyes a Jim Kelly toss to halfback Mark Rush as the Hurricanes put their running game in first gear. Autry and his teammates had little luck against Miami in the season finale at the Orange Bowl.

field, they also marched up and down it, churning out 462 yards of offense, compared to 200 for Notre Dame. They put on one of the best halves of football ever played against the Irish, rolling up a 30-6 halftime lead on three Dan Miller field goals, a pair of Jim Kelly touchdown passes, and a fouryard run by flanker Mike Rodrigue.

That scamper came on the Hurricanes' first possession, and, in response, Notre Dame's Greg Bell returned the ensuing kick-off 98 yards for a score. The extra point was missed. It was 7-6. It never got any closer.

Kelly, a junior slinger from East Brady, Pa., proceeded to tear the Irish secondary apart with his record-setting passing. He hit 17 of 25 for 264 yards (238 in the first half).


Phil Carter: 'We knew they were a good defensive team. We knew that we had to go out and execute. We didn't do it.'

"He's one of the best, if not the best, we've played," praised Notre Dame cornerback John Krimm. "His biggest asset is the way he read our coverages. He was checking off all day, and he usually made the right decision."

"Kelly puts the long pass on the money better than anybody I've seen," echoed Crable, stalwart of the defense which, on this day, gave up its most points in three seasons. "Besides, our pass coverage was no good and our pass rush was no good. What else is there?"

There was an equally disappointing performance on offense. The Irish failed to cross midfield until the second half. They scored only on Harry Oliver's 36-yard boot in the third quarter, and Dave Duerson's 88-yard interception return in the fourth.

Kiel was 10-for-25 in the air for 90 yards, 77 of them to split end Joe Howard. The sophomore quarterback also threw two interceptions, and went to the sidelines after one of them, on Notre Dame's first series. Faust sent senior Tim Koegel in to replace him.



An early bright spot for the Irish came on this 98-yard kickoff return by Greg Bell when Notre Dame received its first look at the football. The return marked the third longest in Irish annals and the best by an Irish player in 51 years. The last Notre Dame player to score on a kickoff had been Al Hunter in the '73 Sugar Bowl against Alabama.

Kiel admitted he was surprised by the move, but that unstable quarterback situation and the game itself "typified our whole season — up and down, shaky and disappointing."

Koegel failed to generate the Irish, though, and Kiel came back in. Still, nothing worked.

"We knew they were a good defensive team," said tailback Phil Carter, held to 33 yards rushing on 12 attempts. "We knew that we had to go out and execute. We didn't do it."

And the Irish were at a loss at explaining why.

"Miami was just as good as USC and Penn State and Michigan," offered linebacker Joe Rudzinski. "But we should have played better. It was real frustrating getting beat like this. This loss doesn't sit well with me."

"You can't put your finger on any one thing," Crable said. "It's just devastating to realize you're a part of the first losing team in decades. It hurts."


The seniors were forced to end their Notre Dame careers painfully. But their younger teammates insisted the wounds would heal, the Irish would recover.

"This isn't the end of Notre Dame," Rudzinski emphasized. "This was just one bad season and I know we'll be back next year. Notre Dame's out for the season, but not out forever."

"This is college football tradition at its best," added defensive end Jon Autry. "We will follow our tradition by bouncing back and being No. 1 again. This is Notre Dame."

However, the Irish won't easily forget the important lesson taught them by Michigan, Purdue, Florida State, Southern California, Penn State and finally, the Hurricanes.

"We learned that you win and lose on the football field," reminded Kiel, "and that the Notre Dame tradition can't win it for you."



Notre Dame never quite got to Hurricane quarterback Jim Kelly in time to prevent him from throwing for 238 yards in the first half. That staked Miami to a 30-6 halftime advantage and paved the way for the 37-15 final. Kevin Griffith reaches vainly for this toss.

Notre Dame		6	0	3	6	15
Miami		14	16	0	7	37
First Quarter	Scoring	Summ	ary	Time	UM	ND
UM-Mike Rodrigue 4	run			11:3		
(Dan Miller kick Drive: 80 yards	) in eisht	plays	follow	ing		
Drive: 80 yards opening kickoff; ND-Greg Bell 98 kicl	Elapsed	Time	: 3:26.		2 7	
(KICK TAILED)						6
UMMike Rodrigue 1 (Dan Miller kick	) -				5 14	6
Drive: 49 yards Ronnie Lippett	in four	plays	follow	ing		
Dame pass; Elap	sed Tim	ie: :22		/uc		
Second Quarter	~			• • •		,
UM-Dan Miller 49 Fo Drive: Five yard	s in fou	r plays	follow	14:1 ing	1 17	6
Drive: Five yard Notre Dame pur UM-Dan Miller 53 F	nt; Elap: G	sed Tin	ne: 1:2	22. 11:2	25 20	6
Drive: 27 yards Notre Dame pu UM-Rocky Belk 63 pi	in seven	plays	follow	ing		-
UM-Rocky Belk 63 p	ass from	Jim Ke	illy	7:0	9 27	6
Drive: 77 yards Notre Dame pur UM—Dan Miller 24 F	nt; Elap: G	sed Tir	ne: 2:0	06. 1:3	4 30	6
Drive: 48 yards Ronnie Lippett Dame pass;	in nine	plays	follow	ing		
Dame pass;	Elapsed	Tim	e: 3:	37.		
Third Quarter	50					
ND-Harry Oliver 36 Drive: 52 yards	in 10	plays	follow	11:2 ing	27 30	9
opening kickoff	; Elaps	ed Tin	ne: 3:	33.		
Fourth Quarter ND-Dave Duerson 8	8 interce	ption	return	6:2	21 30	15
(pass failed) UM—Keith Griffin 13				:04	1 37	15
(Dan Miller kick	:)	nlow	fallon			.,
Drive: 15 yards David Jefferson	interce	ption	of N	oure		
Dame pass; Elap A-50,681	osed 1in	1e: 1:)	1.			
	Team	Statist	ics	ND		UM
First Downs				10		23
Rushing Passing				2. 8		13 8
Penalty Rushing Attempts				0 22		2 52
Yards Rushing Yards Lost Rushing				69 16		237 54
Net Yards Rushing				53		183
Net Yards Passing Passes Attempted				147 37		279 29
Passes Completed Had Intercepted				13		18
Total Offensive Plays				59		81
Total Net Yards Average Gain Per P	lay			200 3.6		462 6.3
Fumbles: Number-L Penalties: Number-Y	ards			1 0		3
Interceptions: Numbe Number of Punts—Ya	r—Yard	s	:	1-88 8-360	·	3-21 7-288
Average Per Punt Punt Returns: Numbe				45.5		41.3
Kickoff Returns: Num				5-209		3-59 2-28
	Individu	- n				
Rushing	Att.	e Dam Gain	Lost	Net	TD	Long
Phil Carter John Sweeney	12	37 13	4	33 13	0	11 13
John Mosley Blair Kiel	1	6 10	0	6	0	6
Mark Brooks	3	2	5	5 2	Ó	2
Joe Howard Greg Bell	1 2	1 0	0 7	7	0 0	7
Passing Blair Kiel	Att. C	omp. 10	Int. 2	Yards	π	Long 16
Tim Koegel	11	3	1	90 57	0	22
Phil Carter Pass Receiving	1	0	0 No.	0 Yards	0 TD	0 Long
Joe Howard			5	77	0	22
John Mosley Phil Carter			3	40	0	15
Tony Hunter Greg Bell			1 1	13 11	0 0	13 11
		liami				
Rushing Chris Hobbs	Att. 10	Gain 60	Lost 0	Net 60	TD 0	Long 18
Keith Griffin Smokey Roan	2	65 31	17 1	48 30	1 0	13
Mark Rush	6	22	0	22	0	14
Mike Rodrigue Speedy Neal	8 6 3 3	18 13	3 0	15 13	1 0	14
Jamie Boone	1	3	0 0	3	0 0	
Rocky Belk Mark Richt Lim Kallu	1	32	0	2	0	
Jim Kelly Passing	7 Att. (	20 Comp.	33 Int.	—13 Yards	0 TD	( Long
Jim Kelly	25	17	0	264	2	63
	4	1	l No.	15 Yards	0 TD	15 Long
Mark Richt				79	· õ	- 4:
Mark Richt Pass Receiving		۰.	4	12	~	
Mark Richt Pass Receiving Larry Brodsky Mark Rush		1.	- 4	42 87	0 1	6
Mark Richt Pass Receiving Larry Brodsky Mark Rush Rocky Belk Mike Rodrigue		÷	- 4	42 87 27	1 1	63 18
Mark Richt Pass Receiving Larry Brodsky Mark Rush Rocky Belk Mike Rodrigue Speedy Neal Keith Cleveland		•.	4 2 2 1	42 87 27 8 21	1 1 0 0	20 63 18 21
Mark Richt Pass Receiving Larry Brodsky Mark Rush Rocky Belk Mike Rodrigue		·.	4 2 2 2	42 87 27 8	1 1 0	63 18

### Notes on Notre Dame

## Irish Items: Football '81

#### **By JOHN HEISLER**

• Notre Dame senior linebacker BOB CRABLE proved to be the most decorated Irish All-American in 1981. He was a first-team pick on squads chosen by the Associated Press, United Press International, the American Football Coaches Association (the Kodak team), Walter Camp, Football News and The Sporting News. Senior cornerback JOHN KRIMM was a first-team pick by The Sporting News and NEA (Newspaper Enterprise Association) and an honorable mention choice by the Associated Press. Junior strong safety **DAVE DUERSON** received third-team mention from Football News, and senior tackle PHIL POZDERAC also was an Associated Press honorable mention selection. Split end JOE HOWARD was chosen for Football News' Freshman All-America team. That publication's Sophomore All-America squad included cornerback STACEY TORAN on its first team and tailback GREG **BELL** and defensive end JON AUTRY on its second team.

• BOB CRABLE also was one of four finalists for the Lombardi Award which eventually was won by Kenneth Sims of Texas. The other two finalists were Sean Farrell of Penn State and Billy Ray Smith of Arkansas. Though Crable was invited to attend the December 10 awards banquet in Houston, he chose to stay home and attend Notre Dame's annual football banquet that same night. Notre Dame athletic director GENE CORRIGAN served as the University representative at the Lombardi affair.

• At the football banquet, sponsored for the 62nd year by the Notre Dame Club of St. Joseph Valley, **BOB CRABLE** received the Most Valuable Player award. It marked the second straight year he earned that honor from Notre Dame's National Monogram Club. PHIL POZDERAC was named the Outstanding Offensive Player, while JOHN KRIMM was honored as the Outstanding Defensive Player. All three awards were presented on the basis of voting by Irish players.

• The Notre Dame squad also elected its captains for the '82 season — and a trio of seniors will share those duties next fall. Tailback PHIL CARTER and linebacker MARK ZAVAGNIN will join DAVE DUERSON as tricaptains for Gerry Faust's second Irish team. Carter also shared that post with Crable in '81.

• JOHN KRIMM, defensive end **KEVIN GRIFFITH and MARK ZA-**VAGNIN all were honored for their academic achievements. Krimm was one of six Division I football players to receive a \$2,000 NCAA post-graduate scholarship announced January 1. He also received the scholar-athlete award from the Notre Dame Club of St. Joseph Valley. Griffith received the John H. McMullen Award, presented annually to the Notre Dame player who best exemplifies the spirit of the scholarathlete who has contributed his skill and ability both on the field and in the classroom.

• JOHN KRIMM received first-team Academic All-America honors from the College Sports Information Directors of America (CoSIDA), while KEVIN GRIFFITH was named to the second team. Krimm boasts a 3.7 grade average (out of a possible 4.0) in philosophy, while Griffith has a 3.3 in government. Both eventually plan to attend law school. Zavagnin earned honorable mention status on the NCAA District 4 Academic All-America squad — with Krimm and Griffith both receiving firstteam designation on that unit.

• Notre Dame's '81 schedule ranked

28th on the NCAA's final standing of Division I schedules, with Irish opponents compiling a .550 percentage last fall. Past and future Notre Dame opponents on that list included Penn State (1st at .679), Miami (5th at .627), Florida State (7th at .607), Pittsburgh (9th) and Georgia Tech (17th at .568). The '82 Irish schedule adds Pittsburgh (11-1), Arizona (6-5) and Oregon (2-9) — while losing LSU (3-7-1), Florida State (6-5) and Georgia Tech (1-10).

• Here is where Notre Dame ranked as a team in each statistical category: 71st in total offense (328.1 yards per game), 55th in rushing offense (180.5), 72nd in passing offense (147.6), 64th in scoring offense (21.1), 37th in total defense (293.5 yards allowed per game), 68th in rushing defense (166.3), 16th in pass defense (127.2) and 32nd in scoring defense (14.5).

• Despite the difference in records, Notre Dame's '81 team actually outtouchdowned its '80 counterpart. The Irish scored 31 touchdowns on their way to a 5-6 mark last fall after scoring only 27 six-pointers on their way to a 9-1-1 regular-season mark in 1980.

• BOB CRABLE finished his career with 521 tackles, an all-time Notre Dame record. He had 167 stops in '81, and his totals each of the last three years rank among the top four singleseason efforts in Irish annals. The Cincinnati native started 34 straight games to finish out his career — and led the Irish in tackles in 31 of those contests.

• Notre Dame finished fourth in the nation in kickoff returns with a 25.4yard average. **GREG BELL's** 28.5-yard average marked the best by a Notre Dame player in the kickoff return department in 13 years. Had he returned one more kickoff he would have qualified for the individual NCAA rankings where he would have stood third.



**Bob** Crable

John Krimm

Dave Duerson

Phil Pozderac

Greg Bell



• GREG BELL's 98-yard kickoff re-

turn against Miami marked the third

longest in Notre Dame history, the

longest by an Irish player in 51 years

and the first by an Irish player in eight

seasons. DAVE DUERSON's 88-yard

interception against the Hurricanes

stands as the fifth longest in Notre

Dame history. BLAIR KIEL's 96-yard

pass to JOE HOWARD against Georgia

Tech stands as the longest ever in Irish

on Notre Dame's career rushing list.

He heads into his senior season with

1,694 yards. TONY HUNTER ranks

fourth on the career receptions list with

78 for 1,390 yards and a 17.8-yard

average per grab. BLAIR KIEL's 73

punts last fall mark the most ever by an Irish player in a single season.

HARRY OLIVER finished his career

with 24 field goals, second behind Dave

Reeve on Notre Dame's career charts.

six fumbles during the '81 season, tying

a 40-year-old Irish team record for

least fumbles lost in a season. The Irish defense earned the distinction of hold-

ing USC Heisman Trophy winner

Marcus Allen to the lowest single-game

yardage total of his 11 regular-season outings last fall. He managed 147 yards

• Notre Dame drew 354,450 fans

to its six home games last fall. That

consistent average of 59,075 per game

ranked 24th in the nation. The 105,888

fans who watched the Irish play Michigan in Ann Arbor formed the fifth

largest crowd ever to see Notre Dame play football. The 84,175 figure at Penn

• Notre Dame's '81 schedule in-

State stands 22nd on that list.

against the Irish that day.

• Notre Dame, as a team, lost only

• PHIL CARTER now stands 13th

history.



Joe Howard



Stacey Toran

cluded four teams that played in bowl games — Michigan (Bluebonnet), USC (Fiesta), Navy (Liberty) and Penn State (Fiesta). Three other teams on the slate came close to qualifying for post-season play. Purdue owned a nifty 5-2 mark at midseason before losing its last four. Florida State would have qualified for the Peach Bowl if the Seminoles had beaten Florida in their season finale. And Miami's 9-2 mark would have earned it a bid if the Hurricanes hadn't been on NCAA probation.

• Notre Dame stood 4-2 in home games played last fall and 1-4 away from Notre Dame Stadium. That overall figure marked the first time in history the Irish ever owned a final 5-6 mark.

• BOB CRABLE was named the Associated Press Midwest Player of the Week on defense for his 13-tackle performance against Georgia Tech. PHIL CARTER was named the Amateur Athlete of the Week by ESPN and Owens-Corning for his 156-yard effort against Air Force. Notre Dame received two \$1,000 scholarships from Chevrolet in the names of BOB CRABLE and JOE HOWARD for its two '81 appearances on ABC-TV. Crable earned his against Michigan while making 20 tackles, and Howard earned his against Miami for making five receptions for 77 yards.

• DAVE DUERSON played more minutes than any other Irish player in 1981, with 345 to his credit. Next on the list were BOB CRABLE (308), STACEY TORAN (300), TOM THAYER (275), MARK FISCHER (271), MIKE SHINER (270), MARK ZAVAGNIN (270), PHIL POZDERAC (264), ROD BONE (249) and TONY



Jon Autry



Kevin Griffith

HUNTER (232).

• Fifty-three monograms were awarded to members of the 1981 Notre Dame football team:

SENIORS (16) — Tony Belden, Tom Bock, Mike Boushka, Steve Cichy, Bob Crable, Joe Gramke, Kevin Griffith, Larry Kissner, Tim Koegel, Pat Kramer, John Krimm, Dean Masztak, Ron Mishler, Harry Oliver, Phil Pozderac and John Rice.

JUNIORS (17) — Rod Bone, Pete Buchanan, Phil Carter, Bob Clasby, Dave Duerson, Randy Ellis, Mark Fischer, Tony Hunter, Mike Johnston, Larry Moriarty, John Putzstuck, Joe Rudzinski, Jack Shields, Mike Shiner, John Sweeney, Tom Thayer and Mark Zavagnin.

SOPHOMORES (11) — Jon Autry, Greg Bell, Chris Brown, Mansel Carter, Mike Kelley, Blair Kiel, Tim Marshall, Neil Maune, John Mosley, Rick Naylor and Stacey Toran.

FRESHMEN (9) — Joe Bars, Mark Brooks, Mike Gann, Mike Golic, Joe Howard, Joe Johnson, Kevin Kelly, Mike Larkin and Chris Smith.

Service awards went to graduating seniors Bernie Adell, Tom Burger, Parvez Chand, John Flood, Steve Hilbert, Keith Marrero, Mike Masini, John Murphy, Don Pawelski, Dan Stone, Dave Swoboda, Brian Whelan and Greg Williamson.

• Post-season bowl participation by Irish players included appearances by BOB CRABLE (Hula Bowl), JOHN KRIMM (East-West Shrine Game), PHIL POZDERAC (East-West Shrine Game) and JOE GRAMKE (Blue-Gray Game). Krimm and Pozderac also were drafted to play in the Olympia Gold Bowl.



**Phil Carter** 



**Tony Hunter** 



Mark Zavagnin





'82 Captains

# They'll Lead the Irish Back

#### By GARY GRASSEY

Notre Dame football players are a restless lot these days. Coming off the first losing season in 18 years of Irish football has left the team and the coaching staff feeling only one thing—the fever to get back on the field and redeem themselves.

While nobody has to remind the coaches about the lapses in concentration and intensity which plagued the Irish throughout the 1981 season, there are three new captains who are determined to communicate to the 1982 squad members that there will be no repeats of last year's problems.

Seniors Phil Carter, Dave Duerson, and Mark Zavagnin form the trio elected by their teammates to give leadership to Notre Dame football this season. Carter, a starter at tailback since his sophomore year, is a repeat selection for the captaincy. All three should rate as pre-season All-America choices.

"The main thing I do as captain is go out and lead by example," says Carter. "By going out and working hard at my position, hustling, and doing the little things—that's how I would want everyone else to do it. I think this year, it's not going to take too much motivation to get everyone working hard because we've got a lot to make up for."


In fact, Carter, Duerson, and Zavagnin each represent a leadership-byexample style of football that makes them the perfect choices for a Notre Dame captain, according to their coach, Gerry Faust.

"I couldn't have asked for three better men and representatives of the University," says Faust as he prepares for his second season as head coach. "They exemplify the tradition and spirit of the job and Notre Dame."

Carter, one of just seven two-time captains in Irish history since 1900, is somewhat the veteran of the trio. But his role as a team spokesman, he claims, is no more important than anybody else's—just more visible.

body else's—just more visible. "I know Dave and Mark are very good leaders themselves," says the Tacoma, Wash., native. "Dave is an excellent speaker and a great player. Mark is just the kind of player who's always there—he's consistent and never gets hurt.

"Dave and Mark are more quiet than



Tailback Phil Carter becomes Notre Dame's seventh two-time captain.

I am," he adds. "I'm more of a 'rahrah' and outgoing type sometimes, but our styles are pretty similar. We're each trying to play hard all the time at our positions both in practice and games."

Carter has battled through two injury-marred seasons in his career, but a lifetime 1,694-yard rushing total puts him in 13th place on the all-time Irish groundgaining list. His fight with injuries and his workmanlike ball-carrying performances demonstrate the heart Gerry Faust likes to see in his players.


"Phil is an outstanding talent who will have a tremendous senior year if he keeps working the way he always does," says Faust.

"The major letdown of my career has been the injuries," explains Carter. "We've been fortunate to have people like Jim Stone and Greg Bell around to do the job. My main goal for this year, which I've been working at, is to stay healthy all season and for the team to be successful, of course."

A 1000-yard season would put Carter into second place on the Notre Dame rushing list and no doubt bring the Irish back to winning form.

Duerson has been a mainstay in the Notre Dame secondary since earning a starting berth at cornerback midway through his freshman campaign. The 6-3, 200-pounder can play any spot in the defensive backfield, but his strong suit is the strong safety slot. Duerson also rates as one of the nation's top punt returners.

"Being voted captain is one of the proudest feelings I've ever had," says Duerson. "Knowing that I was selected by my peers to be a leader is just a



Senior Mark Zavagnin inherits Bob Crable's middle linebacker slot.

great honor."

Last season was one of the most frustrating experiences in Duerson's career. His individual stats on defense (55 tackles, two interceptions, five blocked passes) were overshadowed by the squad's inability to gel as a unit, especially compared to 1980 when the Irish defense was one of the best in the country.

"One of the biggest jobs for a captain is getting people ready to concentrate," offers Duerson, a Muncie, Ind., resident. "We need strong senior leadership, but like I've told a lot of the seniors already, we need leadership from every last senior on the totem pole —not just the captains. There were times last year I didn't think we had enough of that."

Duerson takes his football seriously and has been heartened by the work of the returning Irish players during the off-season.

"From the moment we stepped back on campus after Christmas, every day the players have been working in the weight room," he reports. "Some things I think we were hurting in last year, like strength and quickness, we've already started to turn around. My style of leadership is strictly by the book all work—so I'm glad to see everyone pushing himself now. I can't wait to get back on the field."

Throughout his career, Duerson's play has been remarkably consistent. He is an outstanding talent in baseball and basketball as well as football, but his major personal goal at Notre Dame remains in the classroom in the College of Arts and Letters.


"Making the Academic All-America team would be the biggest achievement for me, besides winning the national championship," he says. "I didn't quite make it last semester and I was disappointed."

"Dave is as intelligent a player as he is a student," says Gerry Faust. "He has to constantly make adjustment calls on the field from his position. There aren't many players around who handle that spot as well as Dave."

Duerson isn't cautious at all when he thinks about what will be in store for Irish opponents this fall in the way of Notre Dame improvement as a team.

"Most people have never seen Notre Dame as losers, especially the students who are here now," he says. "Mark and Phil and I believe deeply that we can be as successful as we want next season. We've got to say that with a force that will make everyone else believe it, too.

"It was always my biggest dream to play football here and I want to go out a winner," he adds. "We're mad, we're upset, and we're embarrassed with last season. We're going to put all that behind us."



- Strong safety Dave Duerson also has been Notre Dame's top punt returner each of the last three years.

Mark Zavagnin steps into a unique personal opportunity in 1982, not just as the heir-apparent to the tradition established by former Irish All-Americans Bob Crable and Bob Golic, to name a couple. Like Crable and Golic, Zavagnin will captain the Irish from the middle linebacker slot as a senior.

Stepping out of Crable's huge shadow of awards and recognition is an opportunity Zavagnin relishes. Moving from his weakside post to the middle, he claims, won't bring about any drastic changes.

"I've learned so much from Bob these last few years as a player, a captain, and a person," says Zavagnin, an Evergreen Park, Ill., product. "His recognition was all well-deserved. But this is a chance for me, I think, to see what kind of player I really am. I'm pretty confident because I have played the middle responsibilities quite a bit before."

Zavagnin has covered numerous responsibilities in his first three seasons. As a freshman, he earned starting berths in two games and has been a fulltimer since his sophomore year. The 6-2, 225-pound Zavagnin has been second only to Crable in tackles each of the last two years, earning great marks as a pass defender and for his ability to stop the run.

"Mark is a terrific tackler with great football instincts on the field," says Faust. "He's been a leader just by his presence and dedication to the game. He was a natural choice for captain."

Last spring, Zavagnin was chosen as the Hering Award winner as the top Irish linebacker during April workouts. His work on special teams paid off with a touchdown against Army after a blocked punt two years ago. And his nose for the ball resulted in three interceptions last season.

"I think I've improved some each year, but you're never satisfied when the team isn't doing well," he explains. "Nobody at Notre Dame is used to losing football games, and at times I think that hurt our concentration last year as well as our confidence.

"As captains, Dave and Phil and I probably won't have to work as hard to get everyone's mind on football after last year," he adds. "We have a lot of veterans coming back (nine of 11 starters on defense) and I think we can be as good as we were two years ago as long as we're consistently ready to play mentally."

Like Duerson and Carter, Zavagnin is resolved to make consistency an Irish trademark in 1982. "I like to think I'm a lot like Dave Duerson on the football field," says Zavagnin. "We've both played a lot these last few years. Neither of us are very outspoken, but we come to every practice and every game ready to play."

Playing at a school close to his family and friends in the Chicago area has made Zavagnin a believer in Notre Dame, a quality he'll no doubt ably express in his role as captain.

"I always tell people that there isn't a finer place to play football or get an education than Notre Dame," he says. "The people here treat you like they're your brother. Anything the coaching staff tells you, you take it as the truth. It's a great honor to be a captain."

In one way or another, Phil Carter, Dave Duerson and Mark Zavagnin each embody the essence of Notre Dame greats of the past. While none of the threesome is vocal, their intensity and dedication should rub off on all their teammates in 1982.

"We've got some things to prove this year," offers Zavagnin. "The one thing I know is that you can never keep Notre Dame down for long. We've come back before."

If the 1982 captains are any indication, Notre Dame will come back again.

### '82 Preview

## **The Second Time Around**

#### By JOHN HEISLER

\_\_\_\_

Every time Gerry Faust starts to get optimistic about the 1982 Notre Dame football season, all he has to do is take one look at the schedule. A single, quick glance is enough to make him shudder a little bit — and then shudder some more.

Start with Bluebonnet Bowl champion Michigan — and add perennial Big Ten opponents Purdue and Michigan State. The rest of October includes Miami and Arizona at home, then Oregon and Navy on the road. November begins at Pittsburgh versus the Sugar Bowl champions and finishes in Los Angeles at USC. Sandwiched in between those two are a home date with Fiesta Bowl champion Penn State and a trip to Air Force.

Seven of the 11 worked their way to winning '81 records; five of the 11 went to bowl games. Overall, the 11 teams finished 77-48-1 for a combined .615 winning percentage. If Faust likes the idea of testing his teams against the best—and he claims he does—then Notre Dame's '82 agenda should grant his wish.


Yet, even if that schedule brings a few furrows to Faust's brow, the personnel he has to attack it should prompt more of a grin.

Nineteen of Notre Dame's 22 starters from 1981 will be back next fall. Included among those 19 are 11 individuals who were in the starting lineup when the Irish faced unbeaten Georgia in the '81 Sugar Bowl.

Tops on the list of graduation losses are All-America linebacker Bob Crable, cornerback John Krimm and offensive tackle Phil Pozderac. But, if experience counts for anything, the Irish are wellstocked for 1982.

Notre Dame's top nine rushers from last season all are back. In addition, the Irish also welcome their top passer (Blair Kiel), receiver (Tony Hunter), punter (Kiel), punt returner (Dave Duerson), kickoff returner (Greg Bell) and interception returner (Mark Zavagnin) from the 1981 campaign.

Crable, the heart of the Irish defense at middle linebacker the last three seasons, unquestionably will be a substantial deficit. But the top six tacklers after Crable—Zavagnin, Kevin Griffith, Bob Clasby, Duerson, Stacey Toran and Tim



Mike Shiner hopes he can help return the Irish to their accustomed spot among the elite in college football in 1982.

Marshall-all are back in the fold.

What should count more than anything is the fact that all those returnees will have a year of experience in the Faust system. And Faust expects that familiarity to pay valuable dividends in his second season with the Irish.

A position-by-position look at Notre Dame prospects for 1982 yields plenty of familiar names.

At quarterback, two-year starter Kiel and sophomore-to-be Ken Karcher will merit the majority of springtime work. Kiel started seven games last year while alternating during the early portion of the campaign with senior Tim Kocgel. Karcher saw late duty in four contests. Scott Grooms, who also would have figured in the signalcalling derby, transferred to Miami of Ohio following the fall semester.

Spring workouts should be particularly noteworthy for those who throw and catch the football since the Irish have a new quarterback/receiver coach. Ron Hudson — who comes to Notre Dame from a three-year stint at UCLA following previous stops at Stanford, California and Oregon—will direct the Irish passing game. He joined

46

Faust's staff on the recommendation of Bill Walsh, the San Francisco 49ers head coach. Tom Lichtenberg will take over the running backs, in addition to coordinating the Notre Dame offense.

Hudson will concentrate on building depth at the receiving slots — since starters are back at each spot. Hunter will be the veteran at tight end, after moving there a year ago following the midseason knee injury to Dean Masztak. The former split end will make Notre Dame one of the few teams in the nation with such a speedy, deep threat at that position.

Sophomore Joe Howard surfaced at midseason to average an amazing 27.2 yards on 17 catches. He's back to give the split end job a substantial dose of quickness. Juniors John Mosley and Bell return at wingback with their combination running and receiving skills. Sophomore sprinter Van Pearcy will receive his first serious look after missing his freshman campaign with a knee injury.

Solid senior John Sweeney points for his fourth season as the starter at fullback. Since the player at that position often relayed plays from the sidelines, both Larry Moriarty and Mark Brooks earned their share of playing time last fall. The return of all three makes that spot as deep as any on the team.

Tri-captain Phil Carter hopes for a healthy senior campaign after a variety of leg ailments cut into both his sophomore and junior years. He's one of the best around when he's physically sound. Sophomore Chris Smith displayed plenty of potential as a rookie and doubtless will be a key to Irish rushing fortunes for '82.

Another new Faust assistant, former Miami head coach Carl Selmer, will serve as head offensive line coach this fall. He'll have a senior-dominated crew with which to work in that area. Seniors Mark Fischer at center, Randy Ellis and Mike Shiner at guard and Tom Thayer at tackle — all starters as juniors in '81 — return to anchor the Irish offensive front. Pozderac will be missed at right tackle, but senior John Putzstuck — his backup each of the last two seasons - is back. Junior Mike Kelley, a late-season replacement for Ellis while a knee injury healed, also will help.

Experience will be a strong point on the defensive side of the line as well.

The Irish front four for the last half of the '81 season was comprised of Jon Autry and Griffith at end and Marshall and Clasby at the tackle slots. That quartet returns intact — with Griffith receiving an additional season of eligibility since he sat out the '80 campaign with a knee injury. Senior Pat Kramer also merited an extra year after a shoulder injury curtailed his contributions last fall. Sophomores-to-be Mike Gann and Mike Golic saw plenty of late-season playing time, and senior Jeff Lueken is another possibility after rebounding from knee surgery last April.

Look for a triumvirate of Zavagnin, Joe Rudzinski and Rick Naylor at linebacker --- with Mike Larkin also lending a helping hand in many situations. Zavagnin inherits Crable's spot in the middle after holding down the weakside job the past two seasons. But the Irish tri-captain should have no problem adjusting; he played that position all last spring while Crable rested a shoulder injury. He played it well enough to make 12 tackles and earn the defensive MVP award in last year's Blue-Gold spring finale. Jack Shields is another veteran who can handle the middle spot.

Three incumbents return to the secondary: senior tri-captain Duerson at strong safety, senior Rod Bone at free safety, and junior Stacey Toran at cornerback. Two-time letterwinner Chris Brown is the likely replacement for Krimm at the other cornerback position. Joe Johnson played more minutes than any other freshman on defense last year — so watch for him to provide plenty of support.

The only change in the defensive coaches features Greg Blache handling the defensive line after tutoring the running backs a year ago. Blache takes over for Bill Meyers who accepted a position as offensive line coach for the Green Bay Packers.

Harry Oliver's placekicking chores probably will fall to senior Mike Johnston, while Kiel is back as the Irish punter.

Forty letterwinners return overall for Faust and his staff.

Though spring drills and preseason fall workouts always bring about some changes, the '82 Irish edition appears to be one of the most senior-dominated teams Notre Dame has fielded in years. On paper, Faust conceivably could start as many as 15 seniors next fall—Carter, Sweeney, Hunter, Thayer, Ellis, Fischer, Shiner and Putzstuck on offense and Clasby, Griffith, Kramer, Zavagnin, Rudzinski, Duerson and Bone on defense.

Seven of those individuals — Bone, Carter, Duerson, Hunter, Kramer, Sweeney and Zavagnin — are threetime monogram recipients.

The experience is present — including a full year of indoctrination into the Gerry Faust system. Notre Dame's second-year head coach hopes that combination will make all the difference beginning September 18 when Michigan comes to town.

#### 1982 Notre Dame Football National Letter-of-Intent Signees

John ASKIN OL 6-6 255 Cincinnati, OH (Moeller) Pat BALLAGE DB 6-2 185 Pueblo, CO (South) Ken CANNELLA OL 6-4 250 South Bend, IN (Clay) Ray CARTER ŘB 5-10 185 Youngstown, OH (Ursuline) **Rich DiBERNARDO** LB 6-3 218 Huntington Beach, CA (Edison) Greg DINGENS DL 6-5 230 Birmingham, MI (Brother Rice) Eric DORSEY DL 6-5 255 McLean, VA (McLean) Lester FLEMONS RB 5-9 180 Blue Island, IL (Eisenhower) Tony FURJANIC LB 6-2 225 Chicago, IL (Mt. Carmel) Mike HAYWOOD DB 5-11 170 Houston, TX (St. Thomas) Shawn HEFFERN DL 6-5 235 Carmel, IN (Carmel) Milt JACKSON WR 6-0 170 Fairfield, IA (Fairfield) Kevin JENNINGS DB 6-3 195 Chicago, IL (Gordon Tech) Wally KLEINE TE 6-8 240 Midland, TX (Midland) Todd LEZON QB 6-4 200 Bedford, MI (Bedford) Ray MAKIEJUS OL 6-3 235 St. John, IN (Lake Central) John McCABE LB 6-3 222 Arlington Hts., IL (Arlington) David McGUFFEY DB/WR 5-10 172 Nicholas County, KY (Nicholas Co.) Mike PERRINO OL 6-5 265 Elmhurst, IL (York) Allen PINKETT RB 5-9 175 Sterling Park, VA (Park View) Ron PLANTZ OL 6-4 235 Chicago, IL (Gordon Tech) Tim SCANNELL OL: 6-4 255 State College, PA (State College) Hal VON WYL K 6-2 200 Akron, OH (Walsh Jesuit) Ron WEISSENHOFER LB 6-3 219


Chicago, IL (St. Rita)

## **1981 Notre Dame Football Statistics**

RESULTS Won 5, Lost 6			L SCOPINC	G	TD	PAT	R-PA	SF	C	тр
LOUISANA STATE	27-9	59,075(c)		_		28/30	0/0	0*6		46
			Oliver	11						
at Michigan L		105,888(c)	P. Carter	10	6	0/0	0/0	0 0		36
at Purdue L		70,007(c)	Bell	11	5	0/0	0/0	0 0	-	
MICHIGAN STATE W	20-7	59,075(c)	Howard	10	4	0/0	0/0	00		24
FLORIDA STATE L	13-19	59,075(c)	Moriarty	10	3	0/0	0/0	0.0	/ 0	18
SOUTHERN CALIFORNIA L	7-14	59,075(c)	Hunter	11	3	0/0	0/0	0 0	/ 0	18
NAVY W		59,075(c)	Mosley	9	2	0/0	0/0	0 0		12
GEORGIA TECH W		59,075(c)		6	ĩ	0/0	0/0	0 0		6
			Masztak							
	35-7	36,700	Kiel	11	1	0/0	0/1	0 0		6
at Penn State L	21-24		Condeni	3	1	0/0	0/0	00		6
at Miami L	15-37	50,681	Smith	7	1	0/0	0/0	0 0.	/ 0	6
			Tripp	4	1	0/0	0/0	0 0.	/ 0	6
			Brooks	9	1	0/0	0/0	0 0.	/ 0	6
TEAM STATISTICS	ND	OPP	Sweeney	10	i	0/0	0/0	0 0		Ğ
Total Offense Yards					i	0/0		0 0		6
		3228	Duerson	11	1	0/0	0/0	0 0.	/ 0	0
Total Plays		750								
Yards per Play	4.9	4.3	Notre Dame .	11		28/30	0/1	0 6		
Yards per Game	328.1	293.5	Opponent	11	20	14/15	1/5	08.	/14	160
Rushing Yards	1985	1829	*34 and 38 yar	ds vs.	Mich	igan St	ate			
Attempts		507	43 and 23 yar	ds vs.	Flori	da Stat	e			
Yards per Rush		3.6	37 yards vs. N							
		166.3	36 yards vs. N							
Yards per Game	180.5	100.5	50 Julus 13. 1							
<b>.</b>			1							
Passing Yards	1624	1399								
Attempts	252	243	RUSHING	G	TC	Yds.	Avg.	ТІ	D	LG
Completions	120	114								
Had Intercepted		13	P. Carter	10	165	727	4.4		6	43
Comp. Percentage	.476	.469	Bell	11	92	512	5.6		4	41
			Sweeney	10	36	168	4.7		0	13
Touchdown Passes	12	8	Smith	7	41	161	3.9		1	22
Yards per Attempt		5.8	Brooks	9	24	126	5.2		1	22
Yards per Comp	13.5	12.3	Moriarty	10	20	94	4.7		1	18
Yards per Game	147.6	127.2		ŷ	16	75	4.7		i	20
•			Mosley	-						
Punting Yards	2958	3329	Hunter	11	27	68	2.5		1	13
Number of Punts	74	84	Kiel	11	31	53	1.7		1	31
			Adell	6	10	24	2.4		0	8
Average Punt		39.6	Swoboda	2	4	21	5.2		0	12
Had Blocked	0	0	Morris	1	3	20	6.7		0	10
			Hilbert	2	2	12	6.0		0	8
Punt Return Yards	230	213	Williamson	3	ī	6	6.0		ŏ	6
Number of Returns	34	36		-	5	4			ĩ	13
	6.8	5.9	Howard	10	-		0.8			
Average Kelurn										
Average Return	0.0		Grooms	2	1	0	0.0		0	0
-			Grooms Koegel	2 10	-	0 —66	-4.7		0	0 7
Kickoff Return Yards	660	627			-					
Kickoff Return Yards Number of Returns	660 26	627 32	Koegel	10	14	-66	-4.7		0	7
Kickoff Return Yards	660	627	Koegel Notre Dame .	10 	14 491	—66 1985	-4.7 4.0	1	0	7 43
Kickoff Return Yards Number of Returns	660 26	627 32	Koegel	10	14 491	-66	-4.7	1	0	7
Kickoff Return Yards Number of Returns	660 26	627 32	Koegel Notre Dame .	10 	14 491	—66 1985	-4.7 4.0	1	0	7
Kickoff Return Yards Number of Returns Average Return Interception Return Yards	660 26 25.4	627 32 19.6	Koegel Notre Dame .	10 	14 491	—66 1985	-4.7 4.0	1	0	7
Kickoff Return Yards Number of Returns Average Return Interception Return Yards Number of Interceptions	660 26 25.4 204 13	627 32 19.6 75 15	Koegel Notre Dame . Opponent	10 11 11	14 491 507	—66 1985 1829	-4.7 4.0 3.6	1	0	7 43 39
Kickoff Return Yards Number of Returns Average Return Interception Return Yards	660 26 25.4 204	627 32 19.6 75	Notre Dame . Opponent	10 11 11 G	14 491 507 No.	—66 1985 1829 Cmp.	-4.7 4.0 3.6 Pct.1	1 1 Int. Y	0 7 2 (ds.	7 43 39 TD
Kickoff Return Yards Number of Returns Average Return Interception Return Yards Number of Interceptions Average Return	660 26 25.4 204 13 15.7	627 32 19.6 75 15 5.0	Koegel Notre Dame . Opponent	10 11 11	14 491 507	—66 1985 1829	-4.7 4.0 3.6 Pct.1	1 1 Int. Y	0	7 43 39
Kickoff Return Yards         Number of Returns         Average Return         Interception Return Yards         Number of Interceptions         Average Return         Number of Penalties	660 26 25.4 204 13 15.7 59	627 32 19.6 75 15 5.0 51	Notre Dame . Opponent	10 11 11 G	14 491 507 No.	—66 1985 1829 Cmp.	-4.7 4.0 3.6 Pct.1	1 1 Int. Y 10	0 7 2 (ds.	7 43 39 TD
Kickoff Return Yards Number of Returns Average Return Interception Return Yards Number of Interceptions Average Return Number of Penalties Penalty Yards	660 26 25.4 204 13 15.7 59 584	627 32 19.6 75 15 5.0 51 473	Koegel Notre Dame . Opponent PASSING Kiel Koegel	10 11 11 G 11 10	14 491 507 No. 151 92	66 1985 1829 Cmp. 67 50	-4.7 4.0 3.6 Pct.1 .444 .543	1 1 10 4	0 7 2 (ds. 936	7 43 39 TD 7 5
Kickoff Return Yards Number of Returns Average Return Interception Return Yards Number of Interceptions Average Return Number of Penalties Penalty Yards Fumbles (Lost)	660 26 25.4 204 13 15.7 59 584 18(6)	627 32 19.6 75 15 5.0 51 473 25(10)	Koegel         Notre Dame .         Opponent         PASSING         Kiel         Koegel         Condeni	10 11 11 11 G 11 10 3	14 491 507 No. 151 92 1	66 1985 1829 Cmp. 67 50 1	4.7 4.0 3.6 Pct.1 .444 .543 1.000	1 11 10 4 0	0 7 2 (ds. 936 686 4	7 43 39 <b>TD</b> 7 5 0
Kickoff Return Yards Number of Returns Average Return Interception Return Yards Number of Interceptions Average Return Number of Penalties Penalty Yards	660 26 25.4 204 13 15.7 59 584	627 32 19.6 75 15 5.0 51 473	Koegel         Notre Dame         Opponent         PASSING         Kiel         Koegel         Condeni         Bell	10 11 11 11 G 11 10 3 11	14 491 507 No. 151 92 1	66 1985 1829 Cmp. 67 50 1 1	4.7 4.0 3.6 Pct.1 .444 .543 1.000 1.000	1 11 10 4 0 0	0 7 2 (ds.) 936 686 4 1	7 43 39 <b>TD</b> 7 5 0 0
Kickoff Return Yards Number of Returns Average Return Interception Return Yards Number of Interceptions Average Return Number of Penalties Penalty Yards Fumbles (Lost)	660 26 25.4 204 13 15.7 59 584 18(6)	627 32 19.6 75 15 5.0 51 473 25(10) 0	Koegel         Notre Dame         Opponent         Oppole         Kiel         Koegel         Condeni         Bell         Grooms	10 11 11 11 <b>G</b> 11 10 3 11 2	14 491 507 No. 151 92 1 1 3		4.7 4.0 3.6 Pct.1 .444 .543 1.000 1.000 .000	1 11 10 4 0 0 0	0 7 2 (ds. 936 686 4 1 0	7 43 39 <b>TD</b> 7 5 0 0 0
Kickoff Return Yards Number of Returns Average Return Interception Return Yards Number of Interceptions Average Return Number of Penalties Penalty Yards Fumbles (Lost)	660 26 25.4 204 13 15.7 59 584 18(6)	627 32 19.6 75 15 5.0 51 473 25(10)	Koegel Notre Dame . Opponent PASSING Kiel Koegel Condeni Bell Grooms P. Carter	10 11 11 11 <b>G</b> 11 10 3 11 2 10	14 491 507 No. 151 92 1 1 3 1	66 1985 1829 Cmp. 67 50 1 1 0	4.7 4.0 3.6 Pct.1 .444 .543 1.000 1.000 .000	1 10 10 4 0 0 0 0 0	0 7 2 7 936 686 4 1 0 0	7 43 39 <b>TD</b> 7 5 0 0 0 0
Kickoff Return Yards Number of Returns Average Return Interception Return Yards Number of Interceptions Average Return Number of Penalties Penalty Yards Fumbles (Lost) Yards Returned Total First Downs	660 26 25.4 13 15.7 59 584 18(6) 0 177	627 32 19.6 75 15 5.0 51 473 25(10) 0 162	Koegel         Notre Dame .         Opponent         PASSING         Kiel         Koegel         Condeni         Bell         Grooms         P. Carter         Hunter	10 11 11 11 <b>G</b> 11 10 3 11 2 10 11	14 491 507 No. 151 92 1 1 3 1 1	66 1985 1829 Cmp. 67 50 1 1 0 0 0	4.7 4.0 3.6 Pct.1 .444 .543 1.000 1.000 .000 .000	1 10 10 4 0 0 0 0 1	0 7 2 936 686 4 1 0 0 0	7 43 39 <b>TD</b> 7 5 0 0 0 0 0 0
Kickoff Return Yards Number of Returns Average Return Interception Return Yards Number of Interceptions Average Return Number of Penalties Penalty Yards Fumbles (Lost) Yards Returned Total First Downs By Rushing	660 26 25.4 13 15.7 59 584 18(6) 0 177 96	627 32 19.6 75 15 5.0 51 473 25(10) 0 162 100	Koegel         Notre Dame .         Opponent         PASSING         Kiel         Koegel         Condeni         Bell         Grooms         P. Carter         Hunter         Howard	10 11 11 11 10 3 11 10 11 10 11 10	14 491 507 No. 151 92 1 1 3 1 1 1	66 1985 1829 Cmp. 67 50 1 1 0 0 0 0 0	4.7 4.0 3.6 Pct.1 .444 .543 1.000 1.000 .000 .000 .000	1 10 10 4 0 0 0 0 1 0	0 7 2 7 2 936 686 4 1 0 0 0 0 0	7 43 39 <b>TD</b> 7 5 0 0 0 0 0 0 0 0
Kickoff Return Yards         Number of Returns         Average Return         Interception Return Yards         Number of Interceptions         Average Return         Number of Penalties         Penalty Yards         Fumbles (Lost)         Yards Returned         Total First Downs         By Rushing         By Passing	660 26 25.4 13 15.7 59 584 18(6) 0 177 96 71	627 32 19.6 75 15 5.0 51 473 25(10) 0 162 100 48	Koegel         Notre Dame .         Opponent         PASSING         Kiel         Koegel         Condeni         Bell         Grooms         P. Carter         Hunter	10 11 11 11 <b>G</b> 11 10 3 11 2 10 11	14 491 507 No. 151 92 1 1 3 1 1	66 1985 1829 Cmp. 67 50 1 1 0 0 0	4.7 4.0 3.6 Pct.1 .444 .543 1.000 1.000 .000 .000	1 10 10 4 0 0 0 0 1 0	0 7 2 936 686 4 1 0 0 0	7 43 39 <b>TD</b> 7 5 0 0 0 0 0 0
Kickoff Return Yards Number of Returns Average Return Interception Return Yards Number of Interceptions Average Return Number of Penalties Penalty Yards Fumbles (Lost) Yards Returned Total First Downs By Rushing	660 26 25.4 13 15.7 59 584 18(6) 0 177 96	627 32 19.6 75 15 5.0 51 473 25(10) 0 162 100	Koegel         Notre Dame .         Opponent         PASSING         Kiel         Koegel         Condeni         Bell         Grooms         P. Carter         Hunter         Howard	10 11 11 11 10 3 11 10 11 10 11 10	14 491 507 No. 151 92 1 1 3 1 1 1	66 1985 1829 Cmp. 67 50 1 1 0 0 0 0 0	4.7 4.0 3.6 Pct.1 .444 .543 1.000 1.000 .000 .000 .000	1 10 10 4 0 0 0 0 1 0	0 7 2 7 2 936 686 4 1 0 0 0 0 0	7 43 39 <b>TD</b> 7 5 0 0 0 0 0 0 0 0
Kickoff Return Yards Number of Returns Average Return Interception Return Yards Number of Interceptions Average Return Number of Penalties Penalty Yards Fumbles (Lost) Yards Returned Total First Downs By Rushing By Passing By Penalty	660 26 25.4 13 15.7 59 584 18(6) 0 177 96 71 10	627 32 19.6 75 15 5.0 51 473 25(10) 0 162 100 48 14	Koegel         Notre Dame .         Opponent         PASSING         Kiel         Koegel         Condeni         Bell         Grooms         P. Carter         Hunter         Howard	10 11 11 11 10 3 11 10 11 10 11 10	14 491 507 No. 151 92 1 1 3 1 1 1 1 1		4.7 4.0 3.6 Pct.1 .444 .543 1.000 1.000 .000 .000 1.000	1 10 10 4 0 0 0 0 1 0	0 7 2 7 336 686 4 1 0 0 0 0 0 	7 43 39 <b>TD</b> 7 5 0 0 0 0 0 0 0 0
Kickoff Return Yards         Number of Returns         Average Return         Interception Return Yards         Number of Interceptions         Average Return         Number of Penalties         Penalty Yards         Fumbles (Lost)         Yards Returned         Total First Downs         By Rushing         By Penalty         Third Down Conversions	660 26 25.4 13 15.7 59 584 18(6) 0 177 96 71 10 46/158	627 32 19.6 75 15 5.0 51 473 25(10) 0 162 100 48 14 43/176	Koegel         Notre Dame .         Opponent         PASSING         Kiel         Koegel         Condeni         Bell         Grooms         P. Carter         Hunter         Howard         Mosley         Notre Dame .	10 11 11 11 10 3 11 10 11 10 9 11	14 491 507 No. 151 92 1 1 3 1 1 1 1 1 252	66 1985 1829 Cmp. 67 50 1 1 0 0 0 0 1 120	4.7 4.0 3.6 Pct.1 .444 .543 1.000 1.000 .000 .000 1.000 1.000	1 1 10 4 0 0 0 0 1 1 0 - 0	0 77 2 936 686 4 1 0 0 0 0 0 	7 43 39 <b>TD</b> 7 5 0 0 0 0 0 0 0 0 12
Kickoff Return Yards Number of Returns Average Return Interception Return Yards Number of Interceptions Average Return Number of Penalties Penalty Yards Fumbles (Lost) Yards Returned Total First Downs By Rushing By Passing By Penalty	660 26 25.4 13 15.7 59 584 18(6) 0 177 96 71 10	627 32 19.6 75 15 5.0 51 473 25(10) 0 162 100 48 14	Koegel         Notre Dame .         Opponent         PASSING         Kiel         Koegel         Condeni         Bell         Grooms         P. Carter         Hunter         Mosley	10 11 11 11 10 31 11 10 11 10 9	14 491 507 No. 151 92 1 1 3 1 1 1 1 1	66 1985 1829 Cmp. 67 50 1 1 0 0 0 0 1 120	4.7 4.0 3.6 Pct.1 .444 .543 1.000 1.000 .000 .000 1.000 1.000	1 10 4 0 0 0 0 1 0 - 0	0 77 2 936 686 4 1 0 0 0 0 0 	7 43 39 <b>TD</b> 7 5 0 0 0 0 0 0 0
Kickoff Return Yards Number of Returns Average Return Interception Return Yards Number of Interceptions Average Return Number of Penalties Penalty Yards Fumbles (Lost) Yards Returned Total First Downs By Rushing By Passing By Penalty Third Down Conversions Percentage	6600 26 25.4 . 204 13 15.7 59 584 18(6) 0 177 96 71 10 46/158 .291	627 32 19.6 75 5.0 51 473 25(10) 0 162 100 48 14 43/176 .244	Koegel         Notre Dame .         Opponent         PASSING         Kiel         Koegel         Condeni         Bell         Grooms         P. Carter         Hunter         Howard         Mosley         Notre Dame .	10 11 11 11 10 3 11 10 11 10 9 11	14 491 507 No. 151 92 1 1 3 1 1 1 1 1 252	66 1985 1829 Cmp. 67 50 1 1 0 0 0 0 1 120	4.7 4.0 3.6 Pct.1 .444 .543 1.000 1.000 .000 .000 1.000 1.000	1 1 10 4 0 0 0 0 1 1 0 - 0	0 77 2 936 686 4 1 0 0 0 0 0 	7 43 39 <b>TD</b> 7 5 0 0 0 0 0 0 0 0 12
Kickoff Return Yards         Number of Returns         Average Return         Interception Return Yards         Number of Interceptions         Average Return         Number of Penalties         Penalty Yards         Fumbles (Lost)         Yards Returned         Total First Downs         By Rushing         By Penalty         Third Down Conversions	6600 26 25.4 . 204 13 15.7 59 584 18(6) 0 177 96 71 10 46/158 .291	627 32 19.6 75 15 5.0 51 473 25(10) 0 162 100 48 14 43/176	Koegel         Notre Dame .         Opponent         PASSING         Kiel         Koegel         Condeni         Bell         Grooms         P. Carter         Hunter         Howard         Mosley         Notre Dame .	10 11 11 11 10 3 11 10 11 10 9 11	14 491 507 No. 151 92 1 1 3 1 1 1 1 1 252	66 1985 1829 Cmp. 67 50 1 1 0 0 0 0 1 120	4.7 4.0 3.6 Pct.1 .444 .543 1.000 1.000 .000 .000 1.000 1.000	1 1 10 4 0 0 0 0 1 1 0 - 0	0 77 2 936 686 4 1 0 0 0 0 0 	7 43 39 <b>TD</b> 7 5 0 0 0 0 0 0 0 0 12
Kickoff Return Yards Number of Returns Average Return Interception Return Yards Number of Interceptions Average Return Number of Penalties Penalty Yards Fumbles (Lost) Yards Returned Total First Downs By Rushing By Passing By Penalty Third Down Conversions Percentage	660 26 25.4 13 15.7 59 584 18(6) 0 177 96 71 10 46/158 .291 333:46	627 32 19.6 75 5.0 51 473 25(10) 0 162 100 48 14 43/176 .244	Koegel         Notre Dame .         Opponent         PASSING         Kiel         Koegel         Condeni         Bell         Grooms         Hunter         Howard         Mosley         Notre Dame .	10 11 11 11 10 3 11 10 11 10 9 11	14 491 507 No. 151 92 1 1 3 1 1 1 1 1 252	66 1985 1829 Cmp. 67 50 1 1 0 0 0 0 1 120	4.7 4.0 3.6 Pct.1 .444 .543 1.000 1.000 .000 .000 1.000 1.000	1 1 10 4 0 0 0 0 1 1 0 - 0	0 77 2 936 686 4 1 0 0 0 0 0 	7 43 39 <b>TD</b> 7 5 0 0 0 0 0 0 0 0 12
Kickoff Return Yards         Number of Returns         Average Return         Interception Return Yards         Number of Interceptions         Average Return         Number of Penalties         Penalty Yards         Fumbles (Lost)         Yards Returned         Total First Downs         By Passing         By Penalty         Third Down Conversions         Percentage         Possession Time	660 26 25.4 13 15.7 59 584 18(6) 0 177 96 71 10 46/158 .291 333:46	627 32 19.6 75 15 5.0 51 473 25(10) 0 162 100 48 14 43/176 .244 326:14	Koegel         Notre Dame .         Opponent         PASSING         Kiel         Koegel         Condeni         Bell         Grooms         P. Carter         Hunter         Howard         Notre Dame .         Opponent	10 11 11 11 10 3 11 10 11 10 9 11 11 11 11 11 12 10 11 11 11 11 11 11 11 11 11	14 491 507 151 92 1 1 1 1 1 1 1 1 1 1 252 243	66 1985 1829 Cmp. 67 50 1 1 0 0 0 0 1 1 20 114	-4.7 4.0 3.6 Pct.1 .444 .543 1.000 1.000 .000 .000 .000 .000 1.000	1 1 1 1 0 0 0 0 0 0 0 1 0 - 0 0 1 1 3 1	0 7 2 936 686 4 1 0 0 0 0 0 0 0 5 4 399	7 43 39 <b>TD</b> 7 5 0 0 0 0 0 0 0 0 0 0 12 8
Kickoff Return Yards         Number of Returns         Average Return         Interception Return Yards         Number of Interceptions         Average Return         Number of Penalties         Penalty Yards         Fumbles (Lost)         Yards Returned         Total First Downs         By Passing         By Penalty         Third Down Conversions         Percentage         Possession Time	660 26 25.4 13 15.7 59 584 18(6) 0 177 96 71 10 46/158 .291 333:46	627 32 19.6 75 15 5.0 51 473 25(10) 0 162 100 48 14 43/176 .244 326:14	Koegel         Notre Dame .         Opponent         PASSING         Kiel         Koegel         Condeni         Bell         Grooms         Hunter         Howard         Mosley         Notre Dame .	10 11 11 11 11 10 3 11 10 3 11 10 9 9 11 11 10 6 G G G G G	14 491 507 No. 151 92 1 3 1 1 1 1 1 252 243 PC	66 1985 1829 Cmp. 67 50 1 1 0 0 0 0 1 120 114 Yds.	-4.7 4.0 3.6 Pct.1 .444 .543 1.000 1.000 .000 .000 1.000 1.000 1.000	1 1 1 1 1 1 1 1 1 1 1 1 1 1	0 7 2 936 6886 4 1 0 0 0 0 0 	7 43 39 TD 7 5 0 0 0 0 0 0 0 0 0 0 12 8 LG
Kickoff Return Yards Number of Returns Average Return Interception Return Yards Number of Interceptions Average Return Number of Penalties Penalty Yards Fumbles (Lost) Yards Returned Total First Downs By Rushing By Passing By Penalty Third Down Conversions Percentage Possession Time Minutes per Game	660 26 25.4 13 15.7 59 584 18(6) 0 177 96 71 10 46/158 .291 333:46	627 32 19.6 75 15 5.0 51 473 25(10) 0 162 100 48 14 43/176 .244 326:14	Koegel         Notre Dame .         Opponent         PASSING         Kiel         Koegel         Condeni         Bell         Grooms         P. Carter         Hunter         Mosley         Notre Dame .         Opponent         RECEIVING         Hunter	10 11 11 11 10 3 11 10 11 10 9 11 11 11 11 11 12 10 11 11 11 11 11 11 11 11 11	14 491 507 151 92 1 1 1 1 1 1 1 1 1 1 252 243	66 1985 1829 Cmp. 67 50 1 1 0 0 0 0 1 1 20 114	-4.7 4.0 3.6 Pct.1 .444 .543 1.000 1.000 .000 .000 1.000 1.000 1.000	1 1 1 1 1 1 1 1 1 1 1 1 1 1	0 7 2 936 686 4 1 0 0 0 0 0 0 0 5 4 399	7 43 39 <b>TD</b> 7 5 0 0 0 0 0 0 0 0 0 0 12 8
Kickoff Return Yards         Number of Returns         Average Return         Interception Return Yards         Number of Interceptions         Average Return         Number of Penalties         Penalty Yards         Fumbles (Lost)         Yards Returned         Total First Downs         By Rushing         By Penalty         Third Down Conversions         Percentage         Possession Time         Minutes per Game         SCORE BY QUARTERS	660 26 25.4 13 15.7 59 584 18(6) 0 177 96 71 10 46/158 .291 333:46 20:21	627 32 19.6 75 15 5.0 51 473 25(10) 0 162 100 48 14 43/176 .244 326:14 29:39	Koegel         Notre Dame .         Opponent         PASSING         Kiel         Koegel         Condeni         Bell         Oroms         P. Carter         Hunter         Howard         Mosley         Notre Dame .         Opponent         RECEIVING	10 11 11 11 11 10 3 11 10 3 11 10 9 9 11 11 10 6 G G G G G	14 491 507 No. 151 92 1 3 1 1 1 1 1 252 243 PC	66 1985 1829 Cmp. 67 50 1 1 0 0 0 0 1 120 114 Yds.	-4.7 4.0 3.6 Pct.1 .444 .543 1.000 1.000 .000 .000 1.000 1.000 .476 .469	1 1 1 1 1 1 1 0 0 0 0 1 1 1 1 1 1 1 1 1 1 1 1 1	0 7 2 936 6886 4 1 0 0 0 0 0 	7 43 39 TD 7 5 0 0 0 0 0 0 0 0 0 0 12 8 LG
Kickoff Return Yards         Number of Returns         Average Return         Interception Return Yards         Number of Interceptions         Average Return         Number of Penalties         Penalty Yards         Fumbles (Lost)         Yards Returned         Total First Downs         By Rushing         By Penalty         Third Down Conversions         Percentage         Possession Time         Minutes per Game         SCORE BY QUARTERS         Notre Dame       72	660 26 25.4 13 15.7 59 584 18(6) 0 177 96 71 10 46/158 .291 333:46 20:21	$\begin{array}{c} 627\\ 32\\ 19.6\\ \\75\\ 15\\ 5.0\\ \\51\\ 473\\ 25(10)\\ 0\\ 162\\ 100\\ 48\\ 14\\ 43/176\\ .244\\ 326:14\\ 29:39\\ 9-232\\ \end{array}$	Koegel         Notre Dame .         Opponent         PASSING         Kiel         Koegel         Condeni         Bell         Grooms         P. Carter         Hunter         Mosley         Notre Dame .         Opponent         RECEIVING         Hunter         Howard	10 11 11 11 10 3 11 10 9 11 11 10 9 11 11 11 10 10 11 11 10 11 11	14 491 507 No. 151 92 1 1 1 3 1 1 1 1 1 1 1 1 1 1 1 2 52 2 43 PC 28 27 8 17	66 1985 1829 Cmp. 67 50 1 1 0 0 0 0 0 1 1 20 114 Yds. 397 463	-4.7 4.0 3.6 Pet.1 .444 .543 1.000 1.000 .000 .000 .000 1.000 1.000 .476 .469	1 1 1 1 1 1 1 1 1 1 1 1 1 1 1 1 1 1 1	0 7 2 3936 6886 4 1 0 0 0 0 0 	7 43 39 TD 7 5 0 0 0 0 0 0 0 0 0 0 0 0 0 0 0 0 0 0
Kickoff Return Yards         Number of Returns         Average Return         Interception Return Yards         Number of Interceptions         Average Return         Number of Penalties         Penalty Yards         Fumbles (Lost)         Yards Returned         Total First Downs         By Rushing         By Penalty         Third Down Conversions         Percentage         Possession Time         Minutes per Game         SCORE BY QUARTERS	660 26 25.4 13 15.7 59 584 18(6) 0 177 96 71 10 46/158 .291 333:46 20:21	627 32 19.6 75 15 5.0 51 473 25(10) 0 162 100 48 14 43/176 .244 326:14 29:39	Koegel         Notre Dame .         Opponent         PASSING         Kiel         Koegel         Condeni         Bell         Grooms         P. Carter         Hunter         Howard         Notre Dame .         Opponent         RECEIVING         Hunter         Howard         P. Carter	10 11 11 10 3 11 10 3 11 10 9 9 11 11 10 6 G 11 11 10 10 11 10 11 10 11 11	14 491 507 No. 151 92 1 1 3 1 1 1 1 1 252 243 PC 28	66 1985 1829 Cmp. 67 50 1 1 0 0 0 0 1 120 114 Yds. 399 463 57	-4.7 4.0 3.6 Pct.1 .444 .543 1.000 1.000 .000 .000 .000 .000 1.000 1.000 476 .469 4.49	1 1 1 1 1 1 1 1 1 1 1 1 1 1	0 7 2 7 336 6886 4 1 0 0 0 0 0 0 0 0 0 3 9 3 624 399	7 43 39 <b>TD</b> 7 5 0 0 0 0 0 0 0 0 0 0 0 0 0 0 0 0 0 0
Kickoff Return Yards         Number of Returns         Average Return         Interception Return Yards         Number of Interceptions         Average Return         Number of Penalties         Penalty Yards         Fumbles (Lost)         Yards Returned         Total First Downs         By Rushing         By Penalty         Third Down Conversions         Percentage         Possession Time         Minutes per Game         SCORE BY QUARTERS         Notre Dame       72	660 26 25.4 13 15.7 59 584 18(6) 0 177 96 71 10 46/158 .291 333:46 20:21	$\begin{array}{c} 627\\ 32\\ 19.6\\ \\75\\ 15\\ 5.0\\ \\51\\ 473\\ 25(10)\\ 0\\ 162\\ 100\\ 48\\ 14\\ 43/176\\ .244\\ 326:14\\ 29:39\\ 9-232\\ \end{array}$	Koegel         Notre Dame .         Opponent         PASSING         Kiel         Koegel         Condeni         Bell         Grooms         P. Carter         Hunter         Howard         Notre Dame .         Opponent         RECEIVING         Hunter         Howard         Mostard         P. Carter         Masztak	10 11 11 11 11 10 3 11 10 3 11 10 9 9 11 11 10 10 10 10 10 11 10 10	14 491 507 No. 151 92 1 1 1 1 1 1 1 1 1 1 252 243 <b>PC</b> 28 17 14 13	66 1985 1829 Cmp. 67 50 1 1 0 0 0 0 1 120 114 Yds. 397 463 57 163	-4.7 4.0 3.6 Pct.l .444 .543 1.000 1.000 .000 .000 .000 .000 .000 1.000 1.000 .476 .469 .476 .469 .477 .449	1 1 1 1 1 1 1 1 1 1 1 1 1 1	0 7 2 936 686 4 1 0 0 0 0 	7 43 39 <b>TD</b> 7 5 0 0 0 0 0 0 0 0 0 0 0 0 0 0 0 0 0 12 8 <b>LG</b> 35 96 14 33
Kickoff Return Yards         Number of Returns         Average Return         Interception Return Yards         Number of Interceptions         Average Return         Number of Penalties         Penalty Yards         Fumbles (Lost)         Yards Returned         Total First Downs         By Rushing         By Penalty         Third Down Conversions         Percentage         Possession Time         Minutes per Game         SCORE BY QUARTERS         Notre Dame       72         S1         31	6600 26 25.4 13 15.7 59 584 18(6) 0 177 96 711 10 46/158 .291 333:46 20:21 40 6 39 5	$\begin{array}{r} 627\\ 32\\ 19.6\\ 75\\ 15\\ 5.0\\ 51\\ 473\\ 25(10)\\ 0\\ 162\\ 100\\ 48\\ 14\\ 43/176\\ .244\\ 326:14\\ 29:39\\ 9\\ -232\\ 4\\ -160\\ \end{array}$	Koegel         Notre Dame .         Opponent         PASSING         Kiel         Koegel         Condeni         Bell         Grooms         P. Carter         Hunter         Howard         Notre Dame         Opponent         Notre Dame         Opponent         P. Carter         Mosley         Notre Dame         Opponent         Bell         Masztak         Bell	10 11 11 11 11 10 3 11 10 9 9 11 11 10 9 11 11 10 6 11 10 6 11 11 11 11 11 11 11 11 11	14 491 507 No. 151 92 1 1 1 1 1 1 1 1 1 1 1 252 243 PC 288 17 14 3 11	66 1985 1829 Cmp. 67 50 1 1 0 0 0 0 1 1 20 114 Yds. 397 463 57 163 135	-4.7 4.0 3.6 Pct.1 .444 .543 1.000 1.000 .000 .000 1.000	1 1 1 1 1 1 1 1 1 1 1 1 1 1	0 7 2 7 9 9 6 6 8 6 6 6 6 6 6 6 6 6 6 6 6 6	7 43 39 <b>TD</b> 7 5 0 0 0 0 0 0 0 0 0 0 0 0 0 0 0 0 0 0
Kickoff Return Yards         Number of Returns         Average Return         Interception Return Yards         Number of Interceptions         Average Return         Number of Penalties         Penalty Yards         Fumbles (Lost)         Yards Returned         Total First Downs         By Rushing         By Penalty         Third Down Conversions         Percentage         Possession Time         Minutes per Game         SCORE BY QUARTERS         Notre Dame       72         St Opponent       31	660 26 25.4 13 15.7 59 584 18(6) 0 177 96 71 10 46/158 .291 333:46 20:21 333:46 20:21	$\begin{array}{c} 627\\ 32\\ 19.6\\ \\75\\ 15\\ 5.0\\ \\51\\ 473\\ 25(10)\\ 0\\ 162\\ 100\\ 48\\ 14\\ 43/176\\ .244\\ 326:14\\ 29:39\\ 9-232\\ \end{array}$	Koegel         Notre Dame .         Opponent         PASSING         Kiel         Koegel         Condeni         Bell         Grooms         P. Carter         Hunter         Mosley         Notre Dame .         Opponent         Opponent         RECEIVING         Hunter         Howard         P. Carter         Mosley         Sweeney	10 11 11 10 3 11 10 3 11 10 3 11 10 9 9 11 11 10 6 11 11 10 10 11 10 11 10 11 11	14 491 507 No. 151 92 1 1 1 1 1 1 1 1 1 1 252 243 PC 28 17 14 13 11 1 9	66 1985 1829 Cmp. 67 50 1 1 0 0 0 0 0 1 1 20 114 Yds. 397 463 57 163 135 124	-4.7 4.0 3.6 Pet.1 .444 .543 1.000 .000 .000 .000 .000 1.000 1.000 .000 1.000 .476 .469 .476 .469	1 1 1 1 1 1 1 1 1 1 1 1 1 1	0 7 2 936 6886 4 1 0 0 0 0 0 0 0 0 0 0 0 0 0	7 43 39 <b>TD</b> 7 5 0 0 0 0 0 0 0 0 0 0 12 8 <b>LG</b> 35 96 133 24 38
Kickoff Return Yards         Number of Returns         Average Return         Interception Return Yards         Number of Interceptions         Average Return         Number of Penalties         Penalty Yards         Fumbles (Lost)         Yards Returned         Total First Downs         By Rushing         By Penalty         Third Down Conversions         Percentage         Possession Time         Minutes per Game         SCORE BY QUARTERS         Notre Dame       72         St Opponent       31	660 26 25.4 13 15.7 59 584 18(6) 0 177 96 71 10 46/158 .291 333:46 20:21 333:46 20:21	$\begin{array}{c} 627\\ 32\\ 19.6\\ \\75\\ 15\\ 5.0\\ \\51\\ 473\\ 25(10)\\ 0\\ \\162\\ 100\\ 48\\ 14\\ 43/176\\ .244\\ 326:14\\ 29:39\\ 9\\ -232\\ 4\\ -160\\ \end{array}$	Koegel         Notre Dame .         Opponent         PASSING         Kiel         Koegel         Condeni         Bell         Grooms         P. Carter         Hunter         Mosley         Notre Dame .         Opponent         RECEIVING         Hunter         Howard         P. Carter         Masztak         Bell         Sweeney         Mosley	10 11 11 11 11 10 3 11 10 10 11 10 10 11 11 10 10	14 491 507 No. 151 92 1 1 1 1 1 1 1 1 1 1 1 252 243 PCC 288 17 14 13 11 9 7 7	66 1985 1829 Cmp. 67 50 1 1 0 0 0 0 0 1 120 114 Yds. 399 463 57 163 135 124 75	-4.7 4.0 3.6 Pct.1 .444 .543 1.000 1.000 .000 .000 .000 .000 1.000 1.000 .0000 .0000 .000 .000 .000 .0000 .000 .000 .000 .0000 .0000 .0000 .0000 .0000 .0000 .0000 .0000 .0000 .0000 .0000 .0000 .0000 .0000 .0000 .0000 .00000 .0000 .0000 .0000 .00000 .0000 .0000 .0000 .00000 .0000 .0000 .00000 .0000 .0000 .0000 .0000 .00000 .0000 .0000 .0000 .00000 .0000 .0000 .0000 .00000 .0000 .0000 .0000 .00000 .00000 .0000 .0000 .00000 .0000 .0000 .0000 .00000 .0000 .0000 .0000 .00000 .0000 .0000 .0000 .00000 .0000 .0000 .0000 .00000 .0000 .0000 .0000 .00000 .00000 .0000 .00000 .00000 .00000 .000000	1 1 1 1 1 1 1 1 1 1 1 1 1 1	0 7 2 936 6886 4 1 0 0 0 0 0 0 0 0 0 0 0 0 0	7 43 39 TD 7 5 0 0 0 0 0 0 0 0 0 0 12 8 LG 35 96 14 32 4 38 15
Kickoff Return Yards         Number of Returns         Average Return         Interception Return Yards         Number of Interceptions         Average Return         Number of Penalties         Penalty Yards         Fumbles (Lost)         Yards Returned         Total First Downs         By Rushing         By Penalty         Third Down Conversions         Percentage         Possession Time         Minutes per Game         SCORE BY QUARTERS         Notre Dame       72         St Opponent       31         36         TEAM SCORING         Total Points	660 26 25.4 13 15.7 59 584 18(6) 0 177 96 71 10 46/158 .291 333:46 20:21 333:46 20:21 40 6 39 5	$\begin{array}{c} 627\\ 32\\ 19.6\\ \\75\\ 15\\ 5.0\\ \\51\\ 473\\ 25(10)\\ 0\\ 162\\ 100\\ 48\\ 14\\ 43/176\\ .244\\ 326:14\\ 29:39\\ 9 - 232\\ 4 - 160\\ \\0PP\\ 160\\ \end{array}$	Koegel         Notre Dame .         Opponent         PASSING         Kiel         Koegel         Condeni         Bell         Grooms         P. Carter         Hunter         Howard         Notre Dame .         Opponent         Notre Dame .         Opponent         RECEIVING         Hunter         Howard         Mostextak         Bell         Sweeney         Mosley         Condeni	10 11 11 11 11 10 3 11 10 10 11 10 9 9 11 11 10 6 11 11 10 6 11 11 10 10 11 10 10 11 10 10	14 491 507 No. 151 92 1 1 1 1 1 1 1 1 1 1 252 243 PCC 288 17 14 13 111 9 7 4	66 1985 1829 Cmp. 67 50 1 1 0 0 0 0 0 1 120 114 Yds. 397 463 57 163 135 124 75 45 45 124 75 45 124 124 125 124 125 125 125 125 125 125 125 125	-4.7 4.0 3.6 Pct.] .444 .543 1.000 1.000 .000 .000 .000 .000 1.000 1.000 .476 .469 .445 .45	1 1 1 1 1 1 1 1 1 1 1 1 1 1	0 7 2 7 2 7 2 9 3 6 6 8 6 6 8 6 4 1 0 0 0 0 0 0 0 0 0 0 0 0 0	7 43 39 <b>TD</b> 7 5 0 0 0 0 0 0 0 0 0 0 0 0 0 0 0 0 0 0
Kickoff Return Yards         Number of Returns         Average Return         Interception Return Yards         Number of Interceptions         Average Return         Number of Penalties         Penalty Yards         Fumbles (Lost)         Yards Returned         Total First Downs         By Rushing         By Penalty         Third Down Conversions         Percentage         Possession Time         Minutes per Game         SCORE BY QUARTERS         Notre Dame       72         By Denent         31         36         TEAM SCORING         Total Points         Average	660 26 25.4 13 15.7 59 584 18(6) 0 177 96 71 10 46/158 .291 333:46 20:21 40 6 39 5 ND 232 21.1	$\begin{array}{c} 627\\ 32\\ 19.6\\ \\75\\ 15\\ 5.0\\ \\51\\ 473\\ 25(10)\\ 0\\ \\162\\ 100\\ 48\\ 14\\ 43/176\\ .244\\ 326:14\\ 29:39\\ 9\\ -232\\ 4\\ -160\\ \hline \\ OPP\\ 160\\ 14.5\\ \end{array}$	Koegel         Notre Dame .         Opponent         PASSING         Kiel         Koegel         Condeni         Bell         Grooms         P. Carter         Hunter         Mosley         Notre Dame .         Opponent         RECEIVING         Hunter         Howard         P. Carter         Masztak         Bell         Sweeney         Mosley	10 11 11 11 11 10 3 11 10 10 11 10 10 11 11 10 10	14 491 507 No. 151 92 1 1 1 1 1 1 1 1 1 1 1 252 243 PCC 288 17 14 13 11 9 7 7	66 1985 1829 Cmp. 67 50 1 1 0 0 0 0 0 1 120 114 Yds. 399 463 57 163 135 124 75	-4.7 4.0 3.6 Pct.] .444 .543 1.000 1.000 .000 .000 .000 .000 1.000 1.000 .476 .469 .445 .45	1 1 1 1 1 1 1 1 1 1 1 1 1 1	0 7 2 936 6886 4 1 0 0 0 0 0 0 0 0 0 0 0 0 0	7 43 39 TD 7 5 0 0 0 0 0 0 0 0 0 0 12 8 LG 35 96 14 32 4 38 15
Kickoff Return Yards         Number of Returns         Average Return         Interception Return Yards         Number of Interceptions         Average Return         Number of Penalties         Penalty Yards         Fumbles (Lost)         Yards Returned         Total First Downs         By Rushing         By Penalty         Third Down Conversions         Percentage         Possession Time         Minutes per Game         SCORE BY QUARTERS         Notre Dame       72         Store Dame         Store Dame         Total Points         Average         Total Points         Average	6600 26 25.4 13 15.7 59 584 18(6) 0 177 96 711 10 46/158 .291 333:46 20:21 333:46 20:21 40 6 39 5 ND 232 232 21.1 31	$\begin{array}{c} 627\\ 32\\ 19.6\\ \\75\\ 15\\ 5.0\\ \\51\\ 473\\ 25(10)\\ 0\\ \\162\\ 100\\ 48\\ 14\\ 43/176\\ .244\\ 326:14\\ 29:39\\ 9\\ - 232\\ 4\\ - 160\\ \hline 0PP\\ 160\\ 14.5\\ 20\\ \end{array}$	Koegel         Notre Dame .         Opponent         PASSING         Kiel         Koegel         Condeni         Bell         Grooms         P. Carter         Hunter         Howard         Notre Dame .         Opponent         Notre Dame .         Opponent         RECEIVING         Hunter         Howard         Mostextak         Bell         Sweeney         Mosley         Condeni	10 11 11 11 11 10 3 11 10 10 11 10 9 9 11 11 10 6 11 11 10 6 11 11 10 10 11 10 10 11 10 10	14 491 507 No. 151 92 1 1 1 1 1 1 1 1 1 1 252 243 PCC 288 17 14 13 111 9 7 4	66 1985 1829 Cmp. 67 50 1 1 0 0 0 0 0 1 120 114 Yds. 397 463 57 163 135 124 75 45 45 124 75 45 124 124 125 124 125 125 125 125 125 125 125 125	-4.7 4.0 3.6 Pct.] .444 .543 1.000 1.000 .4469 .445 .455	1 1 1 1 1 1 1 1 1 1 1 1 1 1	0 7 2 7 2 7 2 9 3 6 6 8 6 6 8 6 4 1 0 0 0 0 0 0 0 0 0 0 0 0 0	7 43 39 <b>TD</b> 7 5 0 0 0 0 0 0 0 0 0 0 0 0 0 0 0 0 0 0
Kickoff Return Yards         Number of Returns         Average Return         Interception Return Yards         Number of Interceptions         Average Return         Number of Penalties         Penalty Yards         Fumbles (Lost)         Yards Returned         Total First Downs         By Rushing         By Penalty         Third Down Conversions         Percentage         Possession Time         Minutes per Game         SCORE BY QUARTERS         Notre Dame       72         Dyponent       31         36         TEAM SCORING         Total Points         Average         Touchdowns         By Rushing	660 26 25.4 13 15.7 59 584 18(6) 0 177 96 71 10 46/158 .291 333:46 20:21 333:46 20:21 40 6 39 5 ND 232 232 21.1 31 17	$\begin{array}{c} 627\\ 32\\ 19.6\\ \\75\\ 15\\ 5.0\\ \\51\\ 473\\ 25(10)\\ 0\\ \\162\\ 100\\ 48\\ 14\\ 43/176\\ .244\\ 326:14\\ 29:39\\ 9\\ - 232\\ 4\\ - 160\\ \hline \\ OPP\\ 160\\ 14.5\\ 20\\ 12\\ \end{array}$	Koegel         Notre Dame .         Opponent         PASSING         Kiel         Koegel         Condeni         Bell         Grooms         P. Carter         Hunter         Mosley         Notre Dame .         Opponent         Opponent         Sweeney         Mosley         Sweeney         Mosley         Sweeney         Mosley         Sweeney         Mosley         Sweeney         Mosley         Soushka         Moriarty	10 G G 11 11 10 3 11 10 3 11 10 9 9 11 11 10 10 10 11 10 10 11 10 10	14 491 507 151 92 1 1 1 1 1 1 1 1 1 1 1 1 252 243 <b>PC</b> 288 17 14 13 11 9 7 7 4 3	66 1985 1829 Cmp. 67 50 1 1 0 0 0 0 0 0 1 1 1 0 0 0 0 1 1 1 1 2 0 1 1 1 1 2 1 2 3 1 2 3 3 5 1 2 3 3 5 1 2 3 3 5 1 2 3 5 1 1 1 1 1 1 1 1 1 1 1 1 1	-4.7 4.0 3.6 Pet.1 .444 .543 1.000 1.000 .000 .000 .000 1.0000 1.0000 1.0000 1.00000000	1 1 1 1 1 1 1 1 1 1 1 1 1 1	0 77 2 736 6886 4 1 0 0 0 0 	7 43 39 <b>TD</b> 7 5 0 0 0 0 0 0 0 0 0 0 0 0 0 0 0 0 0 0
Kickoff Return Yards         Number of Returns         Average Return         Interception Return Yards         Number of Interceptions         Average Return         Number of Penalties         Penalty Yards         Fumbles (Lost)         Yards Returned         Total First Downs         By Rushing         By Penalty         Third Down Conversions         Percentage         Possession Time         Minutes per Game         SCORE BY QUARTERS         Notre Dame       72         Stid Points         Average         Total Points         Average         Touchdowns         By Rushing         By Rushing	6600 26 25.4 13 15.7 59 584 18(6) 0 177 96 71 10 46/158 .291 333:46 20:21 333:46 20:21 40 6 39 5 ND 232 21.1 31 17 12	$\begin{array}{c} 627\\ 32\\ 19.6\\ \\75\\ 15\\ 5.0\\ \\51\\ 473\\ 25(10)\\ 0\\ \\162\\ 100\\ 48\\ 14\\ 43/176\\ .244\\ 326:14\\ 29:39\\ 9\\ -232\\ 4\\ -160\\ \hline0PP\\ 160\\ 14.5\\ 20\\ 12\\ 8\end{array}$	Koegel         Notre Dame .         Opponent         PASSING         Kiel         Koegel         Condeni         Bell         Grooms         P. Carter         Hunter         Mosley         Notre Dame .         Opponent         RECEIVING         Hunter         Howard         P. Carter         Masztak         Bell         Sweeney         Mosley         Goushka         Brooks	10 11 11 11 11 10 3 11 10 10 11 10 11 10 9 9 11 11 10 6 11 10 10 11 10 10 11 10 10 11 10 10	14 491 507 No. 151 92 1 1 1 1 1 1 1 1 1 1 1 2 52 2 43 7 7 4 4 3 3 3 3	66 1985 1829 Cmp. 67 50 1 1 0 0 0 0 0 0 1 1 20 114 120 114 Yds. 397 463 57 163 135 125 125 120 1 1 1 1 1 1 1 1 1 1 1 1 1	4.7 4.0 3.6 Pet.1 .444 .543 1.000 1.000 .000 .000 .000 1.000 1.000 1.000 .476 .469 .476 .469 .476 .469 .444 .543 .000 .476 .469 .412 .12. .12. .12. .12. .10. .000 .476 .425 .12. .13. .10. .10. .10. .000	1 1 1 1 1 1 1 1 1 1 1 1 1 1	0 7 2 7 9366 6886 4 1 0 0 0 0 0 	7 43 39 <b>TD</b> 7 5 0 0 0 0 0 0 0 0 0 0 0 0 0 0 0 0 0 0
Kickoff Return Yards         Number of Returns         Average Return         Interception Return Yards         Number of Interceptions         Average Return         Number of Penalties         Penalty Yards         Fumbles (Lost)         Yards Returned         Total First Downs         By Rushing         By Penalty         Third Down Conversions         Percentage         Possession Time         Minutes per Game         SCORE BY QUARTERS         Notre Dame       72         By Rushing         Store Dame         Total Points         Average         Touchdowns         By Rushing	660 26 25.4 204 13 15.7 59 584 18(6) 0 177 96 71 10 46/158 .291 333:46 20:21 333:46 20:21 40 6 39 5 ND 232 21.1 31 17 7 12 2	$\begin{array}{c} 627\\ 32\\ 19.6\\ \\75\\ 15\\ 5.0\\ \\51\\ 473\\ 25(10)\\ 0\\ \\162\\ 100\\ 48\\ 14\\ 43/176\\ .244\\ 326:14\\ 29:39\\ 9\\ -232\\ 4\\ -160\\ \hline0PP\\ 160\\ 14.5\\ 20\\ 12\\ 8\\ 0\\ \end{array}$	Koegel         Notre Dame .         Opponent         PASSING         Kiel         Koegel         Condeni         Bell         Grooms         P. Carter         Hunter         Howard         Notre Dame .         Opponent         Notre Dame .         Opponent         RECEIVING         Hunter         Howard         P. Carter         Masztak         Bell         Sweeney         Condeni         Boushka         Moriarty         Brooks         Adell	10 11 11 11 11 11 10 3 11 10 10 11 10 10 11 11 10 6 G G 11 11 10 10 11 11 10 10 11 11	14 491 507 No. 151 92 1 1 1 1 1 1 1 1 1 1 1 252 243 PCC 288 17 14 13 111 9 7 7 4 3 3 3 2	66 1985 1829 Cmp. 67 50 1 1 0 0 0 0 0 1 120 114 Yds. 397 463 57 163 135 124 52 30 22 22 30 22 12 12 14 15 15 15 15 15 15 15 15 15 15	-4.7 4.0 3.6 Pct.1 .444 .543 1.000 1.000 .000 .000 .000 .000 1.000 1.000 .00	1 1 1 1 1 1 1 1 1 1 1 1 1 1	0 77 2 9366 6886 4 1 0 0 0 0 0 0 0 0 0 0 0 0 0	7 43 39 <b>TD</b> 7 5 0 0 0 0 0 0 0 0 0 0 0 0 0 0 0 0 0 0
Kickoff Return Yards         Number of Returns         Average Return         Interception Return Yards         Number of Interceptions         Average Return         Number of Penalties         Penalty Yards         Fumbles (Lost)         Yards Returned         Total First Downs         By Rushing         By Penalty         Third Down Conversions         Percentage         Possession Time         Minutes per Game         SCORE BY QUARTERS         Notre Dame       72         Stid Points         Average         Total Points         Average         Touchdowns         By Rushing         By Rushing	660 26 25.4 204 13 15.7 59 584 18(6) 0 177 96 71 10 46/158 .291 333:46 20:21 333:46 20:21 40 6 39 5 ND 232 21.1 31 17 7 12 2	$\begin{array}{c} 627\\ 32\\ 19.6\\ \\75\\ 15\\ 5.0\\ \\51\\ 473\\ 25(10)\\ 0\\ \\162\\ 100\\ 48\\ 14\\ 43/176\\ .244\\ 326:14\\ 29:39\\ 9\\ -232\\ 4\\ -160\\ \hline0PP\\ 160\\ 14.5\\ 20\\ 12\\ 8\\ 0\\ \end{array}$	Koegel         Notre Dame .         Opponent         PASSING         Kiel         Koegel         Condeni         Bell         Grooms         P. Carter         Hunter         Howard         Mosley         RECEIVING         Hunter         Howard         P. Carter         Mosley         Mosley         Sweeney         Mosley         Boushka         Moriarty         Brooks         Buchanan	10 11 11 11 11 11 10 3 11 10 3 11 10 9 9 11 11 10 10 9 9 11 11 10 10 10 11 10 10 11 10 10	14 491 507 No. 151 92 1 1 1 1 1 1 1 1 1 1 1 252 243 <b>PC</b> 28 17 4 13 11 9 7 7 4 3 3 2 2 2	66 1985 1829 Cmp. 67 50 1 1 0 0 0 0 0 1 120 114 Yds. 397 463 57 163 135 124 75 455 226 307 124 756 124 124 124 124 125 125 126 126 127 120 11 120 124 124 124 124 124 124 124 124	-4.7 4.0 3.6 Pct.1 .444 .543 1.000 1.000 .000 .000 .000 .000 .000 1.000 1.000 .00	1 1 1 1 1 1 1 1 1 1 1 1 1 1	0 7 2 7 2 7 3 6 6 6 6 6 6 6 6 6 6 6 6 6	7 43 39 <b>TD</b> 7 5 0 0 0 0 0 0 0 0 0 0 0 0 0 0 0 0 0 0
Kickoff Return Yards         Number of Returns         Average Return         Interception Return Yards         Number of Interceptions         Average Return         Number of Penalties         Penalty Yards         Fumbles (Lost)         Yards Returned         Total First Downs         By Rushing         By Penalty         Third Down Conversions         Percentage         Possession Time         Minutes per Game         SCORE BY QUARTERS         Notre Dame       72         Opponent       31         36         TEAM SCORING         Touchdowns         By Rushing         By Rushing         By Rushing         By Rushing         By Rushing         By Returns         By Recovery	6600 26 25.4 . 204 13 15.7 59 584 18(6) 0 0 177 96 71 10 46/158 .291 333:46 20:21 333:46 20:21 40 6 39 5 ND 232 21:1 31 177 20 20 20 20 20 20 20 20 20 20 20 20 20	$\begin{array}{c} 627\\ 32\\ 19.6\\ \\75\\ 15\\ 5.0\\ \\51\\ 473\\ 25(10)\\ 0\\ \\162\\ 100\\ 48\\ 14\\ 43/176\\ .244\\ 326:14\\ 29:39\\ 9\\ -232\\ 4\\ -160\\ \hline0PP\\ 160\\ 14.5\\ 20\\ 12\\ 8\\ 0\\ \end{array}$	Koegel         Notre Dame .         Opponent         PASSING         Kiel         Koegel         Condeni         Bell         Grooms         P. Carter         Hunter         Mosley         Notre Dame .         Opponent         Opponent         Sweeney         Mosley         Sweeney         Mosley         Sweeney         Mosley         Sweeney         Mosley         Sweeney         Mosley         Sweeney         Mosley         Suchanan         Kiel	10 11 11 11 11 11 10 3 11 10 3 11 10 9 9 11 11 10 10 9 9 11 11 10 10 10 11 10 10 11 10 10	14 491 507 No. 151 92 1 1 1 1 1 1 1 252 243 7 7 4 4 3 3 3 2 2 2 2 2	66 1985 1829 Cmp. 67 50 1 1 0 0 0 0 0 1 1 1 0 0 0 0 1 1 1 1 20 114 120 114 120 114 120 114 120 124 52 53 53 54 54 54 54 55 50 1 1 1 50 50 1 1 1 1 1 1 1 1 1 1 1 1 1	-4.7 4.0 3.6 Pct.] .444 .543 1.000 1.000 .000 .000 .000 .000 .000 1.000 .4469 .445 .445 .445 .45	1 1 1 1 1 1 1 1 1 1 1 1 1 1	0 7 2 7 2 7 3 3 6 3 6 3 6 3 5 6 3 6 3 5 6 3 7 7 7 7 7 8 7 8 7 8 7 7 7 8 7 7 7 7 7 7 7 7 7 7 7 7 7	7 43 39 <b>TD</b> 7 5 0 0 0 0 0 0 0 0 0 0 0 0 0 0 0 0 12 8 <b>LG</b> 35 964 33 24 38 152 20 11 10 6 1
Kickoff Return Yards         Number of Returns         Average Return         Interception Return Yards         Number of Interceptions         Average Return         Number of Penalties         Penalty Yards         Fumbles (Lost)         Yards Returned         Total First Downs         By Rushing         By Passing         By Penalty         Third Down Conversions         Percentage         Possession Time         Minutes per Game         SCORE BY QUARTERS         Notre Dame       72         Opponent       31         36         TEAM SCORING         Total Points         Average         Touchdowns         By Rushing         By Returns         By Returns         By Returns         By Recovery         Field Goals (Made-Att.)	660 26 25.4 204 13 15.7 59 584 18(6) 0 177 96 71 10 46/158 .291 333:46 20:21 333:46 20:21 333:46 20:21 333:46 20:21 10 333:45 20 21 11 10 17 17 10 20 20 20 21 21 21 21 20 20 20 21 21 21 21 20 20 20 21 21 21 21 20 20 20 21 21 21 21 20 20 20 21 21 20 20 20 20 20 20 20 20 20 20 20 20 20	$\begin{array}{c} 627\\ 32\\ 19.6\\ \\75\\ 15\\ 5.0\\ \\51\\ 473\\ 25(10)\\ 0\\ \\162\\ 100\\ 48\\ 14\\ 43/176\\ .244\\ 326:14\\ 29:39\\ 9\\ - 232\\ 4\\ - 160\\ \hline 0PP\\ 160\\ 14.5\\ 20\\ 12\\ 8\\ 0\\ 0\\ 8/14\\ \end{array}$	Koegel         Notre Dame .         Opponent         PASSING         Kiel         Koegel         Condeni         Bell         Grooms         P. Carter         Hunter         Howard         Opponent         Notre Dame         Opponent         Notre Dame         Opponent         Notre Dame         Opponent         Notre Dame         Opponent         Sweeney         Mosley         Sweeney         Boushka         Moriarty         Brooks         Adell            Mishler	10 11 11 11 11 10 3 11 10 10 11 11 10 9 9 11 11 10 6 11 11 10 10 11 10 10 11 10 11 10 11 10 11 10 11 10 11 10 11 10 11 10 11 10 11 10 11 10 11 10 10	14 491 507 No. 151 92 1 1 1 1 1 1 1 1 1 1 1 1 2 52 2 43 7 7 4 4 3 3 2 2 2 2 2 1	66 1985 1829 Cmp. 67 50 1 1 0 0 0 0 0 0 0 0 0 0 0 0 0	-4.7 4.0 3.6 Pet.1 .444 .543 1.000 1.000 .000 .000 .000 .000 .000 1.000 1.000 .00	1 1 1 1 1 1 1 1 1 1 1 1 1 1	0 72 73 6686 6686 4 1 0 0 0 0 0 624 399 0 1 1 1 1 0 0 0 0 0 0 0 0 0 0 0 0 0 0	7 43 39 <b>TD</b> 7 5 0 0 0 0 0 0 0 0 0 0 0 0 0 0 0 0 0 0
Kickoff Return Yards         Number of Returns         Average Return         Interception Return Yards         Number of Interceptions         Average Return         Number of Penalties         Penalty Yards         Fumbles (Lost)         Yards Returned         Total First Downs         By Rushing         By Penalty         Third Down Conversions         Percentage         Possession Time         Minutes per Game         SCORE BY QUARTERS         Notre Dame       72         Store Dame         Total Points         Average         Touchdowns         By Rushing         By Resing         By Returns	6600 26 25.4 13 15.7 59 584 18(6) 0 177 96 71 10 46/158 .291 333:46 20:21 333:46 20:21 333:46 20:21 40 6 39 5 ND 232 21.1 31 17 12 20 20 21.1 31 5 7 10 40 6 39 5 8 40 20 20 20 20 20 20 20 20 20 20 20 20 20	$\begin{array}{c} 627\\ 32\\ 19.6\\ \\75\\ 15\\ 5.0\\ \\51\\ 473\\ 25(10)\\ 0\\ \\162\\ 100\\ 48\\ 14\\ 43/176\\ .244\\ 326:14\\ 29:39\\ 9\\ -232\\ 4\\ -160\\ 0\\ 14.5\\ 20\\ 14.5\\ 20\\ 12\\ 8\\ 0\\ 0\\ 8/14\\ 0\\ \end{array}$	Koegel         Notre Dame .         Opponent         PASSING         Kiel         Koegel         Condeni         Bell         Grooms         P. Carter         Hunter         Mosley         Notre Dame .         Opponent         Opponent         Sweeney         Mosley         Sweeney         Mosley         Sweeney         Mosley         Sweeney         Mosley         Sweeney         Mosley         Sweeney         Mosley         Suchanan         Kiel	10 11 11 11 11 11 10 3 11 10 3 11 10 9 9 11 11 10 10 9 9 11 11 10 10 10 11 10 10 11 10 10	14 491 507 No. 151 92 1 1 1 1 1 1 1 252 243 7 7 4 4 3 3 3 2 2 2 2 2	66 1985 1829 Cmp. 67 50 1 1 0 0 0 0 0 1 1 1 0 0 0 0 1 1 1 1 20 114 120 114 120 114 120 114 120 124 52 53 53 54 54 54 54 55 50 1 1 1 50 50 1 1 1 1 1 1 1 1 1 1 1 1 1	-4.7 4.0 3.6 Pet.1 .444 .543 1.000 .000 .000 .000 .000 1.0000 1.000 1.000 1.000 1.000 1.0000 1.0000 1.000 1.0	1 1 1 1 1 1 1 1 1 1 1 1 1 1	0 7 2 7 2 7 3 3 6 3 6 3 5 6 3 6 3 6 3 5 6 3 5 3 9 9 9 9 9 9 9 9 9 9 9 9 9	7 43 39 <b>TD</b> 7 5 0 0 0 0 0 0 0 0 0 0 0 0 0 0 0 0 12 8 <b>LG</b> 35 964 33 24 38 152 20 11 10 6 1
Kickoff Return Yards         Number of Returns         Average Return         Interception Return Yards         Number of Interceptions         Average Return         Number of Penalties         Penalty Yards         Fumbles (Lost)         Yards Returned         Total First Downs         By Rushing         By Passing         By Penalty         Third Down Conversions         Percentage         Possession Time         Minutes per Game         SCORE BY QUARTERS         Notre Dame       72         Opponent       31         36         TEAM SCORING         Touchdowns         By Rushing         By Rushing         By Rushing         By Rushing         By Rushing         By Returns         By Returns <t< td=""><td>6600 26 25.4 13 15.7 59 584 18(6) 0 177 96 71 10 46/158 .291 333:46 20:21 333:46 20:21 333:46 20:21 333:46 20:21 10 40 6 39 5 ND 232 21.1 31 177 00 639 5 232 21.1 31 177 20 232 21.1 31 31 31 31 31 31 31 32 32 32 30 32 32 30 32 32 32 32 32 32 32 32 32 32 32 32 32</td><td><math display="block">\begin{array}{c} 627\\ 32\\ 19.6\\ \\75\\ 15\\ 5.0\\ \\51\\ 473\\ 25(10)\\ 0\\ \\162\\ 100\\ 48\\ 14\\ 43/176\\ .244\\ 326:14\\ 29:39\\ 9\\ -232\\ 4\\ -160\\ 0\\ 14.5\\ 20\\ 12\\ 8\\ 0\\ 0\\ 8/14\\ 0\\ 14/15\\ \end{array}</math></td><td>Koegel         Notre Dame .         Opponent         PASSING         Kiel         Koegel         Condeni         Bell         Grooms         P. Carter         Hunter         Mosley         Notre Dame .         Opponent         Opponent         Sweeney         Mosley         Sweeney         Mosley         Sweeney         Mosley         Sweeney         Mosley         Sweeney         Mosley         Sweeney         Mosley         Suchanan         Kiel         Mishler         Tripp</td><td>10 11 11 11 11 11 10 3 11 10 3 11 10 9 9 11 11 10 6 11 10 10 9 9 11 11 10 10 9 9 11 11 10 10 11 10 10 11 10 10</td><td>14 491 507 No. 151 92 1 1 1 1 1 1 1 1 1 1 1 1 1 1 1 1 1 2 52 243 7 7 14 4 3 3 3 2 2 2 2 1 1</td><td>66 1985 1829 Cmp. 67 50 1 1 0 0 0 0 0 1 1 1 0 0 0 0 1 1 1 1 20 114 120 114 120 114 120 114 120 114 120 114 120 124 50 50 0 0 0 0 0 0 1 1 1 1 1 0 0 0 0 0 1 1 1 1 1 1 0 0 0 0 0 0 1 1 1 1 1 0 0 0 0 0 1 1 1 1 1 0 0 0 0 0 1 1 1 1 1 1 1 1 1 1 1 1 1</td><td>-4.7 4.0 3.6 Pct.] .444 .543 1.000 1.000 .449 .449 .449 .449 .449 .449 .451 .455 .459 .550 .500 .550 .500 .550 .500 .550 .55</td><td>1 1 1 1 1 1 1 1 1 1 1 1 1 1</td><td>0 7 2 7 2 9 9 6 8 6 4 1 0 0 0 0 0 0 0 0 0 0 0 0 0</td><td>7       43         43       39         TD       7         5       0         0       0         0       0         12       8         LG       35         96       14         38       15         21       1         10       6         1       25         10       6</td></t<>	6600 26 25.4 13 15.7 59 584 18(6) 0 177 96 71 10 46/158 .291 333:46 20:21 333:46 20:21 333:46 20:21 333:46 20:21 10 40 6 39 5 ND 232 21.1 31 177 00 639 5 232 21.1 31 177 20 232 21.1 31 31 31 31 31 31 31 32 32 32 30 32 32 30 32 32 32 32 32 32 32 32 32 32 32 32 32	$\begin{array}{c} 627\\ 32\\ 19.6\\ \\75\\ 15\\ 5.0\\ \\51\\ 473\\ 25(10)\\ 0\\ \\162\\ 100\\ 48\\ 14\\ 43/176\\ .244\\ 326:14\\ 29:39\\ 9\\ -232\\ 4\\ -160\\ 0\\ 14.5\\ 20\\ 12\\ 8\\ 0\\ 0\\ 8/14\\ 0\\ 14/15\\ \end{array}$	Koegel         Notre Dame .         Opponent         PASSING         Kiel         Koegel         Condeni         Bell         Grooms         P. Carter         Hunter         Mosley         Notre Dame .         Opponent         Opponent         Sweeney         Mosley         Sweeney         Mosley         Sweeney         Mosley         Sweeney         Mosley         Sweeney         Mosley         Sweeney         Mosley         Suchanan         Kiel         Mishler         Tripp	10 11 11 11 11 11 10 3 11 10 3 11 10 9 9 11 11 10 6 11 10 10 9 9 11 11 10 10 9 9 11 11 10 10 11 10 10 11 10 10	14 491 507 No. 151 92 1 1 1 1 1 1 1 1 1 1 1 1 1 1 1 1 1 2 52 243 7 7 14 4 3 3 3 2 2 2 2 1 1	66 1985 1829 Cmp. 67 50 1 1 0 0 0 0 0 1 1 1 0 0 0 0 1 1 1 1 20 114 120 114 120 114 120 114 120 114 120 114 120 124 50 50 0 0 0 0 0 0 1 1 1 1 1 0 0 0 0 0 1 1 1 1 1 1 0 0 0 0 0 0 1 1 1 1 1 0 0 0 0 0 1 1 1 1 1 0 0 0 0 0 1 1 1 1 1 1 1 1 1 1 1 1 1	-4.7 4.0 3.6 Pct.] .444 .543 1.000 1.000 .449 .449 .449 .449 .449 .449 .451 .455 .459 .550 .500 .550 .500 .550 .500 .550 .55	1 1 1 1 1 1 1 1 1 1 1 1 1 1	0 7 2 7 2 9 9 6 8 6 4 1 0 0 0 0 0 0 0 0 0 0 0 0 0	7       43         43       39         TD       7         5       0         0       0         0       0         12       8         LG       35         96       14         38       15         21       1         10       6         1       25         10       6
Kickoff Return Yards         Number of Returns         Average Return         Interception Return Yards         Number of Interceptions         Average Return         Number of Penalties         Penalty Yards         Fumbles (Lost)         Yards Returned         Total First Downs         By Rushing         By Passing         By Penalty         Third Down Conversions         Percentage         Possession Time         Minutes per Game         SCORE BY QUARTERS         Notre Dame       72         Opponent       31         36         TEAM SCORING         Touchdowns         By Rushing         By Rushing         By Rushing         By Rushing         By Recovery         Field Goals (Made-Att.)         Safeties         PAT—Kick         PAT—Kick	660 26 25.4 13 15.7 59 584 18(6) 0 177 96 71 10 46/158 .291 333:46 20:21 333:46 20:21 40 6 39 5 5 ND 232 21:1 1 17 12 22 21:1 31 177 12 22 21:1 31 31 5 7 7 1 10 232 21:1 31 31 5 7 7 1 10 20 20 20 33 3 3 3 3 3 3 3 3 3 3 3 3 3	$\begin{array}{c} 627\\ 32\\ 19.6\\ \\75\\ 15\\ 5.0\\ \\51\\ 473\\ 25(10)\\ 0\\ \\162\\ 100\\ 48\\ 14\\ 43/176\\ .244\\ 326:14\\ 29:39\\ 9\\ -232\\ 4\\ -160\\ \hline0\\ PP\\ 160\\ 14.5\\ 20\\ 12\\ 8\\ 0\\ 0\\ 8/14\\ 4\\ 0\\ 14/15\\ 0/1\\ \end{array}$	Koegel         Notre Dame .         Opponent         PASSING         Kiel         Koegel         Condeni         Bell         Grooms         P. Carter         Hunter         Mosley         Notre Dame .         Opponent         Notre Dame .         Opponent         Sweeney         Mosley         Sweeney         Boushka         Moriarty         Brooks         Adell         Mishler         Tripp         Notre Dame .	10 11 11 11 11 10 3 11 10 10 11 10 10 11 10 9 9 11 11 10 6 11 10 10 11 10 10 11 10 10 11 10 10	14 491 507 No. 151 92 1 1 1 1 1 1 1 1 1 1 1 2 52 2 43 7 7 4 4 3 3 2 2 2 2 2 1 1 1 9 7 7 4 4 3 3 3 2 2 2 2 2 1 1 1 1 3 1 1 1 1 1 1 1	66 1985 1829 Cmp. 67 50 1 1 0 0 0 0 0 0 0 0 0 0 0 0 0	-4.7 4.0 3.6 Pet.1 .444 .543 1.000 .000 .000 .000 .000 .000 1.000 1.000 .0000 .00	1 1 1 1 1 1 1 1 1 1 1 1 1 1 1 1	0 72 73 6686 4 1 0 0 0 0 0 3 624 399 0 1 1 1 1 0 0 0 0 0 0 1 1 2 0 0 0 0 1 1 2 2 3 0 1 1 2 2 3 0 1 6 686 1 1 1 1 1 1 1 1 1 1 1 1 1 1 1 1	7 43 39 TD 7 5 0 0 0 0 0 0 0 0 0 0 0 0 0 0 0 0 0 0 0
Kickoff Return Yards         Number of Returns         Average Return         Interception Return Yards         Number of Interceptions         Average Return         Number of Penalties         Penalty Yards         Fumbles (Lost)         Yards Returned         Total First Downs         By Rushing         By Passing         By Penalty         Third Down Conversions         Percentage         Possession Time         Minutes per Game         SCORE BY QUARTERS         Notre Dame       72         Opponent       31         36         TEAM SCORING         Touchdowns         By Rushing         By Rushing         By Rushing         By Rushing         By Rushing         By Returns         By Returns <t< td=""><td>660 26 25.4 13 15.7 59 584 18(6) 0 177 96 71 10 46/158 .291 333:46 20:21 333:46 20:21 40 6 39 5 5 ND 232 21:1 1 17 12 22 21:1 31 177 12 22 21:1 31 31 5 7 7 1 10 232 21:1 31 31 5 7 7 1 10 20 20 20 33 3 3 3 3 3 3 3 3 3 3 3 3 3</td><td><math display="block">\begin{array}{c} 627\\ 32\\ 19.6\\ \\75\\ 15\\ 5.0\\ \\51\\ 473\\ 25(10)\\ 0\\ \\162\\ 100\\ 48\\ 14\\ 43/176\\ .244\\ 326:14\\ 29:39\\ 9\\ -232\\ 4\\ -160\\ 0\\ 14.5\\ 20\\ 12\\ 8\\ 0\\ 0\\ 8/14\\ 0\\ 14/15\\ \end{array}</math></td><td>Koegel         Notre Dame .         Opponent         PASSING         Kiel         Koegel         Condeni         Bell         Grooms         P. Carter         Hunter         Mosley         Notre Dame .         Opponent         Opponent         Sweeney         Mosley         Sweeney         Mosley         Sweeney         Mosley         Sweeney         Mosley         Sweeney         Mosley         Sweeney         Mosley         Suchanan         Kiel         Mishler         Tripp</td><td>10 11 11 11 11 11 10 3 11 10 3 11 10 9 9 11 11 10 6 11 10 10 9 9 11 11 10 10 9 9 11 11 10 10 11 10 10 11 10 10</td><td>14 491 507 No. 151 92 1 1 1 1 1 1 1 1 1 1 1 1 1 1 1 1 1 2 52 243 7 7 14 4 3 3 3 2 2 2 2 1 1</td><td>66 1985 1829 Cmp. 67 50 1 1 0 0 0 0 0 1 1 1 0 0 0 0 1 1 1 1 20 114 120 114 120 114 120 114 120 114 120 114 120 124 50 50 0 0 0 0 0 0 1 1 1 1 1 0 0 0 0 0 1 1 1 1 1 1 0 0 0 0 0 0 1 1 1 1 1 1 0 0 0 0 0 1 1 1 1 1 0 0 0 0 0 1 1 1 1 1 1 1 1 1 1 1 1 1</td><td>-4.7 4.0 3.6 Pet.1 .444 .543 1.000 .000 .000 .000 .000 .000 1.000 1.000 .0000 .00</td><td>1 1 1 1 1 1 1 1 1 1 1 1 1 1 1 1</td><td>0 7 2 7 2 9 9 6 8 6 4 1 0 0 0 0 0 0 0 0 0 0 0 0 0</td><td>7       43         43       39         TD       7         5       0         0       0         0       0         12       8         LG       35         96       14         38       15         21       1         10       6         1       25         10       6</td></t<>	660 26 25.4 13 15.7 59 584 18(6) 0 177 96 71 10 46/158 .291 333:46 20:21 333:46 20:21 40 6 39 5 5 ND 232 21:1 1 17 12 22 21:1 31 177 12 22 21:1 31 31 5 7 7 1 10 232 21:1 31 31 5 7 7 1 10 20 20 20 33 3 3 3 3 3 3 3 3 3 3 3 3 3	$\begin{array}{c} 627\\ 32\\ 19.6\\ \\75\\ 15\\ 5.0\\ \\51\\ 473\\ 25(10)\\ 0\\ \\162\\ 100\\ 48\\ 14\\ 43/176\\ .244\\ 326:14\\ 29:39\\ 9\\ -232\\ 4\\ -160\\ 0\\ 14.5\\ 20\\ 12\\ 8\\ 0\\ 0\\ 8/14\\ 0\\ 14/15\\ \end{array}$	Koegel         Notre Dame .         Opponent         PASSING         Kiel         Koegel         Condeni         Bell         Grooms         P. Carter         Hunter         Mosley         Notre Dame .         Opponent         Opponent         Sweeney         Mosley         Sweeney         Mosley         Sweeney         Mosley         Sweeney         Mosley         Sweeney         Mosley         Sweeney         Mosley         Suchanan         Kiel         Mishler         Tripp	10 11 11 11 11 11 10 3 11 10 3 11 10 9 9 11 11 10 6 11 10 10 9 9 11 11 10 10 9 9 11 11 10 10 11 10 10 11 10 10	14 491 507 No. 151 92 1 1 1 1 1 1 1 1 1 1 1 1 1 1 1 1 1 2 52 243 7 7 14 4 3 3 3 2 2 2 2 1 1	66 1985 1829 Cmp. 67 50 1 1 0 0 0 0 0 1 1 1 0 0 0 0 1 1 1 1 20 114 120 114 120 114 120 114 120 114 120 114 120 124 50 50 0 0 0 0 0 0 1 1 1 1 1 0 0 0 0 0 1 1 1 1 1 1 0 0 0 0 0 0 1 1 1 1 1 1 0 0 0 0 0 1 1 1 1 1 0 0 0 0 0 1 1 1 1 1 1 1 1 1 1 1 1 1	-4.7 4.0 3.6 Pet.1 .444 .543 1.000 .000 .000 .000 .000 .000 1.000 1.000 .0000 .00	1 1 1 1 1 1 1 1 1 1 1 1 1 1 1 1	0 7 2 7 2 9 9 6 8 6 4 1 0 0 0 0 0 0 0 0 0 0 0 0 0	7       43         43       39         TD       7         5       0         0       0         0       0         12       8         LG       35         96       14         38       15         21       1         10       6         1       25         10       6

PUNTING	G	No.	Yds.	Avg.	LP
Kiel	11 2	73 1	2914 44	39.9 44.0	56 44
Notre Dame	- 11	74	2958	40.0	56
Opponent	11	84	3329	39.6	60
	-				
PUNT RETURN	S No.	Yds.	Avg.	TD	LG
Duerson	32	221	6.9	0	23
Krimm	1	5 4	5.0 <sup>-</sup> 4.0	0	5 4
Spielmaker				0	
Notre Dame Opponent	34 36	230 213	6.8 5.9	0	23 38
KICKOFF RETU	JRNS No.	Yds.	Avg.	TD	LG
Bell	13	371	28.5	1	98
Howard	6	162 75	27.0 25.0	0 0	56 36
Duerson	3 1	26	25.0	0	26
Sweeney	1	22	22.0	0	22
Krimm	2	4	2.0	0	3
Notre Dame	26	660 627	25.4 19.6	1 0	98 51
Opponent	32	027	19.0	U	51
INTERCEPTIO				-	• ~
Zavaanin	No. 3	Yds. 27	Avg. 9.0	TD 0	LG 27
Zavagnin Duerson	2	88	9.0 44.0	1	88
Crable	2 2	60 26	30.0	0 0	33
Krimm Toran	2	26 3	13.0 1.5	0	15 3
Brown	1	0	0.0	0	0
Johnson	1	0.	0.0	0	0
Notre Dame	13	204	15.7	1 0	88
Opponent	15	75	5.0	U	29
			•		
DEFENSIVE ST					
	*TM7	[ <b>1Yds.</b>	PBU	FR	вк
		[ <b>lYds.</b> 16-54 6-21	PBU 3 4	FR 2 0	ВК 0 0
Crable Zavagnin Griffith	*TM7 167 94 63	16-54 6-21 6-23	3 4 5	2 0 3	0 0 0
Crable Zavagnin Griffith Clasby	*TM7 167 94 63 56	16-54 6-21 6-23 4-14	3 4 5 2	2 0 3 0	0 0 0 0
Crable Zavagnin Griffith Clasby Duerson Toran	*TM1 167 94 63 56 55 54	16-54 6-21 6-23 4-14 3-8 2-9	3 4 5 2 5 4	2 0 3 0 0 0	0 0 0 0 0
Crable Zavagnin Griffith Clasby Duerson Toran Marshall	*TM7 167 94 63 56 55 54 44	16-54 6-21 6-23 4-14 3-8 2-9 9-39	3 4 5 2 5 4 0	2 0 3 0 0 0 1	0 0 0 0 0 0
Crable Zavagnin Griffith Clasby Duerson Toran	*TM1 167 94 63 56 55 54	16-54 6-21 6-23 4-14 3-8 2-9	3 4 5 2 5 4	2 0 3 0 0 0	0 0 0 0 0
Crable Zavagnin Griffith Clasby Duerson Toran Marshall Krimm Bone Rudzinski	*TM7 167 94 63 56 55 54 44 38 36 35	16-54 6-21 6-23 4-14 3-8 2-9 9-39 0-0 0-0 2-13	3 4 5 2 5 4 0 7 1 0	2 0 3 0 0 0 1 0 0 1	0 0 0 0 0 0 0 0
Crable Zavagnin Griffith Clasby Duerson Toran Marshall Krimm Bone Rudzinski Autry	*TM7 167 94 63 56 55 54 44 38 36 35 30	16-54 6-21 6-23 4-14 3-8 2-9 9-39 0-0 0-0 2-13 3-30	3 4 5 2 5 4 0 7 1 0 2	2 0 3 0 0 0 1 0 1 0	0 0 0 0 0 0 0 0 0 0
Crable Zavagnin Griffih Clasby Duerson Toran Marshall Krimm Bone Rudzinski Autry Belden Naylor	*TM7 167 94 63 56 55 54 44 38 36 35 30 27 26	16-54 6-21 6-23 4-14 3-8 2-9 9-39 0-0 0-0 2-13 3-30 6-36 0-0	3 4 5 2 5 4 0 7 1 0 2 0 0	2 0 3 0 0 0 1 0 0 1 0 0 0	0 0 0 0 0 0 0 0 0 0 0 0 0 0 0
Crable Zavagnin Griffith Clasby Duerson Toran Marshall Krimm Bone Rudzinski Autry Belden Naylor Johnson	*TM7 167 94 63 56 55 54 44 38 36 35 30 27 26 22	16-54 6-21 6-23 4-14 3-8 2-9 9-39 0-0 0-0 2-13 3-30 6-36 0-0 0-0	3 4 5 2 5 4 0 7 1 0 2 0 0 2	2 0 3 0 0 0 1 0 0 1 0 0 0 2	0 0 0 0 0 0 0 0 0 0 0 0 0 0 0 0
Crable Zavagnin Griffih Clasby Duerson Toran Marshall Krimm Bone Rudzinski Autry Belden Naylor	*TM7 167 94 63 56 55 54 44 38 36 35 30 27 26	16-54 6-21 6-23 4-14 3-8 2-9 9-39 0-0 0-0 2-13 3-30 6-36 0-0	3 4 5 2 5 4 0 7 1 0 2 0 0	2 0 3 0 0 0 1 0 0 1 0 0 0	0 0 0 0 0 0 0 0 0 0 0 0 0 0 0
Crable Zavagnin Griffith Clasby Duerson Marshall Krimm Bone Rudzinski Autry Belden Naylor Johnson Gramke Brown Gann	*TM7 167 94 63 56 55 54 44 38 36 35 30 27 26 22 21 15 12	16-54 6-21 6-23 4-14 3-8 2-9 9-39 0-0 0-0 2-13 3-30 6-36 0-0 0-0 2-13 0-0 0-0 2-13 0-0 0-0	3 4 5 2 5 4 0 7 1 0 2 0 0 2 1 2 0	2 0 3 0 0 0 1 0 0 1 0 0 2 0 0 0 0 0	0 0 0 0 0 0 0 0 0 0 0 0 0 0 0 0 0 0 0
Crable Zavagnin Griffith Clasby Duerson Toran Marshall Krimm Bone Rudzinski Autry Belden Naylor Johnson Gramke Bock	*TM7 167 94 63 56 55 54 44 38 36 35 30 27 26 22 21 15 12 11	16-54 6-21 6-23 4-14 3-8 2-9 9-39 0-0 0-0 2-13 3-30 6-36 0-0 0-0 2-13 0-0 0-0 0-0 0-0	3 4 5 2 5 4 0 7 1 0 2 0 0 2 1 2 0 0	2 0 3 0 0 0 1 0 0 1 0 0 2 0 0 0 0 0 0 0 0	0 0 0 0 0 0 0 0 0 0 0 0 0 0 0 0 0 0 0
Crable Zavagnin Griffith Clasby Duerson Toran Marshall Krimm Bone Rudzinski Autry Belden Naylor Johnson Gramke Brown Gann Bock Larkin	*TM7 167 94 63 56 55 54 44 38 36 35 30 27 26 22 21 15 12	16-54 6-21 6-23 4-14 3-8 2-9 9-39 0-0 0-0 2-13 3-30 6-36 0-0 0-0 2-13 0-0 0-0 2-13 0-0 0-0	3 4 5 2 5 4 0 7 1 0 2 0 0 2 1 2 0	2 0 3 0 0 0 1 0 0 1 0 0 2 0 0 0 0 0	0 0 0 0 0 0 0 0 0 0 0 0 0 0 0 0 0 0 0
Crable Zavagnin Griffith Clasby Duerson Toran Marshall Krimm Bone Rudzinski Autry Belden Naylor Johnson Gramke Brown Gann Bock Larkin Shields M. Golic	*TMT 167 94 63 55 55 54 44 38 36 35 30 27 26 22 21 15 12 11 10 6 6	16-54 6-21 6-23 4-14 3-8 2-9 9-39 0-0 0-0 2-13 3-30 6-36 0-0 0-0 2-13 0-0 0-0 2-13 0-0 0-0 1-15 0-0 0-0	3 4 5 2 5 4 0 7 1 0 2 0 0 2 1 2 0 0 0 0 0 0 0 0 0	2 0 3 0 0 0 1 0 0 0 0 0 0 0 0 0 0 0 0 0 0	
Crable Zavagnin Criffith Clasby Duerson Toran Marshall Krimm Bone Rudzinski Autry Belden Naylor Johnson Gramke Brown Gann Bock Larkin Shields M. Golic Moriarty	*TMT 167 94 63 56 55 54 44 38 36 35 30 27 26 22 21 15 12 11 10 6 6 5 5	16-54 6-21 6-23 4-14 3-8 2-9 9-39 0-0 0-0 2-13 3-30 6-36 0-0 0-0 2-13 0-0 0-0 1-15 0-0	3 4 5 2 5 4 0 7 1 0 2 0 0 2 1 2 0 0 0 0 0 0 0 0	2 0 3 0 0 0 1 0 0 0 0 0 0 0 0 0 0 0 0 0 0	
Crable Zavagnin Griffith Clasby Duerson Toran Marshall Krimm Bone Rudzinski Autry Belden Naylor Johnson Gramke Brown Gramke Brown Gann Bock Larkin Shields Moriarty Kramer M. Carter	*TMT 167 94 63 56 55 54 44 38 36 35 30 27 26 6 22 21 15 12 11 0 6 5 5 5 5 5 5 5 5 5 5 5 5 5	16-54 6-21 6-23 4-14 3-8 2-9 9-39 0-0 0-0 2-13 3-30 6-36 0-0 0-0 2-13 0-0 0-0 2-13 0-0 0-0 1-15 0-0 0-0 1-2 3-29	3 4 5 2 5 4 0 7 1 0 2 0 0 2 1 2 0 0 0 0 0 0 0 0 0 0 0 0	2 0 3 0 0 0 1 0 0 0 0 0 0 0 0 0 0 0 0 0 0	
Crable Zavagnin Griffith Clasby Duerson Toran Marshall Krimm Bone Rudzinski Autry Belden Naylor Johnson Gramke Brown Gramke Brown Gramke Bock Larkin Shields M. Golic Moriarty Kramer M. Carter Masini	*TMT 167 94 63 56 55 54 444 38 36 35 30 27 26 6 22 21 15 12 11 10 6 6 5 5 5 5 5 5 5 5 5 5 5 5 5	16-54 6-21 6-23 4-14 3-8 2-9 9-39 0-0 0-0 2-13 3-30 6-36 0-0 2-13 0-0 0-0 2-13 0-0 0-0 1-15 0-0 0-0 1-2 3-29 0-0	3 4 5 2 5 4 0 7 1 0 2 0 0 2 1 2 0 0 0 0 0 0 0 0 0 0 0 0 0	2 0 3 0 0 0 1 0 0 0 0 0 0 0 0 0 0 0 0 0 0	
Crable Zavagnin Criffith Clasby Duerson Toran Marshall Krimm Bone Rudzinski Autry Belden Naylor Johnson Gramke Brown Gann Bock Larkin Shields M. Golic Moriarty Kramer M. Carter Masini Cichy Schiro	*TMT 167 94 63 55 54 44 48 36 35 30 27 26 22 21 15 12 11 10 6 5 5 5 4 3 3 5 5 5 5 4 3 5 5 5 5 5 5 5 5 5 5 5 5 5	16-54 6-21 6-23 4-14 3-8 2-9 9-39 0-0 0-0 2-13 3-30 6-36 0-0 0-0 2-13 0-0 0-0 2-13 0-0 0-0 1-15 0-0 0-0 1-2 3-29	3 4 5 2 5 4 0 7 1 0 2 0 0 2 1 2 0 0 0 0 0 0 0 0 0 0 0 0	2 0 3 0 0 0 1 0 0 0 0 0 0 0 0 0 0 0 0 0 0	
Crable Zavagnin Griffith Clasby Duerson Toran Marshall Krimm Bone Rudzinski Autry Belden Naylor Johnson Gramke Brown Gann Bock Larkin Shields M. Golic Moriarty Kramer M. Carter Masini Cichy Schiro Liebenstein	*TMT 167 94 63 56 55 54 44 48 36 35 30 27 26 22 21 15 12 11 10 6 5 5 5 4 33 30 27 5 5 5 4 33 30 27 5 5 5 5 5 5 5 5 5 5 5 5 5	16-54 6-21 6-23 4-14 3-8 2-9 9-39 0-0 0-0 2-13 3-30 6-36 0-0 0-0 2-13 0-0 0-0 2-13 0-0 0-0 1-15 0-0 0-0 1-2 3-29 0-0 0-0 0-0 0-0 0-0 0-0 0-0 0-0 0-0 0-	3 4 5 2 5 4 0 7 1 0 2 0 0 2 1 2 0 0 0 0 0 0 0 0 0 0 0 1 1 0	2 0 3 0 0 0 1 0 0 0 0 0 0 0 0 0 0 0 0 0 0	0 0 0 0 0 0 0 0 0 0 0 0 0 0 0 0 0 0 0
Crable Zavagnin Griffith Clasby Duerson Toran Marshall Krimm Bone Rudzinski Autry Belden Naylor Johnson Gramke Brown Gramke Brown Gann Bock Shields Moriarty Kramer M. Carter Masini Cichy Schiro Liebenstein Adell	*TMT 167 94 63 56 55 54 444 38 36 35 30 27 26 6 37 22 21 15 12 11 10 6 5 5 5 4 33 22 21 15 5 5 5 5 5 5 5 5 5 5 5 5 5	16-54 6-21 6-23 4-14 3-8 2-9 9-39 0-0 0-0 2-13 3-30 6-36 0-0 0-0 2-13 0-0 0-0 2-13 0-0 0-0 1-15 0-0 0-0 1-2 3-29 0-0 0-0 0-0 0-0 0-0 0-0 0-0 0-0 0-0 0-	3 4 5 2 5 4 0 7 1 0 2 0 0 2 1 2 0 0 0 0 0 0 0 0 0 0 0 1 1	2 0 3 0 0 0 1 0 0 0 0 0 0 0 0 0 0 0 0 0 0	
Crable Zavagnin Criffith Clasby Duerson Toran Marshall Krimm Bone Rudzinski Autry Belden Naylor Johnson Gramke Belden Naylor Johnson Gramke Belden Naylor Johnson Gramke Belden Naylor Johnson Gramke Brown Gann Bock Larkin Shields M. Golic Moriarty Kramer M. Carter M. Schiro Schiro Liebenstein Adell Kiernan Spielmaker	*TMT 167 94 63 55 54 444 48 36 35 30 27 26 22 21 15 5 5 5 4 3 3 27 26 22 21 15 5 5 5 4 3 27 26 22 21 10 6 5 5 5 5 5 5 5 5 5 5 5 5 5	16-54 6-21 6-23 4-14 3-8 2-9 9-39 0-0 0-0 2-13 3-30 6-36 0-0 0-0 2-13 0-0 0-0 0-0 1-15 0-0 0-0 0-0 1-2 3-29 0-0 0-0 0-0 0-0 0-0 0-0 0-0 0-0 0-0 0-	3 4 5 2 5 4 0 7 1 0 2 0 0 2 1 2 0 0 0 0 0 0 0 0 0 0 0 0 1 1 0 0 0 0	2 0 3 0 0 1 0 0 1 0 0 0 0 0 0 0 0 0 0 0 0	
Crable Zavagnin Criffith Clasby Duerson Toran Marshall Krimm Bone Rudzinski Autry Belden Naylor Johnson Gramke Belden Naylor Johnson Gramke Belden Maylor Johnson Gramke Belden Maylor Johnson Gramke Belden Maylor Johnson Gramke Belden Maylor Johnson Gramke Bock Larkin Shields M. Carter Masini. Cichy Schiro Liebenstein Adell Kiernan Spielmaker Murphy	*TMT 167 94 63 56 55 54 44 48 36 35 55 54 43 30 27 26 22 21 15 12 11 10 6 5 5 5 4 3 2 2 2 1 1 2 2 2 1 1 2 2 2 1 1 1 2 2 2 1 1 2 2 2 1 1 1 2 2 2 1 1 2 2 2 1 1 2 2 2 1 1 2 2 2 1 1 2 2 2 1 1 2 2 2 2 1 1 2 2 2 2 1 1 2 2 2 2 1 1 2 2 2 2 1 1 2 2 2 2 1 1 1 2 2 2 2 1 1 2 2 2 2 1 1 2 2 2 1 1 2 2 2 1 1 2 2 2 1 1 2 2 2 1 2 2 2 1 1 2 2 2 1 1 2 2 2 1 2 2 1 2 2 2 1 2 2 2 1 2 2 2 1 2 2 2 1 2 2 2 1 2 2 2 1 2 2 2 2 1 2 2 2 2 1 2 2 2 2 1 2 2 2 2 1 2 2 2 2 1 2 2 2 2 2 1 2 2 2 2 2 1 2 2 2 2 2 1 1 1 2 2 2 2 2 1 2 2 2 2 1 2 2 2 2 2 2 2 2 2 2 2 1 2 2 2 2 2 2 2 2 2 2 2 2 2	16-54 6-21 6-23 4-14 3-8 2-9 9-39 0-0 0-0 2-13 3-30 6-36 0-0 2-13 3-30 6-36 0-0 2-13 0-0 0-0 2-13 0-0 0-0 1-15 0-0 0-0 1-2 3-29 0-0 0-0 0-0 1-2 3-29 0-0 0-0 0-0 0-0 0-0 1-2 3-0 0-0 0-0 0-0 0-0 0-0 0-0 0-0 0-0 0-0	3 4 5 2 5 4 0 7 1 0 2 0 0 2 1 2 0 0 0 0 0 0 0 0 0 0 0 0 0 0 0 0 0 0 0	2 0 3 0 0 0 1 0 0 0 0 0 0 0 0 0 0 0 0 0 0	
Crable Zavagnin Criffith Clasby Duerson Toran Marshall Krimm Bone Rudzinski Autry Belden Naylor Johnson Gramke Belden Naylor Johnson Gramke Belden Naylor Johnson Gramke Belden Naylor Johnson Gramke Brown Gann Bock Larkin Shields M. Golic Moriarty Kramer M. Carter M. Schiro Schiro Liebenstein Adell Kiernan Spielmaker	*TMT 167 94 63 55 54 444 48 36 35 30 27 26 22 21 15 5 5 5 4 3 3 27 26 22 21 15 5 5 5 4 3 27 26 22 21 10 6 5 5 5 5 5 5 5 5 5 5 5 5 5	16-54 6-21 6-23 4-14 3-8 2-9 9-39 0-0 0-0 2-13 3-30 6-36 0-0 0-0 2-13 0-0 0-0 0-0 1-15 0-0 0-0 0-0 1-2 3-29 0-0 0-0 0-0 0-0 0-0 0-0 0-0 0-0 0-0 0-	3 4 5 2 5 4 0 7 1 0 2 0 0 2 1 2 0 0 0 0 0 0 0 0 0 0 0 0 1 1 0 0 0 0	2 0 3 0 0 1 0 0 1 0 0 0 0 0 0 0 0 0 0 0 0	
Crable Zavagnin Griffith Clasby Duerson Toran Marshall Krimm Bone Rudzinski Autry Bone Rudzinski Autry Bote Shields M. Golic Moriarty Kramer M. Carter Masini Cichy Schiro Liebenstein Adell Spielmaker Murphy Rice Flood	*TMT 167 94 63 55 54 444 48 36 55 54 444 48 36 35 27 26 22 21 15 5 5 5 4 3 27 26 22 21 11 10 6 5 5 5 5 4 3 27 26 22 21 11 10 6 5 5 5 5 5 4 3 27 27 26 22 21 11 10 6 5 5 5 5 5 5 5 5 5 5 5 5 5	16-54 6-21 6-23 4-14 3-8 2-9 9-39 0-0 0-0 2-13 3-30 6-36 0-0 0-0 2-13 0-0 0-0 0-0 1-15 0-0 0-0 0-0 1-2 3-29 0-0 0-0 0-0 0-0 0-0 0-0 0-0 0-0 0-0 0-	3 4 5 2 5 4 0 7 1 0 2 0 0 2 1 2 0 0 0 0 0 0 0 0 0 0 0 0 0 0 0 0 0 0 0	2 0 3 0 0 1 0 0 1 0 0 0 0 0 0 0 0 0 0 0 0	
Crable Zavagnin Griffith Clasby Duerson Toran Marshall Krimm Bone Rudzinski Autry Bone Rudzinski Autry Bote Naylor Johnson Gramke Brown Gramke Brown Gann Bock Lisbenstein Adell Kiernan Spielmaker Murphy Rice Flood Mosley Pozderac	*TMT 167 94 63 55 54 444 44 48 36 35 30 27 26 22 21 15 5 5 4 3 27 26 22 21 11 10 6 6 5 5 5 5 4 3 27 26 22 21 11 10 6 5 5 5 5 5 4 3 27 27 26 22 21 11 10 6 5 5 5 5 5 5 5 5 5 5 5 5 5	16-54 6-21 6-23 4-14 3-8 2-9 9-39 0-0 0-0 2-13 3-30 6-36 0-0 0-0 2-13 0-0 0-0 0-0 2-13 0-0 0-0 0-0 0-0 1-15 0-0 0-0 0-0 0-0 0-0 0-0 0-0 0-0 0-0 0-	3 4 5 2 5 4 0 7 1 0 2 0 0 2 1 2 0 0 0 2 1 2 0 0 0 0 0 0	2 0 3 0 0 0 1 0 0 0 0 0 0 0 0 0 0 0 0 0 0	
Crable Zavagnin Griffith Clasby Duerson Toran Marshall Krimm Bone Rudzinski Autry Belden Naylor Johnson Gramke Belden Naylor Johnson Gramke Belden Naylor Johnson Gramke Brown Gann Bock Larkin Shields M. Golic Moriarty Kramer M. Carter M. Carter Masini Cichy Schiro Liebenstein Adell Kiernan Spielmaker Murphy Rice Flood Mosley Pozderac	*TMT 167 94 63 55 54 444 48 36 55 54 444 48 36 37 26 22 21 15 5 5 4 3 27 26 22 21 11 10 6 6 5 5 5 5 4 38 30 27 26 22 21 12 11 10 6 6 5 5 5 5 4 38 30 27 26 22 21 12 12 11 10 6 6 5 5 5 5 5 5 5 5 5 5 5 5 5	16-54 6-21 6-23 4-14 3-8 2-9 9-39 0-0 0-0 2-13 3-30 6-36 0-0 0-0 2-13 0-0 0-0 0-0 2-13 0-0 0-0 0-0 0-0 1-15 0-0 0-0 0-0 0-0 0-0 0-0 0-0 0-0 0-0 0-	3 4 5 2 5 4 0 7 1 0 2 0 0 2 1 2 0 0 0 2 1 2 0 0 0 0 0 0		
Crable Zavagnin Griffith Clasby Duerson Toran Marshall Krimm Bone Rudzinski Autry Bone Rudzinski Autry Bote Naylor Johnson Gramke Brown Gramke Brown Gann Bock Lisbenstein Adell Kiernan Spielmaker Murphy Rice Flood Mosley Pozderac	*TMT 167 94 63 55 54 444 48 36 55 54 444 48 36 35 30 27 26 22 21 15 5 5 4 33 27 26 22 21 11 10 6 6 5 5 5 5 4 38 30 27 26 22 21 11 10 6 6 5 5 5 5 4 38 30 27 26 22 21 11 10 6 6 5 5 5 5 5 5 5 5 5 5 5 5 5	16-54 6-21 6-23 4-14 3-8 2-9 9-39 0-0 0-0 2-13 3-30 6-36 0-0 0-0 2-13 0-0 0-0 0-0 2-13 0-0 0-0 0-0 1-15 0-0 0-0 0-0 0-0 1-2 3-29 0-0 0-0 0-0 0-0 0-0 0-0 0-0 0-0 0-0 0-	3 4 5 2 5 4 0 7 1 0 2 0 0 2 1 2 0 0 0 2 1 2 0 0 0 0 0 0	2 0 3 0 0 0 1 0 0 0 0 0 0 0 0 0 0 0 0 0 0	

48



PABST BREWING COMPANY

